# Council meeting agenda



Thur	sday, Jur	ne 21, 2018	2:00 F	PM Metro Region	al Center, Council chamber
			REVISED	6/18	
1.	Call to	Order and Roll C	all		
2.	Public	Communication			
3.	Conse	nt Agenda			
	3.1		18-4899, For the Purpos rimary Election Abstract <u>Resolution No. 18-489</u> <u>Exhibit A to Resolution</u> <u>Exhibit B to Resolution</u>	of Votes for 9 No. 18-4899	<u>RES 18-4899</u>
	3.2	Consideration of 2018	of the Council Meeting N	linutes for June 14,	18-5042
4.	Resolu	itions			
	4.1	FY 2017-18 Buc 2017-18 Throu	18-4889, For the Purpos get and Appropriations gh FY 2021-22 Capital Im Change in Operations Lisa Houghton, Metro <u>Resolution No. 18-488</u> <u>Attachments 1 and 2 t</u> <u>Exhibit A to Resolution</u> <u>Staff Report</u>	Schedule and FY provement Plan <u>9</u> o Resolution No. 18-4889	<u>RES 18-4889</u>

Counci	l meeti	ng	Agenda	June 21, 2018
	4.2	Capital Improve	18-4878, For the Purpose of Adopting the ement Plan for Fiscal Years 2018-19 23 and Readopting Metro's Financial	<u>RES 18-4878</u>
		Presenter(s):	Tim Collier, Metro	
		Attachments:	<u>Resolution No. 18-4878</u> <u>Exhibit A to Resolution No. 18-4878</u> <u>Exhibit B to Resolution No. 18-4878</u> <u>Staff Report</u>	
	4.3	Annual Budget	18-4874, For the Purpose of Adopting the for Fiscal Year 2018-19, Making and Levying Ad Valorem Taxes	<u>RES 18-4874</u>
		Presenter(s):	Tim Collier, Metro Lisa Houghton, Metro	
		Attachments:	<u>Resolution 18-4874A</u> <u>Exhibits A-C to Resolution No. 18-4874A</u> <u>Staff Report</u>	
	4.3.1	Public Hearing	for Resolution No. 18-4874	
5.	Ordina	nces (First Readi	ng)	
	5.1	that Affordable	18-1423, For the Purpose of Determining Housing is a Matter of Metropolitan Indertaking an Affordable Housing Function Alison Kean, Metro Attorney Ordinance No. 18-1423 Staff Report	<u>ORD 18-1423</u>

5.1.1 Public Hearing on Ordinance No. 18-1423

# 6. Ordinances (Second Reading)

Council meeti	ng	Agenda	June 21, 2018
6.1	the Metro Distr	18-1422, For the Purpose of Annexing to rict Boundary Approximately 45.68 Acres SW Brookman Road in Sherwood	<u>ORD 18-1422</u>
	Presenter(s):	Tim O'Brien, Metro	
	Attachments:	<u>Ordinance No. 18-1422</u> <u>Exhibit A to Ordinance No. 18-1422</u> <u>Staff Report</u> <u>Attachment 1 to Staff Report</u>	
6. Chief O	perating Officer	Communication	

- 7. Councilor Communication
- 8. Adjourn

# Metro respects civil rights

Metro fully complies with Title VI of the Civil Rights Act of 1964 and related statutes that ban discrimination. If any person believes they have been discriminated against regarding the receipt of benefits or services because of race, color, national origin, sex, age or disability, they have the right to file a complaint with Metro. For information on Metro's civil rights program, or to obtain a discrimination complaint form, visit <u>www.oregonmetro.gov/civilrights</u> or call 503-797-1536.Metro provides services or accommodations upon request to persons with disabilities and people who need an interpreter at public meetings. If you need a sign language interpreter, communication aid or language assistance, call 503-797-1700 or TDD/TTY 503-797-1804 (8 a.m. to 5 p.m. weekdays) 5 business days before the meeting. All Metro meetings are wheelchair accessible. For up-to-date public transportation information, visit TriMet's website at <u>www.trimet.org</u>.

## Thông báo về sự Metro không kỳ thị của

Metro tôn trọng dân quyền. Muốn biết thêm thông tin về chương trình dân quyền của Metro, hoặc muốn lấy đơn khiếu nại về sự kỳ thị, xin xem trong www.oregonmetro.gov/civilrights. Nếu quý vị cần thông dịch viên ra dấu bằng tay, trợ giúp về tiếp xúc hay ngôn ngữ, xin gọi số 503-797-1700 (từ 8 giờ sáng đến 5 giờ chiều vào những ngày thường) trước buổi họp 5 ngày làm việc.

### Повідомлення Metro про заборону дискримінації

Metro з повагою ставиться до громадянських прав. Для отримання інформації про програму Metro із захисту громадянських прав або форми скарги про дискримінацію відвідайте сайт www.oregonmetro.gov/civilrights. або Якщо вам потрібен перекладач на зборах, для задоволення вашого запиту зателефонуйте за номером 503-797-1700 з 8.00 до 17.00 у робочі дні за п'ять робочих днів до зборів.

### Metro 的不歧視公告

尊重民權。欲瞭解Metro民權計畫的詳情,或獲取歧視投訴表,請瀏覽網站 www.oregonmetro.gov/civilrights。如果您需要口譯方可參加公共會議,請在會 議召開前5個營業日撥打503-797-

1700(工作日上午8點至下午5點),以便我們滿足您的要求。

#### Ogeysiiska takooris la'aanta ee Metro

Metro waxay ixtiraamtaa xuquuqda madaniga. Si aad u heshid macluumaad ku saabsan barnaamijka xuquuqda madaniga ee Metro, ama aad u heshid warqadda ka cabashada takoorista, booqo www.oregonmetro.gov/civilrights. Haddii aad u baahan tahay turjubaan si aad uga qaybqaadatid kullan dadweyne, wac 503-797-1700 (8 gallinka hore illaa 5 gallinka dambe maalmaha shaqada) shan maalmo shaqo ka hor kullanka si loo tixgaliyo codsashadaada.

#### Metro의 차별 금지 관련 통지서

Metro의 시민권 프로그램에 대한 정보 또는 차별 항의서 양식을 얻으려면, 또는 차별에 대한 불만을 신고 할 수www.oregonmetro.gov/civilrights. 당신의 언어 지원이 필요한 경우, 회의에 앞서 5 영업일 (오후 5시 주중에 오전 8시) 503-797-1700를 호출합니다.

### Metroの差別禁止通知

Metroでは公民権を尊重しています。Metroの公民権プログラムに関する情報 について、または差別苦情フォームを入手するには、www.oregonmetro.gov/ civilrights。までお電話ください公開会議で言語通訳を必要とされる方は、 Metroがご要請に対応できるよう、公開会議の5営業日前までに503-797-1700(平日午前8時~午後5時)までお電話ください。

## សេចក្តីជូនដំណីងអំពីការមិនរើសអើងរបស់ Metro

ការកោរពសិទ្ធិពលរដ្ឋរបស់ ។ សំរាប់ព័ត៌មានអំពីកម្មវិធីសិទ្ធិពលរដ្ឋរបស់ Metro ឬដើម្បីទទួលពាក្យបណ្តឹងរើសអើងសូមចូលទស្សនាគេហទំព័រ www.oregonmetro.gov/civilrights។ បើលោកអ្នកគ្រូវការអ្នកបកប្រែកាសនៅពេលអង្គ ប្រជុំសាធារណៈ សូមទូរស័ព្ទមកលេខ 503-797-1700 (ម៉ោង 8 ព្រឹកដល់ម៉ោង 5 ល្ងាច ថ្ងៃធ្វើការ) ប្រពំរឺរថ្ងៃ ថ្ងៃធ្វើការ) ប្រពំរឺរថ្ងៃ ថ្ងៃធ្វើការ) ប្រពំរឺរថ្ងៃ إشعار بعدم التمييز من Metro

تحترم Metro الحقوق المدنية. للمزيد من المعلومات حول برنامج Metro للحقوق المدنية أو لإيداع شكرى ضد التمييز، يُرجى زيارة الموقع الإلكتروني <u>www.oregonmetro.gov/civilrights.</u> إن كنت بحاجة إلى مساعدة في اللغة، يجب عليك الاتصال مقدماً برقم الهاتف 1700-503 (من الساعة 8 صباحاً حتى الساعة 5 مساءاً، أيام الأثنين إلى الجمعة) قبل خمسة (5) أيام عمل من موعد الاجتماع.

#### Paunawa ng Metro sa kawalan ng diskriminasyon

Iginagalang ng Metro ang mga karapatang sibil. Para sa impormasyon tungkol sa programa ng Metro sa mga karapatang sibil, o upang makakuha ng porma ng reklamo sa diskriminasyon, bisitahin ang www.oregonmetro.gov/civilrights. Kung kailangan ninyo ng interpreter ng wika sa isang pampublikong pulong, tumawag sa 503-797-1700 (8 a.m. hanggang 5 p.m. Lunes hanggang Biyernes) lima araw ng trabaho bago ang pulong upang mapagbigyan ang inyong kahilingan.

#### Notificación de no discriminación de Metro

Metro respeta los derechos civiles. Para obtener información sobre el programa de derechos civiles de Metro o para obtener un formulario de reclamo por discriminación, ingrese a <u>www.oregonmetro.gov/civilrights</u>. Si necesita asistencia con el idioma, llame al 503-797-1700 (de 8:00 a. m. a 5:00 p. m. los días de semana) 5 días laborales antes de la asamblea.

#### Уведомление о недопущении дискриминации от Metro

Metro уважает гражданские права. Узнать о программе Metro по соблюдению гражданских прав и получить форму жалобы о дискриминации можно на вебсайте www.oregonmetro.gov/civilrights. Если вам нужен переводчик на общественном собрании, оставьте свой запрос, позвонив по номеру 503-797-1700 в рабочие дни с 8:00 до 17:00 и за пять рабочих дней до даты собрания.

#### Avizul Metro privind nediscriminarea

Metro respectă drepturile civile. Pentru informații cu privire la programul Metro pentru drepturi civile sau pentru a obține un formular de reclamație împotriva discriminării, vizitați www.oregonmetro.gov/civilrights. Dacă aveți nevoie de un interpret de limbă la o ședință publică, sunați la 503-797-1700 (între orele 8 și 5, în timpul zilelor lucrătoare) cu cinci zile lucrătoare înainte de ședință, pentru a putea să vă răspunde în mod favorabil la cerere.

#### Metro txoj kev ntxub ntxaug daim ntawv ceeb toom

Metro tributes cai. Rau cov lus qhia txog Metro txoj cai kev pab, los yog kom sau ib daim ntawv tsis txaus siab, mus saib <u>www.oregonmetro.gov/civilrights</u>. Yog hais tias koj xav tau lus kev pab, hu rau 503-797-1700 (8 teev sawv ntxov txog 5 teev tsaus ntuj weekdays) 5 hnub ua hauj lwm ua ntej ntawm lub rooj sib tham.

February 2017

## **Television schedule for Metro Council meetings**

Clackamas, Multnomah and Washington counties, and Vancouver, WA	Portland Channel 30 – Portland Community Media
Channel 30 – Community Access Network	Web site: www.pcmtv.org
Web site: www.tvctv.org	Ph: 503-288-1515
Ph: 503-629-8534	Call or visit web site for program times.
Call or visit web site for program times.	
Gresham	Washington County and West Linn
Channel 30 - MCTV	Channel 30– TVC TV
Web site: www.metroeast.org	Web site: <u>www.tvctv.org</u>
Ph: 503-491-7636	Ph: 503-629-8534
Call or visit web site for program times.	Call or visit web site for program times.
Oregon City and Gladstone	
Channel 28 – Willamette Falls Television	
Web site: http://www.wftvmedia.org/	
Ph: 503-650-0275	
Call or visit web site for program times.	

PLEASE NOTE: Show times are tentative and in some cases the entire meeting may not be shown due to length. Call or check your community access station web site to confirm program times. Agenda items may not be considered in the exact order. For questions about the agenda, call the Metro Council Office at 503-797-1540. Public hearings are held on all ordinances second read. Documents for the record must be submitted to the Regional Engagement and Legislative Coordinator to be included in the meeting record. Documents can be submitted by e-mail, fax or mail or in person to the Regional Engagement and Legislative Coordinator. For additional information about testifying before the Metro Council please go to the Metro web site www.oregonmetro.gov and click on public comment opportunities.

Agenda Item No. 3.1

**Resolution No. 18-4899,** For the Purpose of Accepting the May 15, 2018 Primary Election Abstract of Votes for Metro

Consent Agenda

Metro Council Meeting Thursday, June 21, 2018 Metro Regional Center, Council Chamber

## BEFORE THE METRO COUNCIL

)

)

FOR THE PURPOSE OF ACCEPTING THE MAY ) 15, 2018 PRIMARY ELECTION ABSTRACT OF VOTES FOR METRO

**RESOLUTION NO. 18-4899** 

Metro Attorney Alison Kean in concurrent with Council President Tom Hughes

WHEREAS, the State of Oregon held a primary election on May 15, 2018;

WHEREAS, pursuant to ORS 268, the following candidates for Metro appeared on the primary election in accordance with ORS Chapter 249:

- Metro Council President 1.
- 2. Metro Councilor, Sub District 1
- 3. Metro Councilor, Sub District 2
- Metro Councilor. Sub District 4 4.
- 5. Metro Auditor

WHEREAS, ORS 255.295 requires that the Multnomah County Director of Elections Division canvass the official abstract of votes cast for members of the Metro Council and for the Metro Auditor, deliver the official abstract of votes to Metro for acceptance and determination of qualification, and issue certificates of election to the winners;

WHEREAS, the Metro Charter, Chapter V, section 19 sets forth the qualification criteria for Metro Councilors and the Metro Auditor and provides that the Metro Council "is the judge of the election and qualification of its members;"

WHEREAS, the Metro Charter, Chapter VI, section 29(1) further provides that "if one candidate for a Metro office receives a majority of the votes cast at the primary election for all candidates for that office, that candidate is elected. If no candidate receives a majority of the votes cast at the primary election, the candidates receiving the two largest numbers of votes cast for the office are the only names to appear on the general election ballot that year as candidates for that office;"

WHEREAS, the abstract of votes and regional results of the primary election for the Metro area were received by the Metro Council on June 5, 2018, and are attached to this Resolution as Exhibit A;

WHEREAS, the Metro Council finds that each of the three candidates who received a majority of votes cast at the primary election for their respective subdistrict is qualified to serve as a Metro Councilor pursuant to the terms and conditions of the Metro Charter; and

WHEREAS, the Metro Council finds that the candidate who received a majority of votes cast at the primary election for Metro Auditor is qualified to serve as the Metro Auditor pursuant to the terms and conditions of the Metro Charter; now therefore

## BE IT RESOLVED:

1. That the Metro Council hereby accepts the results of the abstract of votes for the May 15, 2018 primary election, attached as Exhibit A to this Resolution;

2. That the voters of the Metro area have elected Lynn Peterson for the position of Metro Council President, for a four-year term commencing on the 1st Monday of January 2019 and ending on the 1st Monday of January 2023;

3. That the voters of the Metro Area, Sub District 1, have elected Shirley R. Craddick for the position of Metro Councilor, for a four-year term commencing on the 1st Monday of January 2019 and ending on the 1st Monday of January 2023;

4. That the voters of the Metro Area, Sub District 2, have nominated Joe Buck and Christine Lewis as candidates for the position of Metro Councilor at the General Election to be held November 6, 2018, for a four-year term commencing on the 1st Monday of January 2019 and ending on the 1st Monday of January 2023;

5. That the voters of the Metro Area, Sub District 4, have elected Juan Carlos Gonzalez for the position of Metro Councilor, for a four-year term commencing on the 1st Monday of January 2019 and ending on the 1st Monday of January 2023;

6. That the voters of the Metro Area have elected Brian Evans for the position of Metro Auditor Officer for a four-year term commencing on the 1st Monday of January 2019 and ending on the 1st Monday of January 2023; and

7. That the Metro Council authorizes Metro Council President Hughes to sign the County Elections Division statement attached to this Resolution as Exhibit B instructing the County elections officer to issue certificates of election to the above persons.

ADOPTED by the Metro Council this \_\_\_\_ day of June 2018.

Tom Hughes, Council President

Approved as to Form:

Alison R. Kean, Metro Attorney

Statement of Victor Coat by Contracts Consumption by Obside	D
Statement of Votes Cast by Contests, Geography by Choice	Page: 1 of 1
Washington County, May, 15 2018 Primary	2018-06-04
All Precincts, All Districts, All ScanStations, Metro Councilor, District 2, All Boxes	17:00:53
Official Results	

Total Ballots Cast: 37, Registered Voters: 348505, Overall Turnout: 0.01%

# Metro Councilor, District 2 (Vote for 1)

Precinct	Ballots Cast	Reg. Voters	Total Votes	Carol Pa	auli	Joe Bu	JCK	Betty Dom	inguez	Christine	Lewis	Write-	in	Over Votes	Under Votes
Precinct 348	12	36	7	0	0.00%	4	57.14%	3	42.86%	0	0.00%	0	0.00%	0	5
Precinct 394	25	187	16	1	6.25%	8	50.00%	3	18.75%	4	25.00%	0	0.00%	0	9
Total	37	187	23	1	4.35%	12	52.17%	6	26.09%	4	17.39%	0	0.00%	0	14



Page: 1 of 2 2018-06-04 17:01:33

## Statement of Votes Cast by Contests, Geography by Choice Washington County, May, 15 2018 Primary All Precincts, All Districts, All ScanStations, Metro Councilor, District 4, All Boxes Official Results

Total Ballots Cast: 47404, Registered Voters: 348505, Overall Turnout: 13.60%

# Metro Councilor, District 4 (Vote for 1)

Precinct	Ballots Cast	Reg. Voters	Total Votes	Juan Ca Gonzal		Dana Cars	stensen	Write-i	n	Over Votes	Under Votes
Precinct 303	161	724	119	62	52.10%	56	47.06%	1	0.84%	0	42
Precinct 306	218	712	154	67	43.51%	87	56.49%	0	0.00%	0	64
Precinct 307	564	2000	408	235	57.60%	172	42.16%	1	0.25%	0	156
Precinct 309	1069	3702	831	493	59.33%	330	39.71%	8	0.96%	3	235
Precinct 310	0	6	0	0	0.00%	0	0.00%	0	0.00%	0	(
Precinct 312	1	5	1	0	0.00%	1	100.00%	0	0.00%	0	C
Precinct 313	2	5	0	0	0.00%	0	0.00%	0	0.00%	0	2
Precinct 314	5	12	5	1	20.00%	4	80.00%	0	0.00%	0	C
Precinct 317	5	11	4	1	25.00%	0	0.00%	3	75.00%	0	1
Precinct 318	974	3285	700	350	50.00%	347	49.57%	3	0.43%	1	273
Precinct 319	1748	7960	1332	717	53.83%	603	45.27%	12	0.90%	3	413
Precinct 325	0	0	0	0	0.00%	0	0.00%	0	0.00%	0	(
Precinct 327	1074	4409	821	457	55.66%	351	42.75%	13	1.58%	1	252
Precinct 328	6	16	3	2	66.67%	1	33.33%	0	0.00%	0	3
Precinct 329	2456	8769	1910	1158	60.63%	735	38.48%	17	0.89%	0	546
Precinct 331	759	2805	515	294	57.09%	213	41.36%	8	1.55%	Ő	244
		3197	379	203	53.56%	171	45.12%	5	1.32%	1	109
Precinct 332	489			203	47.47%	318	51.88%	4	0.65%	ò	212
Precinct 333	825	4673	613			421	39.42%	10	0.03%	2	364
Precinct 335	1434	3811	1068	637	59.64%		43.50%	8	1.08%	2	226
Precinct 336	966	3256	738	409	55.42%	321	45.60%	11	1.14%	2	27
Precinct 337	1238	5005	965	514	53.26%	440		6	0.77%	0	362
Precinct 338	1138	5521	776	475	61.21%	295	38.02%		1.24%	1	42
Precinct 339	1627	6440	1205	665	55.19%	525	43.57%	15 25	1.24 %	2	606
Precinct 340	2263	7194	1655	958	57.89%	672				2	000
Precinct 341	24	92	20	7	35.00%	13		0	0.00%	0	
Precinct 342	16	37	14	8	57.14%	6	42.86%	0		0	394
Precinct 343	1601	5137	1207	695	57.58%	492		20	1.66%	1	30
Precinct 344	1385	5258	1082	576	53.23%	489		17	1.57%	0	30.
Precinct 346	81	197	70	38	54.29%	30		2	2.86%		
Precinct 352	182	1144	138	82	59.42%	56		0	0.00%	2	4
Precinct 353	819	2367	559	351	62.79%	203		5	0.89%	0	260
Precinct 355	1098	3667	788	434	55.08%	349		5	0.63%	2	30
Precinct 356	529	2221	367	172	46.87%	194		1	0.27%	1	16
Precinct 357	500	1792	350	185	52.86%	162		3	0.86%	0	15
Precinct 358	964	3116	662	380	57.40%	279		3	0.45%	0	30
Precinct 359	774	2946	570	365	64.04%	201		4	0.70%	3	20
Precinct 360	894	3710	643	350	54.43%	287		6	0.93%	1	25
Precinct 361	394	2208	303	168	55.45%	132		3	0.99%	0	9
Precinct 362	1623	3964	1119	690	61.66%	420		9	0.80%	3	50
Precinct 363	1435	3883	1005	609	60.60%	393		3	0.30%	0	43
Precinct 364	2009	4930	1292	754	58.36%	527		11	0.85%	3	71
Precinct 365	139	322	91	50	54.95%	40	43.96%	1	1.10%	0	4
Precinct 366	120	356	87	52	59.77%	35	40.23%	0	0.00%	0	3
Precinct 367	1663	4576	1060	627	59.15%	428	40.38%	5	0.47%	1	60
Precinct 368	1508	4404	968	539	55.68%	421	43.49%	8	0.83%	1	53



Statement of Votes Cast by Contests, Geography by ChoicePage: 2 of 2Washington County, May, 15 2018 Primary2018-06-04All Precincts, All Districts, All ScanStations, Metro Councilor, District 4, All Boxes17:01:33Official Results0fficial Results

Total Ballots Cast: 47404, Registered Voters: 348505, Overall Turnout: 13.60%

# Metro Councilor, District 4 (Vote for 1)

Precinct	Ballots Cast	Reg. Voters	Total Votes	Juan Ca Gonza		Dana Cars	tensen	Write-i	n	Over Votes	Under Votes
Precinct 369	702	2076	463	262	56.59%	197	42.55%	4	0.86%	0	239
Precinct 370	792	2419	596	345	57.89%	247	41.44%	4	0.67%	0	196
Precinct 371	1099	2515	701	429	61.20%	267	38.09%	5	0.71%	1	397
Precinct 372	910	1899	573	381	66.49%	186	32.46%	6	1.05%	1	336
Precinct 374	5	14	3	0	0.00%	3	100.00%	0	0.00%	0	2
Precinct 376	756	2134	518	307	59.27%	210	40.54%	1	0.19%	0	238
Precinct 377	1080	2520	681	386	56.68%	290	42.58%	5	0.73%	1	398
Precinct 378	570	1956	417	276	66.19%	138	33.09%	3	0.72%	0	153
Precinct 382	566	2841	412	212	51.46%	199	48.30%	1	0.24%	0	154
Precinct 383	73	144	57	32	56.14%	25	43.86%	0	0.00%	0	16
Precinct 386	1495	3046	955	610	63.87%	337	35.29%	8	0.84%	3	537
Precinct 387	340	1297	235	142	60.43%	90	38.30%	3	1.28%	0	105
Precinct 390	998	2448	638	372	58.31%	260	40.75%	6	0.94%	0	360
Precinct 392	6	11	2	2	100.00%	0	0.00%	0	0.00%	0	4
Precinct 403	559	1527	367	234	63.76%	132	35.97%	1	0.27%	0	192
Precinct 406	109	533	78	47	60.26%	31	39.74%	0	0.00%	0	31
Precinct 408	23	107	17	10	58.82%	7	41.18%	0	0.00%	0	6
Precinct 422	8	10	6	6	100.00%	0	0.00%	0	0.00%	0	2
Precinct 439	210	832	135	85	62.96%	50	37.04%	0	0.00%	0	75
Precinct 440	323	1670	254	153	60.24%	99	38.98%	2	0.79%	1	68
Total	47404	1670	33705	19412	57.59%	13988	41.50%	305	0.90%	43	13656



Page: 1 of 3 2018-06-04 16:59:46

## Statement of Votes Cast by Contests, Geography by Choice Washington County, May, 15 2018 Primary All Precincts, All Districts, All ScanStations, Metro Auditor, All Boxes

Official Results

Total Ballots Cast: 100611, Registered Voters: 348505, Overall Turnout: 28.87%

# Metro Auditor (Vote for 1)

Precinct	Ballots Cast	Reg. Voters	Total Votes	Brian E	vans	Write-	in	Over Votes	Under Votes
Precinct 302	722	2583	364	362	99.45%	2	0.55%	0	358
Precinct 303	206	832	111	109	98.20%	2	1.80%	0	95
Precinct 304	820	3464	438	434	99.09%	4	0.91%	0	382
Precinct 306	218	712	121	121	100.00%	0	0.00%	0	97
Precinct 307	564	2000	319	318	99.69%	1	0.31%	0	245
Precinct 309	1069	3702	615	607	98.70%	8	1.30%	1	453
Precinct 310	0	6	0	0	0.00%	0	0.00%	0	0
Precinct 312	1	5	1	1	100.00%	0	0.00%	0	0
Precinct 313	2	5	0	0	0.00%	0	0.00%	0	2
Precinct 314	5	12	4	4	100.00%	0	0.00%	0	1
Precinct 317	5	11	3	2	66.67%	1	33.33%	0	2
Precinct 318	974	3285	536	532	99.25%	4	0.75%	1	437
Precinct 319	1748	7960	1052	1037	98.57%	15	1.43%	4	692
Precinct 320	859	3219	462	456	98.70%	6	1.30%	0	397
Precinct 322	15	76	3	3	100.00%	0	0.00%	0	12
Precinct 323	13	29	8	8	100.00%	0	0.00%	0	5
Precinct 325	0	0	0	0	0.00%	0	0.00%	0	0
Precinct 327	1076	4411	639	625	97.81%	14	2.19%	0	437
Precinct 328	6	16	1	1	100.00%	0	0.00%	0	5
Precinct 329	2456	8769	1462	1446	98.91%	16	1.09%	0	994
Precinct 331	759	2805	407	405	99.51%	2	0.49%	0	352
Precinct 332	489	3197	329	325	98.78%	4	1.22%	0	160
Precinct 333	825	4673	492	485	98.58%	7	1.42%	0	333
Precinct 335	1434	3811	802	789	98.38%	13	1.62%	0	632
Precinct 336	966	3256	561	556	99.11%	5	0.89%	0	405
Precinct 337	1238	5005	734	720	98.09%	14	1.91%	1	503
Precinct 338	1138	5521	574	570	99.30%	4	0.70%	0	564
Precinct 339	1627	6440	892	879	98.54%	13	1.46%	0	735
Precinct 340	2263	7194	1233	1211	98.22%	22	1.78%	1	1029
Precinct 341	24	92	12	12	100.00%	0	0.00%	0	12
Precinct 342	16	37	11	11	100.00%	0	0.00%	0	5
Precinct 343	1601	5137	934	923	98.82%	11	1.18%	0	667
Precinct 344	1385	5258	765	756	98.82%	9	1.18%	0	620
Precinct 346	81	197	48	44	91.67%	4	8.33%	0	33
Precinct 348	12	36	4	4	100.00%	0	0.00%	0	8
Precinct 349	743	3238	430	422	98.14%	8	1.86%	1	312
Precinct 350	1123	3756	647	637	98.45%	10	1.55%	0	476
Precinct 351	724	3335	410	402	98.05%	8	1.95%	1	313
Precinct 352	182	1144	125	124	99.20%	1	0.80%	0	57
Precinct 353	819	2367	437	431	98.63%	6	1.37%	0	382
Precinct 354	1707	4313	923	909	98.48%	14	1.52%	1	783
Precinct 355	1098	3667	615	609	99.02%	6	0.98%	0	483
Precinct 356	529	2221	278	277	99.64%	1	0.36%	1	250
Precinct 357	500	1792	260	256	98.46%	4	1.54%	0	240
Precinct 358	964	3116	518	517	99.81%	1	0.19%	0	446



Statement of Votes Cast by Contests, Geography by Choice Washington County, May, 15 2018 Primary All Precincts, All Districts, All ScanStations, Metro Auditor, All Boxes Official Results Total Ballots Cast: 100611, Registered Voters: 348505, Overall Turnout: 28.87% Page: 2 of 3 2018-06-04 16:59:46

## Metro Auditor (Vote for 1)

							(		
Precinct	Ballots Cast	Reg. Voters	Total Votes	Brian E	vans	Write-ir	1	Over Votes	Under Votes
Precinct 359	774	2946	462	457	98.92%	5	1.08%	0	312
Precinct 360	894	3710	517	508	98.26%	9	1.74%	0	377
Precinct 361	394	2208	253	249	98.42%	4	1.58%	0	141
Precinct 362	1623	3964	856	849	99.18%	7	0.82%	1	766
Precinct 363	1435	3883	726	720	99.17%	6	0.83%	0	709
Precinct 364	2009	4930	938	931	99.25%	7	0.75%	1	1070
Precinct 365	1447	3130	701	690	98.43%	11	1.57%	1	745
Precinct 366	701	2345	368	364	98.91%	4	1.09%	0	333
Precinct 367	1663	4576	825	817	99.03%	8	0.97%	0	838
Precinct 368	1508	4404	749	746	99.60%	3	0.40%	0	759
Precinct 369	702	2076	361	359	99.45%	2	0.55%	0	341
Precinct 370	792	2419	472	470	99.58%	2	0.42%	0	320
Precinct 371	1099	2515	563	559	99.29%	4	0.71%	0	536
Precinct 372	910	1899	456	450	98,68%	6	1.32%	Ó	454
Precinct 374	5	14	0	0	0.00%	Ō	0.00%	0	5
Precinct 375	103	294	61	61	100.00%	õ	0.00%	0	42
Precinct 376	756	2134	373	369	98.93%	4	1.07%	0	383
Precinct 377	1080	2520	528	525	99.43%	3	0.57%	1	551
Precinct 378	570	1956	326	324	99.39%	2	0.61%	0	244
Precinct 379	2232	7820	1223	1214	99.26%	9	0.74%	1	1008
Precinct 380	2736	7261	1441	1428	99.10%	13	0.90%	0	1295
Precinct 381	37	108	9	9		0	0.00%	Ó	28
Precinct 382	566	2841	352	349	99.15%	3	0.85%	Ō	214
Precinct 383	483	1107	256	253	98.83%	3	1.17%	· 0	227
Precinct 384	1467	3396	767	753	98.17%	14	1.83%	0	700
Precinct 385	1026	2629	526	522	99.24%	4	0.76%	1	499
Precinct 386	1495	3046	704	695	98.72%	9	1.28%	Ó	791
Precinct 387	340	1297	209	206	98.56%	3	1.44%	0	131
Precinct 388	332	1064	176	173	98.30%	3	1.70%	0	156
Precinct 389	2263	6496	1221	1209	99.02%	12	0.98%	Ō	1042
Precinct 390	998	2448	535	530	99.07%	.~	0.93%	õ	463
Precinct 390	89	437	44	43		1	2.27%	õ	45
Precinct 392	71	258	40	40		, 0	0.00%	õ	31
Precinct 392 Precinct 393	286	677	148	148		ŏ	0.00%	õ	138
	52	318	27	27		ŏ	0.00%	õ	25
Precinct 394	2108	7331	1100	1085	98.64%	15	1.36%	1	1007
Precinct 395	∠108 330	1139	192	188		4	2.08%	1	137
Precinct 396	330 852	2748	428	424		4	0.93%	0	424
Precinct 397	852 684	1778	428 321	424		4	2.49%	0	363
Precinct 398	755	2622	376	373		3	0.80%	0	379
Precinct 399	755 1227	2622 4169	613	606	99.20% 98.86%	7	1.14%	1	613
Precinct 400	869	4169	436	430		6	1.34%	0	433
Precinct 401	2935	8287	430 1472	1453		19	1.29%	0	1463
Precinct 402				265		2	0.75%	0	292
Precinct 403	559	1527	267			2 11	0.93%	0	1031
Precinct 404	2213	6683	1182	1171	99.07%	11	0.9370	U	1031

5 of 30 Exhibit A to Resolution 18-4899

Page: 3 of 3 2018-06-04 16:59:46

## Statement of Votes Cast by Contests, Geography by Choice Washington County, May, 15 2018 Primary All Precincts, All Districts, All ScanStations, Metro Auditor, All Boxes Official Results

Total Ballots Cast: 100611, Registered Voters: 348505, Overall Turnout: 28.87%

# Metro Auditor (Vote for 1)

Precinct	Ballots Cast	Reg. Voters	Total Votes	Brian E	vans	Write-i	n	Over	Under
Precinct 405	3558	8609	1886	1865	98.89%	21	1.11%	Votes 0	Votes 1672
Precinct 405	109	533	58	57	98.28%	21	1.72%	0	51
Precinct 400	888	1897	445	440	98.88%	5	1.12%	0	443
Precinct 407	23	1097	445		90.00%	5	0.00%	0	443
Precinct 408	1757	5360	885	875	98.87%	10	1.13%	0	872
Precinct 409 Precinct 410	917	3161	466	463	98.87%	3		0	
Precinct 411	130	587	400	403	99.36% 93.94%	3	0.64% 6.06%	0	451 64
Precinct 412	724	2051	343	332	93.94% 96.79%			0	381
Precinct 412	531	1627				11	3.21%		
Precinct 413 Precinct 414	201	677	309 87	308	99.68%	1	0.32%	0	222
	201	78			100.00%	0	0.00%	0	114
Precinct 415			11	11	100.00%	0	0.00%	0	6
Precinct 416	12	24	3		100.00%	0	0.00%	0	9
Precinct 417	415	1577	223	221	99.10%	2	0.90%	1	191
Precinct 418	882	2269	448	442	98.66%	6	1.34%	0	434
Precinct 419	962	1869	562	556	98.93%	6	1.07%	0	400
Precinct 420	1308	3923	662	657	99.24%	5	0.76%	0	646
Precinct 421	109	321	55		100.00%	0	0.00%	0	54
Precinct 422	8	10	1	1	100.00%	0	0.00%	0	7
Precinct 423	1001	4006	578	574	99.31%	4	0.69%	0	423
Precinct 424	1315	4930	737	729	98.91%	8	1.09%	0	578
Precinct 425	116	403	53	51	96.23%	2	3.77%	0	63
Precinct 426	16	45	9	9	100.00%	0	0.00%	0	7
Precinct 427	3	34	1	1	100.00%	0	0.00%	0	2
Precinct 428	513	1999	284	280	98.59%	4	1.41%	0	229
Precinct 429	987	3426	517	511	98.84%	6	1.16%	0	470
Precinct 432	63	376	46			0	0.00%	0	17
Precinct 433	821	2464	419	413	98.57%	6	1.43%	1	401
Precinct 434	1346	4235	670	663	98.96%	7	1.04%	1	675
Precinct 435	1152	4466	612	604	98.69%	8	1.31%	0	540
Precinct 436	874	2428	487	483	99.18%	4	0.82%	0	387
Precinct 437	27	60	10	10		0	0.00%	0	17
Precinct 438	83	284	39	38	97.44%	1	2.56%	0	44
Precinct 439	210	832	111	110	99.10%	1	0.90%	0	99
Precinct 440	323	1670	208	204	98.08%	4	1.92%	0	115
Precinct 441	27	76	18	18	100.00%	0	0.00%	0	9
Precinct 442	707	2877	373	364	97.59%	9	2.41%	0	334
Total	100611	2877	53872	53248	98.84%	624	1.16%	24	46715



Statement of Votes Cast by Contests, Geography by Choice Washington County, May, 15 2018 Primary All Precincts, All Districts, All ScanStations, Metro Council President, All Boxes Official Results Total Ballots Cast: 100611, Registered Voters: 348505, Overall Turnout: 28.87% Page: 1 of 3 2018-06-04 16:58:53

# Metro Council President (Vote for 1)

Precinct	Ballots Cast	Reg. Voters	Total Votes	Lynn Pet	erson	Michae Langl		Write-i	n	Over Votes	Unde Votes
Precinct 302	722	2583	476	334	70.17%	140	29.41%	2	0.42%	0	246
Precinct 303	206	832	151	101	66.89%	50	33.11%	0	0.42 %	0	55
Precinct 304	820	3464	587	389	66.27%	196	33.39%	2	0.34%	0	23
Precinct 306	218	712	148	108	72.97%	40	27.03%	0	0.00%	0	23
Precinct 307	564	2000	422	297	70.38%	125	29.62%	0	0.00%	0	14
Precinct 309	1069	3702	828	614	74.15%	211	25.48%	3	0.36%	1	24
Precinct 310	0	6	020	014	0.00%	211	0.00%	0	0.00%	0 0	24
Precinct 312	1	5	1	0	0.00%	1		0	0.00%	0	
Precinct 313	2	5	Ó	0	0.00%	Ö	0.00%	0	0.00%	0	
Precinct 314	5	12	4	2	50.00%	2	50.00%	0	0.00%	0	
Precinct 317	5	12	3	0	0.00%	2		0	0.00%	0	
Precinct 318	974	3285	697	476	68.29%	220	31.56%	1	0.14%	1	27
Precinct 319	1748	7960	1342	983	73.25%	353	26.30%	6	0.45%	3	40
Precinct 320	859	3219	579	408	70.47%	167	28.84%	4	0.69%	0	28
Precinct 320	15	76	5/9	408	55.56%	4		4	0.09%	0	20
Precinct 323	13	29	9	5	71.43%	2	28.57%	0	0.00%	0	
Precinct 325	0	29	0	0	0.00%	0	0.00%	0	0.00%	0	
	1076	4411	833	588	70.59%	238	28.57%	7	0.84%	1	24
Precinct 327	6	16	2		100.00%	230		0	0.00%	0	24
Precinct 328		8769		1476	77.12%	430		8	0.42%	0	54
Precinct 329	2456 759	2805	1914 515	395	76.70%	430	22.47%	3	0.42%	1	24
Precinct 331		2805	382	395	81.68%	70	18.32%	0	0.00%	0	10
Precinct 332	489 825	4673	607	493	81.22%	111	18.29%	3	0.49%	0	21
Precinct 333				493 743	68.80%	330		7	0.49%	0	35
Precinct 335	1434	3811	1080					5	0.67%	0	22
Precinct 336	966	3256 5005	746	528 657	70.78% 68.01%	213 302		5	0.87%	1	27
Precinct 337	1238		966					4	0.72%	0	38
Precinct 338	1138	5521	754	495 830	65.65% 69.87%	255 350		4	0.53%	1	43
Precinct 339	1627	6440	1188	1100		0.5.5		12	0.73%	2	62
Precinct 340	2263	7194	1633		67.36%	521		0	0.00%	2	
Precinct 341	24	92	20	13	65.00%	7		0	0.00%	0	
Precinct 342	16	37	14	8	57.14%	6		8	0.66%	0	39
Precinct 343	1601	5137	1208	856	70.86%	344		° 5	0.66%	0	39
Precinct 344	1385	5258	1073	755	70.36%	313		5		0	51
Precinct 346	81	197	72	40	55.56%	28		4	5.56%	0	
Precinct 348	12	36	7	5	71.43%	2		170	0.00%	1	22
Precinct 349	743	3238	515	404	78.45%	107		4	0.78%		31
Precinct 350	1123	3756	810	641	79.14%	165		4	0.49%	1	
Precinct 351	724	3335	513	364	70.96%	141		8	1.56%	0	21
Precinct 352	182	1144	143	121	84.62%	22		0	0.00%	0	3
Precinct 353	819	2367	561	459	81.82%	99		3	0.53%	0	25
Precinct 354	1707	4313	1221	954	78.13%	257		10	0.82%	3	48
Precinct 355	1098	3667	798	612	76.69%	183		3	0.38%	0	30
Precinct 356	529	2221	377	256	67.90%	120		1	0.27%	1	15
Precinct 357	500	1792	346	257	74.28%	87		2	0.58%	0	15
Precinct 358	964	3116	672	528	78.57%	144	21.43%	0	0.00%	0	29



Total Ballots Cast: 100611, Registered Voters: 348505, Overall Turnout: 28.87%

# Metro Council President (Vote for 1)

Precinct	Ballots	Reg.	Total Votes	Lynn Pete	erson	Michae Langl		Write-ir	r	Over Votes	Under Votes
Due simet 250	Cast	Voters		443	78.55%	120	21.28%	1	0.18%	2	208
Precinct 359	774 894	2946 3710	564 649	443	76.55% 75.19%	120	23.73%	7	1.08%	2. 0	200
Precinct 360		2208	649 297	400 242	75.19% 81.48%	51	17.17%	4	1.35%	0	97
Precinct 361	394				84.66%	164	14.80%	4 6	0.54%	1	514
Precinct 362	1623	3964	1108	938				ю З		0	463
Precinct 363	1435	3883	972	787	80.97%	182	18.72%		0.31%	0	715
Precinct 364	2009	4930	1294	1034	79.91%	254	19.63%	6	0.46%		
Precinct 365	1447	3130	939	766	81.58%	166	17.68%	7	0.75%	1	503
Precinct 366	701	2345	497	396	79.68%	100	20.12%	1	0.20%	0	204
Precinct 367	1663	4576	1035	816	78.84%	216	20.87%	3	0.29%	0	628
Precinct 368	1508	4404	991	787	79.41%	203	20.48%	1	0.10%	0	517
Precinct 369	702	2076	468	355	75.85%	110	23.50%	3	0.64%	1	233
Precinct 370	792	2419	586	438	74.74%	147	25.09%	1	0.17%	0	206
Precinct 371	1099	2515	704	577	81.96%	126	17.90%	1	0.14%	0	395
Precinct 372	910	1899	594	494	83.16%	97	16.33%	3	0.51%	0	316
Precinct 374	5	14	3	0	0.00%	3	100.00%	0	0.00%	0	2
Precinct 375	103	294	80	68	85.00%	11	13.75%	1	1.25%	0	23
Precinct 376	756	2134	503	381	75.75%	120	23.86%	2	0.40%	0	253
Precinct 377	1080	2520	680	529	77.79%	147	21.62%	4	0.59%	1	399
Precinct 378	570	1956	436	374	85.78%	60	13.76%	2	0.46%	0	13
Precinct 379	2232	7820	1656	1321	79.77%	326	19.69%	9	0.54%	1	57
Precinct 380	2736	7261	1923	1491	77.54%	426	22.15%	6	0.31%	2	81
Precinct 381	37	108	22	18	81.82%	4	18.18%	0	0.00%	0	1
Precinct 382	566	2841	412	307	74.51%	103	25.00%	2	0.49%	0	154
Precinct 383	483	1107	335	298	88.96%	37	11.04%	0	0.00%	0	14
Precinct 384	1467	3396	991	815	82.24%	171	17.26%	5	0.50%	0	47
Precinct 385	1026	2629	672	523	77.83%	148	22.02%	1	0.15%	2	35
Precinct 386	1495	3046	965	773	80.10%	185	19.17%	7	0.73%	1	529
Precinct 387	340	1297	238	193	81.09%	43	18.07%	2	0.84%	0	103
Precinct 388	332	1064	230	169	73.48%	61	26.52%	0	0.00%	0	10
Precinct 389	2263	6496	1579	1232	78.02%	340	21.53%	7	0.44%	0	68-
Precinct 390	998	2448	645	500	77.52%	142	22.02%	3	0.47%	0	35
Precinct 391	89	437	61	51	83.61%	10	16.39%	Ō	0.00%	0	2
Precinct 392	71	258	51	42	82.35%	9	17.65%	Ō	0.00%	0	2
Precinct 393	286	677	201	170	84.58%	31	15.42%	Ō	0.00%	0	8
	200 52	318	37	31	83.78%	6	16.22%	õ	0.00%	õ	1
Precinct 394	2108	7331	1397	1129	80.82%	257	18,40%	11	0.79%	õ	71
Precinct 395			240	187	77.92%	49		4	1.67%	õ	9
Precinct 396	330	1139	240 584	373	63.87%	206		5	0.86%	õ	26
Precinct 397	852	2748		295	65.27%	153		4	0.88%	ŏ	23
Precinct 398	684 75 <i>5</i>	1778	452	295 405	65.27% 76.27%	153		4	0.19%	0	23
Precinct 399	755	2622	531			224	23.54%	4	0.48%	1	40
Precinct 400	1227	4169	826	598	72.40%			4	0.68%	1	28
Precinct 401	869	1916	587	473	80.58%	110		4 18	0.98%	1 0	109
Precinct 402	2935	8287	1836	1269	69.12%	549		18		U 0	109
Precinct 403	559	1527	363	292	80.44%	68	18.73%		0.83%		
Precinct 404	2213	6683	1513	1126	74.42%	374	24.72%	13	0.86%	2	69

8 of 30 Exhibit A to Resolution 18-4899

Page: 3 of 3 2018-06-04 16:58:53

## Statement of Votes Cast by Contests, Geography by Choice Washington County, May, 15 2018 Primary All Precincts, All Districts, All ScanStations, Metro Council President, All Boxes Official Results Total Ballots Cast: 100611, Registered Voters: 348505, Overall Turnout: 28.87%

## Metro Council President (Vote for 1)

Precinct 405 Precinct 406	<u>Cast</u> 3558 109 888	Voters 8609	Votes			I concerned to				111	111
	109		2244			Langle	зу			Votes	Votes
Precinct 406			2341	1753	74.88%	579	24.73%	9	0.38%	2	1215
	888	533	78	73	93.59%	5	6.41%	0	0.00%	0	31
Precinct 407	000	1897	596	493	82.72%	99	16.61%	4	0.67%	0	292
Precinct 408	23	107	15	13	86.67%	2	13.33%	0	0.00%	0	8
Precinct 409	1757	5360	1112	847	76.17%	254	22.84%	11	0.99%	0	645
Precinct 410	917	3161	617	466	75.53%	147	23.82%	4	0.65%	0	300
Precinct 411	130	587	87	68	78.16%	19	21.84%	0	0.00%	0	43
Precinct 412	724	2051	453	344	75.94%	104	22.96%	5	1.10%	0	271
Precinct 413	531	1627	385	290	75.32%	93	24.16%	2	0.52%	0	146
Precinct 414	201	677	130	89	68.46%	41	31.54%	0	0.00%	0	71
Precinct 415	17	78	13	10	76.92%	3	23.08%	0	0.00%	0	4
Precinct 416	12	24	10	6	60.00%	4	40.00%	0	0.00%	0	2
Precinct 417	415	1577	284	206	72.54%	78	27.46%	0	0.00%	0	131
Precinct 418	882	2269	552	439	79.53%	111	20.11%	2	0.36%	0	330
Precinct 419	962	1869	658	439	66.72%	216	32.83%	3	0.46%	0	304
Precinct 420	1308	3923	866	642	74.13%	220	25.40%	4	0.46%	1	441
Precinct 421	109	321	66	49	74.24%	17	25.76%	0	0.00%	0	43
Precinct 422	8	10	6	2	33.33%	4	66.67%	0	0.00%	0	2
Precinct 423	1001	4006	706	530	75.07%	171	24.22%	5	0.71%	1	294
Precinct 424	1315	4930	892	578	64.80%	309	34.64%	5	0.56%	0	423
Precinct 425	116	403	82	44	53.66%	37	45.12%	1	1.22%	0	34
Precinct 426	16	45	10	4	40.00%	6	60.00%	0	0.00%	0	6
Precinct 427	3	34	1	0	0.00%	1	100.00%	0	0.00%	0	2
Precinct 428	513	1999	325	224	68.92%	96	29.54%	5	1.54%	0	188
Precinct 429	987	3426	655	452	69.01%	197	30.08%	6	0.92%	1	331
Precinct 432	63	376	51	38	74.51%	13	25.49%	0	0.00%	0	12
Precinct 433	821	2464	542	377	69.56%	161	29.70%	4	0.74%	0	279
Precinct 434	1346	4235	880	628	71.36%	248	28.18%	4	0.45%	0	466
Precinct 435	1152	4466	787	536	68.11%	247	31.39%	4	0.51%	3	362
Precinct 436	874	2428	552	408	73.91%	141	25.54%	3	0.54%	0	322
Precinct 437	27	60	20	18	90.00%	2	10.00%	0	0.00%	0	7
Precinct 438	83	284	53	34	64.15%	17	32.08%	2	3.77%	0	30
Precinct 439	210	832	138	118	85.51%	20	14.49%	0	0.00%	0	72
Precinct 440	323	1670	239	182	76.15%	56	23.43%	1	0.42%	0	84
Precinct 441	27	76	25	19	76.00%	6	24.00%	0	0.00%	0	2
Precinct 442	707	2877	468	331	70.73%	135	28.85%	2	0.43%	0	239
Total	100611	2877	69666	52358	75.16%	16923	24.29%	385	0.55%	41	30904



Official Precinct Results May 15, 2018 Primary Election - Multnomah County, Oregon All Precincts, All Districts, All ScanStations, Metro Council President, All Boxes Total Ballots Cast: 156090 Page: 1 of 2 2018-06-01 11:16:17 Released 6/4/2018

Precinct         Total         Lynn Peterson         Michael P         Write-in         Oper         Under           Precinct 2701         105         100         80.08%         22         14.00%         1         0.52%         0.0         72           Precinct 2701         105         3200         85.85%         51         15.32%         1         0.00%         0         77           Precinct 3001         3010         2841         93.45%         1         17.42%         0         0.00%         0         37           Precinct 3301         3010         2841         93.45%         187         6.21%         0         0.00%         0         37           Precinct 3301         3010         2518         83.75%         48         16.00%         1         0.33%         0         65           Precinct 3602         1544         1428         92.45%         107         6.93%         9         0.58%         0         424           Precinct 3605         743         646         86.04%         90         12.11%         7         0.94%         0         22.05%         0         307         0         554           Precinct 3605         743			N	letro Co	ouncil l	Presider	nt (Vote	for 1)		
Precine 1702         239         200         83.88%         39         16.32%         0         0.00%         0         77           Precine 13102         103         85         85.55%         18         17.48%         0         0.00%         0         37           Precine 13303         106         25.14%         18         17.48%         0         0.00%         0         37           Precine 13304         175         153         87.43%         12         12.57%         0         0.00%         0         57           Precine 13501         300         251         83.87%         48         16.00%         1         0.33%         0         654%           Precine 13602         1544         1428         92.49%         107         6.33%         9         6.43%         0         517           Precine 13604         60         33         78.07%         12.11%         0.003%         0         426           Precine 13606         633         565         91.55%         52         8.14%         0         0.00%         0         47           Precine 13606         1405         1267         90.18%         19.47%         0         0.38%	Precincl		Lynn Pet	erson			Write-i	n		
Prednci 3101         355         303         85.85%         51         14.37%         1         0.28%         0         177           Precinci 3301         3010         284         93.49%         187         62.1%         9         0.30%         1         744           Precinci 3301         3010         2814         93.49%         187         62.1%         9         0.30%         1         774           Precinci 3301         3010         281         83.7%         48         16.0%         4         0.46%         0         325           Precinci 3602         1535         1315         85.87%         216         14.0%         4         0.28%         0         424           Precinci 3603         2048         1818         83.7%         216         16.5%         14         0.88%         0         23.1%         0         122           Precinci 3604         503         39         0.65%         14         2.08%         0         47.1%         0         0.84%         0         2.27%         0         365           Precinci 3601         177         1075         91.16%         14         2.04%         0         0.07%         0 <th< th=""><th>Precinct 2701</th><th></th><th></th><th>88.08%</th><th></th><th></th><th></th><th></th><th>0</th><th>72</th></th<>	Precinct 2701			88.08%					0	72
Predinct 3102         103         85         82.52%         18         17.48%         0         0.00%         1         744           Precinct 3303         868         758         87.33%         106         12.21%         4         0.46%         0         3325           Precinct 3301         300         251         83.67%         48         16.00%         1         0.33%         0         657           Precinct 3601         300         251         83.67%         48         16.00%         1         0.33%         0         658%         0         4444           Precinct 3603         2044         1318         82.77%         216         10.55%         14         0.68%         0         517           Precinct 3604         60         39         78.00%         11         22.00%         0         0.00%         0         2.31%           Precinct 3606         639         585         91.55%         52         81.41%         2         0.31%         0         0.25%         0         3.34           Precinct 3604         1405         1267         90.75%         12         0.47%         0         0.00%         0         91           <								0.00%		75
Preclind 3301         3310         2814         93.43%         147         6.21%         9         0.30%         1         744           Preclind 3304         175         153         87.43%         22         12.57%         0         0.00%         0         55           Preclind 3501         300         251         85.67%         216         14.07%         4         0.28%         0         444           Preclind 3502         1535         1315         85.67%         216         16.05%         14         0.88%         0         424           Preclind 3603         2048         88.7%         216         10.55%         14         0.88%         0         233           Preclind 3606         639         656         51.55%         25         8.14%         2         0.31%         0         127           Preclind 3606         1627         90.18%         13         9.47%         5         0.36%         0         336           Preclind 3601         1167         90.76%         17         9.44%         0         0.02%         0         447           Preclind 3601         122         16.5%         14         0.65%         141         4.55										
Precinct 3303         868         758         87.33%         106         12.21%         4         0.46%         0         335           Precinct 3301         300         251         85.67%         48         16.00%         1         0.33%         0         655           Precinct 3502         1535         1315         85.67%         107         6.93%         9         0.58%         0         4.44           Precinct 3602         1544         1428         92.49%         107         6.93%         9         0.58%         0         4.24           Precinct 3604         50         39         76.00%         11         22.00%         0         0.00%         0         2255           Precinct 3606         639         655         91.55%         52         8.14%         2         0.31%         0         2.55           Precinct 3606         1405         1267         90.18%         133         9.47%         0         0.00%         0         47           Precinct 3601         1177         1075         91.33%         99         8.41%         0         0.25%         0         365           Precinct 3610         1167         90.36%         12										
Predict 3304         175         153         87.43%         22         12.57%         0         0.00%         0         57           Predict 3502         1535         1315         85.67%         216         14.07%         4         0.28%         0         444           Predict 3603         2048         1318         83.77%         216         10.65%         14         0.88%         0         424           Predict 3604         50         39         78.00%         11         2.03%         0         0.00%         0         233           Predict 3605         7.43         64         86.94%         90         12.11%         7         0.94%         0         225           Predict 3606         639         655         155%         52         8.14%         2         0.31%         0         235%         0         36%         0         245%         0         0.00%         0         398           Presint 3609         1461         167         90.76%         13         9.41%         0         0.25%         0         361         1457         0         0.00%         0         99           Presint 3611         1803         1677							-			
Predinct 3501         300         251         83.67%         46         16.00%         1         0.33%         0         65           Precinct 3002         153         1315         85.67%         141         0.63%         0         424           Precinct 3003         2048         1818         88.77%         126         10.55%         14         0.68%         0         517           Precinct 3004         50         33         78.00%         11         22.00%         0         0.00%         0         2255           Precinct 3006         639         565         91.5%         52         8.14%         2         0.31%         0         2554           Precinct 3006         140.5         1267         90.18%         133         9.47%         0         0.00%         0         477           Precinct 3001         1177         1075         91.33%         99         8.41%         0         0.25%         0         361           Precinct 3010         1177         1075         91.33%         10         14.65%         0         0.00%         0         9           Precinct 302         30.08         20.478%         10         14.55%         0									-	
Precinct 3602         1535         1315         85.67%         216         14.07%         4         0.28%         0         4444           Precinct 3603         2048         1818         82.49%         107         6.33%         9         0.68%         0         517           Precinct 3605         743         646         86.94%         90         12.11%         7         0.94%         0         225           Precinct 3606         639         565         91.55%         12         0.41%         2         0.31%         0         255           Precinct 3608         1405         126         90.16%         133         9.47%         5         0.36%         0         351           Precinct 3601         1177         1075         91.33%         9         9.41%         3         0.25%         0         351           Precinct 3601         12         2         15.57%         14.05%         0         0.00%         9         9           Precinct 3801         2         2         13.38         9         9.41%         0         0.00%         9           Precinct 3801         2         10.53%         14         0.55%         0 <t< td=""><td></td><td></td><td></td><td></td><td></td><td></td><td>-</td><td></td><td></td><td></td></t<>							-			
Precinct 3602         1644         1428         52.4%         107         6.33%         9         0.58%         0         424           Precinct 3604         50         39         78.00%         11         22.00%         0         0.03%         0         23           Precinct 3605         74.3         646         68.94%         90         12.11%         7         0.94%         0         22.11%         7         0.94%         0         22.11%         7         0.94%         0         22.11%         7         0.94%         0         22.11%         7         0.94%         0         22.11%         7         0.94%         0         22.11%         0.35%         0         33         9.47%         5         0.35%         0         351           Precinct 3601         11.77         107.5         91.33%         9         8.41%         0         457           Precinct 3601         12.2         11.85%         12.0         9.5%         12         0.76%         0         360         19.33%         0         0.07%         0         98           Precinct 3801         12.2         12.6%         10         0.37%         0         98         99										
Precinc 3603         2048         1818         88.77%         216         10.55%         14         0.68%         0         517           Precinc 3605         743         646         86.94%         90         12.11%         7         0.34%         0         225           Precinc 3605         139         568         515.6%         52         8.14%         2         0.31%         0         227           Precinc 3607         1928         1749         90.72%         170         8.62%         9         0.47%         0         536           Precinc 3609         194         167         90.78%         17         9.24%         0         0.00%         47           Precinc 3610         1177         1075         91.33%         9         8.41%         3         0.23%         0         336           Precinc 301         2         21         9.55%         12         0.76%         0         336           Precinc 302         3008         202         16.5%         8         0.42%         0         59           Precinc 30301         22         24         8.05%         14.08%         1         0.18%         0         36										
Precinct 3604         50         39         78.00%         11         22.00%         0         0.01%         0         23           Precinct 3605         74.3         64.6         66.94%         52         8.14%         2         0.31%         0         127           Precinct 3606         63.9         556         91.56%         52         8.14%         2         0.31%         0         127           Precinct 3608         1405         1267         90.16%         13         9.47%         5         0.36%         0         396           Precinct 3610         1177         1075         91.33%         9         9.41%         3         0.25%         0         351           Precinct 3611         1803         1555         07.31%         210         11.65%         0         0.00%         0         9           Precinct 3801         22         14         95.45%         12         0.76%         0         0.00%         0         9           Precinct 3802         308         66.39         152         9.65%         12         0.76%         0         0.60%         0         0.07%         0         96           Precinct 3802 <td< td=""><td></td><td></td><td></td><td></td><td></td><td></td><td></td><td></td><td></td><td></td></td<>										
Precinct 3605         743         646         86.94%         90         12.11%         7         0.94%         0         225           Precinct 3600         1928         17.49         90.72%         170         8.62%         9         0.31%         0         137           Precinct 3601         1405         1267         90.16%         17         9.24%         0         0.00%         0         47           Precinct 3602         164         167         90.76%         17         9.24%         0         0.00%         0         47           Precinct 3611         1603         58 57.31%         19         8.41%         3         0.25%         0         366           Precinct 3612         1575         1411         89.59%         120         1.65%         0         0.00%         9           Precinct 3803         1918         1708         89.05%         120         1.55%         0         0.00%         0         9           Precinct 3804         437         395         80.39%         40         9.15%         2         0.69%         0         80.5%           Precinct 3806         561         441         85.74%         79         14.08										
Precinct 3606         639         556         91.55%         52         8.14%         2         0.31%         0         127           Precinct 3608         1405         1267         90.18%         133         9.47%         5         0.36%         0         396           Precinct 3608         1405         1267         90.18%         133         9.47%         5         0.36%         0         396           Precinct 3610         1177         1075         91.33%         99         8.41%         3         0.25%         0         351           Precinct 3611         1803         1525         9.41%         3         0.25%         0         366           Precinct 3801         22         21         95.45%         1         4.55%         0         0.00%         9           Precinct 3802         3008         2647         83.00%         359         11.39%         2         0.46%         0         8.66           Precinct 3803         1918         1708         89.05%         202         10.53%         0         0.40%         0         57           Precinct 3806         33         31         33.49.33         10.15%         0         10.15										
Precinct 3607         1928         1749         90.72%         170         8.82%         9         0.47%         0         554           Precinct 3608         1405         1267         90.18%         17         9.24%         0         0.00%         0         47           Precinct 3610         1177         1075         91.333         99         8.41%         3         0.25%         0         366           Precinct 3611         1003         1565         8.133%         99         8.41%         3         0.25%         0         366           Precinct 3612         1575         1411         89.55%         12         0.75%         0         366           Precinct 3802         3008         2647         88.00%         359         11.33%         2         0.75%         0         866           Precinct 3805         200         253         87.24%         35         12.07%         2         0.69%         6         86           Precinct 3806         561         481         85.74%         79         14.06%         1         0.18%         0         157           Precinct 3806         561         481         85.74%         19         14.08										
Precinct 3809         184         167         90.76%         17         9.24%         0         0.00%         0         47           Precinct 3611         1177         1075         91.33%         99         6.41%         3         0.25%         0         351           Precinct 3611         1803         1585         87.91%         210         11.65%         8         0.44%         0         457           Precinct 3801         22         1         95.45%         1         4.55%         0         0.00%         0         9           Precinct 3802         3008         2647         88.00%         359         11.93%         2         0.42%         0         509           Precinct 3805         290         225         87.24%         35         12.07%         2         0.69%         0         86           Precinct 3806         581         481         85.74%         79         14.06%         1         0.18%         0         157           Precinct 3806         3<3	Precinct 3607		1749							
Precinct 3610         1177         1075         91.33%         99         8.41%         3         0.25%         0         551           Precinct 3611         1803         1585         87.01%         210         11.65%         8         0.44%         0         457           Precinct 3801         22         21         95.45%         1         4.56%         0         0.07%         0         836           Precinct 3802         3008         2647         88.00%         359         1.93%         2         0.07%         0         836           Precinct 3803         1918         1708         89.05%         202         10.53%         8         0.42%         0         669%           Precinct 3805         290         253         87.24%         35         12.07%         2         0.66%         0         0.37%         0         95           Precinct 3807         267         226         84.64%         1         44.98%         1         0.37%         0         95           Precinct 4102         1337         1152         86.16%         173         1.539%         6         0.45%         0         373           Precinct 4203         2476 <td>Precinct 3608</td> <td>1405</td> <td>1267</td> <td>90.18%</td> <td>133</td> <td>9.47%</td> <td>5</td> <td>0.36%</td> <td>0</td> <td>396</td>	Precinct 3608	1405	1267	90.18%	133	9.47%	5	0.36%	0	396
Precinct 3611         1803         1865         87.91%         210         11.65%         8         0.44%         0         457           Precinct 3801         22         21         95.45%         1         4.55%         0         0.00%         0         9           Precinct 3802         3008         2647         88.00%         359         11.93%         2         0.07%         0         836           Precinct 3804         437         305         90.39%         40         9.15%         2         0.68%         0         686           Precinct 3805         290         253         87.24%         35         12.07%         2         0.69%         0         866           Precinct 3806         561         461         85.74%         79         14.08%         1         0.37%         0         95           Precinct 3808         33         31         9.39.4%         2         6.06%         0         0.00%         77           Precinct 4012         1337         1152         86.16%         179         13.38%         6         0.45%         0         373           Precinct 4010         1337         1152         86.16%         13	Precinct 3609	184	167	90.76%	17	9.24%	0	0.00%	0	47
Precinct 3612         1575         1411         89.59%         152         9.65%         12         0.76%         0         386           Precinct 3801         22         21         95.45%         1         4.55%         0         0.00%         0         9           Precinct 3802         3008         2647         88.00%         359         1.93%         2         0.07%         0         636           Precinct 3803         1918         1708         89.05%         202         10.53%         8         0.42%         0         636           Precinct 3805         290         253         87.24%         79         14.08%         1         0.18%         0         157           Precinct 3807         267         226         84.64%         40         14.98%         1         0.37%         0         95           Precinct 4101         2935         2696         91.86%         233         7.94%         6         0.22%         0         414           Precinct 4102         1337         111         90.56%         130         0.22%         0         414           Precinct 4203         2476         258         93.3%         3         0.22% <td>Precinct 3610</td> <td></td> <td></td> <td>91.33%</td> <td>99</td> <td>8.41%</td> <td>3</td> <td></td> <td>0</td> <td>351</td>	Precinct 3610			91.33%	99	8.41%	3		0	351
Precinct 3801       22       21       95,45%       1       4,55%       0       0,00%       0       9         Precinct 3802       3008       2647       88,00%       359       11,93%       2       0,07%       0       836         Precinct 3804       437       395       90,39%       40       9,15%       2       0,66%       0       866         Precinct 3806       561       481       85,74%       35       12,07%       2       0,66%       0       0       95         Precinct 3807       267       226       84,64%       40       14,98%       1       0,37%       0       95         Precinct 3808       33       31       93,94%       2       6,06%       0,000%       0       770         Precinct 4101       2935       2696       91,86%       123       9,20%       3       0,22%       0       4144         Precinct 4102       1337       1211       90,58%       15       0,61%       0       596         Precinct 4204       2776       2588       93,23%       171       6,16%       17       0,61%       0       596         Precinct 4204       2776       2588 <td></td>										
Precinct 3802       3008       2647       88.00%       359       11.93%       2       0.07%       0       836         Precinct 3804       437       395       90.39%       40       9.15%       2       0.46%       0       866         Precinct 3806       561       481       85.74%       79       14.08%       1       0.18%       0       876         Precinct 3807       267       226       84.64%       40       14.98%       1       0.37%       0       95         Precinct 3807       267       226       84.64%       40       14.98%       1       0.37%       0       95         Precinct 4101       2935       2666       91.66%       233       7.94%       6       0.45%       0       373         Precinct 4102       1337       1152       86.16%       179       13.39%       6       0.45%       0       359         Precinct 4203       2473       228       94.14%       130       5.26%       15       0.61%       0       594         Precinct 4203       2476       258       9.23%       171       6.16%       17       0.61%       0       594         Precinct										
Precinct 3803         1918         1708         89,05%         202         10.53%         8         0.42%         0         509           Precinct 3805         220         253         87.24%         35         12.07%         2         0.66%         0         86           Precinct 3806         561         481         85.74%         35         12.07%         2         0.66%         0         97           Precinct 3806         33         31         93.94%         2         6.06%         0         0.00%         0         77           Precinct 4102         1337         1152         86.16%         179         13.39%         6         0.45%         0         3770           Precinct 4102         1337         1152         86.16%         179         13.39%         6         0.45%         0         3770           Precinct 4102         1337         111         9.058%         123         9.20%         3         0.22%         0         414           Precinct 4204         2776         2568         9.23%         17         6.16%         17         0.61%         0         596           Precinct 4207         1702         1612         9.471%										
Precinct 3804       437       395       90.39%       40       9.15%       2       0.46%       0       86         Precinct 3805       290       253       87.24%       35       12.07%       2       0.69%       0       86         Precinct 3806       561       441       85.74%       79       14.08%       1       0.18%       0       157         Precinct 3808       33       31       93.94%       2       6.06%       0       0.00%       0       7         Precinct 4101       2935       2696       91.86%       233       7.94%       6       0.20%       0       770         Precinct 4103       1337       1121       90.58%       123       9.20%       3       0.22%       0       414         Precinct 4203       2477       2328       94.14%       130       5.26%       15       0.61%       0       596         Precinct 4204       2776       2568       93.23%       171       6.16%       17       0.61%       0       596         Precinct 4204       2776       2768       93.23%       130       2.14%       0       335       0       331       0       214										
Precinct 3805       290       253       87.24%       35       12.07%       2       0.69%       0       86         Precinct 3807       267       268       4.64%       40       14.08%       1       0.37%       0       95         Precinct 3808       33       31       93.94%       2       6.06%       0       0.00%       0       770         Precinct 4101       2935       2666       91.86%       233       7.94%       6       0.45%       0       373         Precinct 4102       1337       1152       66.16%       179       13.39%       6       0.45%       0       594         Precinct 4203       2473       2328       94.14%       130       5.26%       15       0.61%       0       594         Precinct 4204       2776       2688       93.23%       171       6.16%       17       0.61%       0       596         Precinct 4207       1702       1612       94.71%       84       4.94%       6       0.35%       0       311         Precinct 4208       982       927       94.40%       52       5.30%       3       0.31%       0       214         Precinct 4209										
Precinct 3806       561       481       85.74%       79       14.08%       1       0.18%       0       157         Precinct 3807       267       226       84.64%       40       14.98%       1       0.37%       0       95         Precinct 3808       33       1       93.94%       2       6.06%       0       0.00%       0       77         Precinct 102       1337       1152       86.16%       178       13.39%       6       0.45%       0       373         Precinct 4103       1337       1211       90.58%       123       9.20%       3       0.22%       0       414         Precinct 4203       2473       228       94.14%       130       5.26%       15       0.61%       0       596         Precinct 4204       2776       268       93.23%       171       6.16%       17       0.61%       0       331         Precinct 4204       1702       1612       94.71%       84       4.94%       6       0.35%       0       311         Precinct 4207       1702       1612       94.71%       148       9.90%       11       0.37%       0       460       160%       160										
Precinct 3807         267         226         84.64%         40         14.98%         1         0.37%         0         95           Precinct 3008         33         31         93.94%         2         6.06%         0         0.00%         0         77           Precinct 4101         2935         2969         91.86%         123         7.94%         6         0.22%         0         414           Precinct 4102         1337         1121         90.58%         123         9.20%         3         0.22%         0         414           Precinct 4203         2473         2328         94.14%         130         5.26%         15         0.61%         0         594           Precinct 4204         2776         288         93.23%         171         6.16%         17         0.61%         0         596           Precinct 4207         1702         1612         94.71%         84         4.94%         6         0.35%         0         311           Precinct 4208         962         927         94.40%         52         5.30%         3         0.31%         0         214           Precinct 4203         2028         92.24%         147 <td></td>										
Precinct 3806         33         31         93.94%         2         6.06%         0         0.00%         0         7           Precinct 4101         2935         2696         91.86%         233         7.94%         6         0.20%         0         770           Precinct 4102         1337         1152         86.16%         173         9.20%         3         0.22%         0         414           Precinct 4203         2473         2328         94.14%         130         5.26%         15         0.61%         0         594           Precinct 4204         2776         2588         9.32%         171         6.16%         17         0.61%         0         298           Precinct 4207         1702         1612         94.71%         84         4.94%         6         0.35%         0         331           Precinct 4208         982         297         94.40%         52         5.30%         3         0.31%         0         214           Precinct 4203         2098         1303         92.42%         147         7.01%         12         0.57%         0         563           Precinct 4301         2762         25.56%         144%										
Precinct 4101         2935         2696         91.86%         233         7.94%         6         0.20%         0         770           Precinct 4102         1337         1152         86.16%         179         13.39%         6         0.45%         0         373           Precinct 4103         1337         1211         90.68%         123         9.20%         3         0.22%         0         414           Precinct 4203         2473         2328         94.14%         130         5.26%         15         0.61%         0         596           Precinct 4205         1400         1314         93.86%         83         5.93%         3         0.21%         0         298           Precinct 4207         1702         1612         94.71%         84         4.94%         6         0.35%         0         331           Precinct 4209         2098         1939         9.42%         147         7.01%         12         0.57%         0         666           Precinct 4209         2098         1939         9.26%         191         6.89%         12         0.43%         0         626           Precinct 4301         2762         2576										
Precinct 4102       1337       1152       86.16%       179       13.39%       6       0.45%       0       373         Precinct 4103       1337       1211       90.58%       123       9.20%       3       0.22%       0       414         Precinct 4204       2776       2588       93.23%       171       6.16%       17       0.61%       0       596         Precinct 4205       1400       1314       93.86%       83       5.93%       3       0.21%       0       298         Precinct 4207       1702       1612       94.71%       84       4.94%       6       0.35%       0       311         Precinct 4207       1702       1612       94.71%       84       4.94%       6       0.35%       0       314         Precinct 4207       1702       89.74%       289       9.90%       11       0.37%       0       717         Precinct 4301       2762       2556       92.74%       188       6.81%       10       0.39%       0       666         Precinct 4304       2570       2385       92.80%       156       6.14%       10       0.39%       0       6562         Precinct 4305 <td></td>										
Precinct 4203         2473         2328         94.14%         130         5.26%         15         0.61%         0         594           Precinct 4204         2776         2568         93.23%         171         6.16%         17         0.61%         0         298           Precinct 4205         1400         1314         93.86%         83         5.33%         3         0.21%         0         298           Precinct 4207         1702         1612         94.41%         84         4.94%         6         0.35%         0         311           Precinct 4209         2088         1939         92.42%         147         7.01%         12         0.57%         0         460           Precinct 4209         2081         93.011         2702         89.74%         298         9.90%         11         0.37%         0         717           Precinct 4301         2762         2566         92.64%         188         6.81%         10         0.39%         0         626           Precinct 4304         2570         2385         92.80%         175         6.81%         10         0.39%         0         6523           Precinct 4304         2576		1337	1152	86,16%	179		6		0	
Precinct 4204         2776         2588         93.23%         171         6.16%         17         0.61%         0         596           Precinct 4205         1400         1314         93.86%         83         5.93%         3         0.21%         0         298           Precinct 4207         1702         1612         94.71%         84         4.94%         6         0.35%         0         331           Precinct 4208         982         927         94.40%         52         5.30%         3         0.31%         0         214           Precinct 4209         2098         1939         92.42%         147         7.01%         12         0.57%         0         460           Precinct 4301         2762         2556         92.54%         188         6.81%         10         0.39%         0         563           Precinct 4301         2762         2556         92.68%         191         6.89%         12         0.43%         0         626           Precinct 4304         2570         28.892.47%         37         6.48%         6         1.05%         0         162           Precinct 4306         571         528         92.47%	Precincl 4103	1337	1211	90.58%	123	9.20%	3	0.22%	0	414
Precinct 4205         1400         1314         93.86%         83         5.93%         3         0.21%         0         298           Precinct 4207         1702         1612         94.71%         84         4.94%         6         0.35%         0         331           Precinct 4208         982         927         94.40%         52         5.30%         3         0.31%         0         214           Precinct 4209         2098         139         92.42%         147         7.01%         12         0.57%         0         460           Precinct 4210         3011         2702         89.74%         298         9.90%         11         0.37%         0         717           Precinct 4302         2773         2570         92.68%         191         6.89%         12         0.43%         0         626           Precinct 4304         2570         2385         92.80%         175         6.81%         10         0.39%         0         566           Precinct 4306         571         528         92.47%         37         6.48%         6         1.05%         0         6523           Precinct 4401         2564         238         8	Precinct 4203	2473	2328		130		15	0.61%	0	594
Precinct 4207       1702       1612       94.71%       84       4.94%       6       0.35%       0       331         Precinct 4208       982       927       94.40%       52       5.0%       3       0.31%       0       214         Precinct 4209       2088       1939       92.42%       147       7.01%       12       0.57%       0       460         Precinct 4210       3011       2702       89.74%       298       9.90%       11       0.37%       0       717         Precinct 4301       2762       2556       92.54%       188       6.81%       18       0.65%       0       666         Precinct 4302       2773       2570       92.68%       175       6.81%       10       0.39%       0       656         Precinct 4304       2570       23.85       92.80%       15       6.81%       10       0.39%       0       652         Precinct 4305       2895       2575       88.95%       303       10.47%       17       0.59%       0       652         Precinct 4301       2654       2288       86.05%       324       12.59%       12       0.47%       0       572										
Precinct 4208       982       927       94.40%       52       5.30%       3       0.31%       0       214         Precinct 4209       2098       1939       92.42%       147       7.01%       12       0.57%       0       460         Precinct 4210       3011       2762       2556       92.54%       188       6.81%       18       0.65%       0       563         Precinct 4302       2773       2570       92.68%       191       6.89%       12       0.43%       0       626         Precinct 4304       2570       2385       92.80%       175       6.81%       10       0.39%       0       6562         Precinct 4306       571       528       92.47%       37       6.48%       6       1.05%       0       662         Precinct 4306       571       528       92.47%       37       6.48%       6       1.05%       0       523         Precinct 4306       571       528       92.47%       37       6.48%       6       1.05%       0       523         Precinct 4401       2564       2288       86.02%       360       13.56%       11       0.41%       0       664										
Precinct 4209         2098         1939         92.42%         147         7.01%         12         0.57%         0         460           Precinct 4210         3011         2702         89.74%         298         9.90%         11         0.37%         0         717           Precinct 4301         2762         2556         92.54%         188         6.81%         18         0.65%         0         563           Precinct 4302         2773         2570         92.66%         191         6.89%         12         0.43%         0         626           Precinct 4304         2570         2385         92.80%         175         6.81%         10         0.39%         0         656           Precinct 4305         2895         2575         88.95%         303         10.47%         17         0.59%         0         652           Precinct 4306         571         528         92.47%         37         6.48%         6         1.05%         0         523           Precinct 4301         2632         2466         93.69%         151         5.74%         15         0.57%         0         523           Precinct 4401         2574         2238										
Precinct 4210         3011         2702         89.74%         298         9.90%         11         0.37%         0         717           Precinct 4301         2762         2556         92.54%         188         6.81%         18         0.65%         0         563           Precinct 4302         2773         2570         92.68%         191         6.81%         10         0.39%         0         656           Precinct 4304         2570         285         92.80%         175         6.81%         10         0.39%         0         656           Precinct 4305         2895         2575         88.95%         303         10.47%         17         0.59%         0         652           Precinct 4310         2632         2466         93.69%         324         12.59%         12         0.47%         0         572           Precinct 4401         2574         228         86.95%         324         12.29%         12         0.47%         0         572           Precinct 4403         2422         219         91.62%         198         8.18%         5         0.21%         1         490           Precinct 4403         2422         219										
Precinct 4301       2762       2556       92.54%       188       6.81%       18       0.65%       0       563         Precinct 4302       2773       2570       92.68%       191       6.89%       12       0.43%       0       626         Precinct 4304       2570       2385       92.80%       175       6.81%       10       0.39%       0       656         Precinct 4305       2895       2575       88.95%       303       10.47%       17       0.59%       0       652         Precinct 4306       571       528       92.47%       37       6.48%       6       1.05%       0       162         Precinct 4310       2632       2466       93.69%       151       5.74%       15       0.57%       0       523         Precinct 4401       2574       2238       86.02%       360       13.56%       11       0.41%       0       664         Precinct 4403       2422       2219       91.62%       198       8.18%       5       0.21%       1       490         Precinct 4404       2595       2266       87.32%       317       12.22%       12       0.46%       0       645										
Precinct 4302       2773       2570       92.68%       191       6.89%       12       0.43%       0       626         Precinct 4304       2570       2385       92.80%       175       6.81%       10       0.39%       0       566         Precinct 4305       2895       2575       88.95%       303       10.47%       17       0.59%       0       652         Precinct 4306       571       528       92.47%       37       6.48%       6       1.05%       0       162         Precinct 4310       2632       2466       93.69%       151       5.74%       15       0.57%       0       523         Precinct 4401       2574       228       86.95%       324       12.59%       12       0.47%       0       572         Precinct 4402       2654       2283       86.02%       360       13.56%       11       0.41%       0       664         Precinct 4403       2422       2219       91.62%       198       8.18%       5       0.21%       1       490         Precinct 4404       2595       2266       87.32%       317       12.22%       12       0.46%       0       645										
Precinct 4304         2570         2385         92.80%         175         6.81%         10         0.39%         0         566           Precinct 4305         2895         2575         88.95%         303         10.47%         17         0.59%         0         652           Precinct 4306         571         528         92.47%         37         6.48%         6         1.05%         0         162           Precinct 4310         2632         2466         93.69%         151         5.74%         15         0.57%         0         523           Precinct 4401         2574         2283         86.95%         324         12.59%         12         0.47%         0         572           Precinct 4403         2422         2219         91.62%         198         8.18%         5         0.21%         1         490           Precinct 4403         2422         2219         91.62%         198         8.18%         5         0.21%         1         490           Precinct 4403         2422         2219         91.62%         198         8.18%         5         0.21%         0         245           Precinct 4409         513         406										
Precinct 43052895257588.95%30310.47%170.59%0652Precinct 430657152892.47%376.48%61.05%0162Precinct 43102632246693.69%1515.74%150.57%0523Precinct 44012574223886.95%32412.59%120.47%0572Precinct 44022654228386.02%36013.56%110.41%0664Precinct 44032422221991.62%1988.18%50.21%1490Precinct 44042595226687.32%31712.22%120.46%0645Precinct 440951340679.14%10320.08%40.78%0146Precinct 45014012368391.80%3238.05%60.15%01001Precinct 45021524135488.85%16510.83%50.33%0323Precinct 45031257117693.56%816.44%00.00%0327Precinct 45052478222089.59%25210.17%60.24%0579Precinct 450696677880.54%18619.25%20.21%0227Precinct 4508109493985.83%15213.89%30.27%0273Precinct										
Precinct 4306         571         528         92.47%         37         6.48%         6         1.05%         0         162           Precinct 4310         2632         2466         93.69%         151         5.74%         15         0.57%         0         523           Precinct 4401         2574         2238         86.95%         324         12.59%         12         0.47%         0         572           Precinct 4402         2654         2283         86.02%         360         13.56%         11         0.41%         0         664           Precinct 4403         2422         2219         91.62%         198         8.18%         5         0.21%         1         490           Precinct 4404         2595         2266         87.32%         317         12.22%         12         0.46%         0         645           Precinct 4409         513         406         79.14%         103         20.08%         4         0.78%         0         146           Precinct 4501         4012         3683         91.80%         323         8.05%         6         0.15%         0         1001           Precinct 4502         1524         1354										
Precinct 43102632246693.69%1515.74%150.57%0523Precinct 44012574223886.95%32412.59%120.47%0572Precinct 44022654228386.02%36013.56%110.41%0664Precinct 44032422221991.62%1988.18%50.21%1490Precinct 44042595226687.32%31712.22%120.46%0645Precinct 440951340679.14%10320.08%40.78%0146Precinct 45014012368391.80%3238.05%60.15%01001Precinct 45021524135488.85%16510.83%50.33%0323Precinct 45031257117693.56%816.44%00.00%0327Precinct 45052478222089.59%25210.17%60.24%0579Precinct 450696677880.54%18619.25%20.21%0227Precinct 4508109493985.83%15213.89%30.27%0273Precinct 450960443471.85%16827.81%20.33%0178Precinct 45105904076.88%17830.17%50.85%0164Precinct 4										
Precinct 44012574223886.95%32412.59%120.47%0572Precinct 44022654228386.02%36013.56%110.41%0664Precinct 44032422221991.62%1988.18%50.21%1490Precinct 44042595226687.32%31712.22%120.46%0645Precinct 440951340679.14%10320.08%40.78%0146Precinct 45014012368391.80%3238.05%60.15%01001Precinct 45021524135488.85%16510.83%50.33%0323Precinct 45031257117693.56%816.44%00.00%0327Precinct 45052478222089.59%25210.17%60.24%0579Precinct 450696677880.54%18619.25%20.21%0227Precinct 4508109493985.83%15213.89%30.27%0273Precinct 450960443471.85%16827.81%20.33%0178Precinct 451059040768.98%17830.17%50.85%0164Precinct 451154739071.30%14426.33%132.38%0154Precinct 4	Precinct 4310	2632	2466	93.69%						
Precinct 44032422221991.62%1988.18%50.21%1490Precinct 44042595226687.32%31712.22%120.46%0645Precinct 440951340679.14%10320.08%40.78%0146Precinct 45014012368391.80%3238.05%60.15%01001Precinct 45021524135488.85%16510.83%50.33%0323Precinct 45031257117693.56%816.44%00.00%0327Precinct 4505247822089.59%25210.17%60.24%0579Precinct 450696677880.54%18619.25%20.21%0227Precinct 4508109493985.83%15213.89%30.27%0273Precinct 450960443471.85%16827.81%20.33%0178Precinct 451059040768.98%17830.17%50.85%0164Precinct 451154730071.30%14426.33%132.38%0154Precinct 451215813585.44%2314.56%00.00%031Precinct 46013354307991.80%2657.90%100.30%1811Precinct 4602 <td></td> <td></td> <td></td> <td></td> <td></td> <td></td> <td></td> <td></td> <td>0</td> <td></td>									0	
Precinct 44042595226687.32%31712.22%120.46%0645Precinct 440951340679.14%10320.08%40.78%0146Precinct 45014012368391.80%3238.05%60.15%01001Precinct 45021524135488.85%16510.83%50.33%0323Precinct 45031257117693.56%816.44%00.00%0327Precinct 45052478222089.59%25210.17%60.24%0579Precinct 450696677880.54%18619.25%20.21%0227Precinct 4508109493985.83%15213.89%30.27%0273Precinct 450960443471.85%16827.81%20.33%0178Precinct 451059040768.98%17830.17%50.85%0164Precinct 451154739071.30%14426.33%132.38%0154Precinct 451215813585.44%2314.56%00.00%031Precinct 46013354307991.80%2657.90%100.30%1811Precinct 46021431132792.73%976.78%70.49%0387Precinct 4604 <td>Precinct 4402</td> <td>2654</td> <td>2283</td> <td>86.02%</td> <td>360</td> <td>13.56%</td> <td>11</td> <td>0.41%</td> <td>0</td> <td>664</td>	Precinct 4402	2654	2283	86.02%	360	13.56%	11	0.41%	0	664
Precinct 440951340679.14%10320.08%40.78%0146Precinct 45014012368391.80%3238.05%60.15%01001Precinct 45021524135488.85%16510.83%50.33%0323Precinct 45031257117693.56%816.44%00.00%0327Precinct 45052478222089.59%25210.17%60.24%0579Precinct 450696677880.54%18619.25%20.21%0227Precinct 4508109493985.83%15213.89%30.27%0273Precinct 450960443471.85%16827.81%20.33%0178Precinct 451059040768.98%17830.17%50.85%0164Precinct 451154739071.30%14426.33%132.38%0154Precinct 451215813585.44%2314.56%00.00%031Precinct 46013354307991.80%2657.90%100.30%1811Precinct 46021431132792.73%976.78%70.49%0387Precinct 46041385114482.60%23516.97%60.43%0349	Precinct 4403			91.62%	198	8.18%	5			490
Precincl 45014012368391.80%3238.05%60.15%01001Precinct 45021524135488.85%16510.83%50.33%0323Precinct 45031257117693.56%816.44%00.00%0327Precinct 45052478222089.59%25210.17%60.24%0579Precinct 450696677880.54%18619.25%20.21%0227Precinct 4508109493985.83%15213.89%30.27%0273Precinct 450960443471.85%16827.81%20.33%0178Precinct 451059040768.98%17830.17%50.85%0164Precinct 451154739071.30%14426.33%132.38%0154Precinct 451215813585.44%2314.56%00.00%031Precinct 46013354307991.80%2657.90%100.30%1811Precinct 46021431132792.73%976.78%70.49%0387Precinct 46041385114482.60%23516.97%60.43%0349										
Precinct 45021524135488.85%16510.83%50.33%0323Precinct 45031257117693.56%816.44%00.00%0327Precinct 45052478222089.59%25210.17%60.24%0579Precinct 450696677880.54%18619.25%20.21%0227Precinct 4508109493985.83%15213.89%30.27%0273Precinct 450960443471.85%16827.81%20.33%0178Precinct 451059040768.98%17830.17%50.85%0164Precinct 451154739071.30%14426.33%132.38%0154Precinct 451215813585.44%2314.56%00.00%031Precinct 46013354307991.80%2657.90%100.30%1811Precinct 46021431132792.73%976.78%70.49%0387Precinct 46041385114482.60%23516.97%60.43%0349										
Precinct 45031257117693.56%816.44%00.00%0327Precinct 45052478222089.59%25210.17%60.24%0579Precinct 450696677880.54%18619.25%20.21%0227Precinct 4508109493985.83%15213.89%30.27%0273Precinct 450960443471.85%16827.81%20.33%0178Precinct 451059040768.98%17830.17%50.85%0164Precinct 451154739071.30%14426.33%132.38%0154Precinct 451215813585.44%2314.56%00.00%031Precinct 46013354307991.80%2657.90%100.30%1811Precinct 46021431132792.73%976.78%70.49%0387Precinct 46041385114482.60%23516.97%60.43%0349										
Precinct 45052478222089.59%25210.17%60.24%0579Precinct 450696677880.54%18619.25%20.21%0227Precinct 4508109493985.83%15213.89%30.27%0273Precinct 450960443471.85%16827.81%20.33%0178Precinct 451059040768.98%17830.17%50.85%0164Precinct 451154739071.30%14426.33%132.38%0154Precinct 451215813585.44%2314.56%00.00%031Precinct 46013354307991.80%2657.90%100.30%1811Precinct 46021431132792.73%976.78%70.49%0387Precinct 46041385114482.60%23516.97%60.43%0349										
Precinct 450696677880.54%18619.25%20.21%0227Precinct 4508109493985.83%15213.89%30.27%0273Precinct 450960443471.85%16827.81%20.33%0178Precinct 451059040768.98%17830.17%50.85%0164Precinct 451154739071.30%14426.33%132.38%0154Precinct 451215813585.44%2314.56%00.00%031Precinct 46013354307991.80%2657.90%100.30%1811Precinct 46021431132792.73%976.78%70.49%0387Precinct 46041385114482.60%23516.97%60.43%0349										
Precinct 4508109493985.83%15213.89%30.27%0273Precinct 450960443471.85%16827.81%20.33%0178Precinct 451059040768.98%17830,17%50.85%0164Precinct 451154739071.30%14426.33%132.38%0154Precinct 451215813585.44%2314.56%00.00%031Precinct 46013354307991.80%2657.90%100.30%1811Precinct 46021431132792.73%976.78%70.49%0387Precinct 46041385114482.60%23516.97%60.43%0349										
Precinct 450960443471.85%16827.81%20.33%0178Precinct 451059040768.98%17830,17%50.85%0164Precinct 451154739071.30%14426.33%132.38%0154Precinct 451215813585.44%2314.56%00.00%031Precinct 46013354307991.80%2657.90%100.30%1811Precinct 46021431132792.73%976.78%70.49%0387Precinct 46041385114482.60%23516.97%60.43%0349										
Precinct 451059040768.98%17830,17%50.85%0164Precinct 451154739071.30%14426.33%132.38%0154Precinct 451215813585.44%2314.56%00.00%031Precinct 46013354307991.80%2657.90%100.30%1811Precinct 46021431132792.73%976.78%70.49%0387Precinct 46041385114482.60%23516.97%60.43%0349										
Precinct 451154739071.30%14426.33%132.38%0154Precinct 451215813585.44%2314.56%00.00%031Precinct 46013354307991.80%2657.90%100.30%1811Precinct 46021431132792.73%976.78%70.49%0387Precinct 46041385114482.60%23516.97%60.43%0349										
Precincl 4512         158         135         85.44%         23         14.56%         0         0.00%         0         31           Precincl 4601         3354         3079         91.80%         265         7.90%         10         0.30%         1         811           Precinct 4602         1431         1327         92.73%         97         6.78%         7         0.49%         0         387           Precinct 4604         1385         1144         82.60%         235         16.97%         6         0.43%         0         349										
Precincl 4601         3354         3079         91.80%         265         7.90%         10         0.30%         1         811           Precinct 4602         1431         1327         92.73%         97         6.78%         7         0.49%         0         387           Precinct 4604         1385         1144         82.60%         235         16.97%         6         0.43%         0         349										
Precinct 4602         1431         1327         92.73%         97         6.78%         7         0.49%         0         387           Precinct 4604         1385         1144         82.60%         235         16.97%         6         0.43%         0         349										
Precinct 4604 1385 1144 82.60% 235 16.97% 6 0.43% 0 349						6.78%				
Precinct 4605         1412         1274         90.23%         135         9.56%         3         0.21%         0         424	Precinct 4604	1385				16.97%	6	0.43%	0	349
	Precinct 4605	1412	1274	90.23%	135	9.56%	3	0.21%	0	424


**Official Precinct Results** May 15, 2018 Primary Election - Multnomah County, Oregon All Precincts, All Districts, All ScanStations, Metro Council President, All Boxes Total Ballots Cast: 156090

Page: 2 of 2 2018-06-01 11:16:17 Released 6/4/2018

		N	letro Co	uncil F	Presider	t (Vote	for 1)		
Precinct	Tolal Voles	Lynn Pet	erson	Michae Langk		Write-ir	ו	Over Votes	Under Votes
Precinct 4606	2895	2534	87.53%	350	12.09%	11	0.38%	0	692
Precincl 4607	906	684	75.50%	214	23.62%	8	0.88%	0	313
Precinct 4608	345	261	75.65%	81	23.48%	3	0.87%	0	74
Precinct 4701	714	523	73.25%	191	26.75%	0	0.00%	0	205
Precinct 4702	215	154	71.63%	58	26.98%	3	1.40%	0	62
Precinct 4703	666	460	69.07%	204	30.63%	2	0,30%	0	184
Precinct 4704	1203	854	70.99%	341	28.35%	8	0.67%	0	352
Precinct 4705	1458	1107	75.93%	348	23.87%	3	0.21%	0	417
Precinct 4706	825	562	68.12%	255	30.91%	8	0.97%	0	234
Precinct 4707	457	347	75.93%	109	23.85%	1	0.22%	0	113
Precinct 4708	980	737	75.20%	237	24.18%	6	0.61%	0	266
Precinct 4709	509	346	67.98%	162	31.83%	1	0.20%	0	150
Precinct 4710	803	564	70.24%	233	29.02%	6	0.75%	0	221
Precinct 4801	334	235	70.36%	97	29.04%	2	0.60%	0	93
Precinct 4802	8	8	100.00%	0	0.00%	0	0.00%	0	1
Precinct 4803	1645	1339	81.40%	297	18.05%	9	0.55%	0	440
Precinct 4804	358	273	76.26%	85	23.74%	0	0.00%	0	82
Precinct 4805	186	139	74.73%	46	24.73%	1	0.54%	0	39
Precinct 4806	411	295	71.78%	111	27.01%	5	1.22%	0	119
Precinct 4807	671	485	72.28%	181	26.97%	5	0.75%	0	155
Precinct 4901	11	10	90.91%	1	9.09%	Ő	0.00%	0	4
Precinct 4902	5	3	60.00%	2	40.00%	Ō	0.00%	Ō	7
Precinct 4903	903	616	68.22%	285	31.56%	2	0.22%	0	282
Precinct 4904	1632	1044	63.97%	580	35.54%	8	0,49%	0	491
Precinct 4905	48	22	45,83%	26	54,17%	0	0.00%	0	25
Precinct 4906	228	136	59.65%	87	38.16%	5	2,19%	0	66
Precinct 4907	83	57	68,67%	26	31,33%	0	0,00%	0	26
Precinct 4908	442	276	62.44%	165	37,33%	1	0.23%	0	175
Precinct 4909	854	582	68.15%	269	31.50%	3	0.35%	0	262
Precinct 4910	708	500	70.62%	206	29.10%	2	0.28%	2	203
Precinct 4911	775	506	65.29%	264	34.06%	5	0.65%	0	230
Precinct 5001	665	459	69.02%	201	30,23%	5	0.75%	0	184
Precinct 5002	1325	858	64.75%	457	34.49%	10	0.75%	0	402
Precinct 5003	255	172	67.45%	82	32.16%	1	0.39%	Ó	58
Precinct 5004	1551	1059	68.28%	481	31.01%	11	0,71%	0	499
Precinct 5006	790	521	65.95%	264	33.42%	5	0.63%	0	242
Precinct 5007	731	488	66.76%	241	32.97%	2	0.27%	0	254
Precinct 5008	785	518	65.99%	265	33.76%	2	0.25%	0	266
Precinct 5009	187	128	68.45%	56	29.95%	3	1.60%	Ō	53
Precinct 5101	155	107	69.03%	46	29.68%	2	1.29%	Ō	35
Precinct 5102	939	651	69.33%	284	30.24%	4	0.43%	0	261
Precinct 5103	532	365	68.61%	166	31.20%	1	0.19%	ō	146
Precinct 5104	834	564	67.63%	261	31,29%	9	1.08%	õ	252
Precinct 5105	77	35	45.45%	42	54.55%	Ő	0.00%	õ	21
Precinct 5106	382	237	62.04%	142	37.17%	3	0.79%	õ	126
Precinct 5107	220	145	65.91%	75	34.09%	õ	0.00%	ŏ	95
Precinct 5202	103	62	60.19%	41	39.81%	ŏ	0.00%	ŏ	47
Precinct 5202	282	135	47.87%	145	51.42%	2	0.71%	ŏ	127
Precinct 5204	648	422	65.12%	222	34.26%	4	0.62%	ŏ	209
				17957	14.48%	549	0.44%	5	32112
Total	123973	105467	85.07%	1/90/	14.48%	049	0.44%	5	32112







# Certificate


I certify that the votes recorded on this abstract correctly summarize the tally of votes cast at the election indicated.

tim Moth

Tim Scott, Director of Elections Multhomah County, Oregon

Official Precinct Results May 15, 2018 Primary Election - Multnomah County, Oregon All Precincts, All Districts, All ScanStations, Metro Councilor, District 1, All Boxes Total Ballots Cast: 30038 Page: 1 of 1 2018-06-01 11:41:38 Released 6/4/2018

		Metro Co	ouncilor, Distr	ict 1 (Vot	e for 1)
Precinct	Total Votes	Shirley R Craddick	Write-in	Over Votes	Under Votes
Precinct 4409	7	7 100.00%	0 0,00%	0	10
Precinct 4510	414	409 98.79%	5 1.21%	õ	340
Precinct 4701	499	491 98.40%	8 1.60%	ō	420
Precinct 4703	463	458 98.92%	5 1.08%	Ō	387
Precinct 4704	857	847 98.83%	10 1.17%	0	698
Precinct 4706	589	579 98.30%	10 1.70%	0	470
Precinct 4708	694	679 97.84%	15 2.16%		552
Precinct 4709	347	342 98.56%	5 1.44%	0	312
Precinct 4710	575	566 98.43%	9 1.57%	0	449
Precinct 4805	146	146 100.00%	0 0.00%	0	79
Precinct 4806	277	273 98.56%	4 1.44%	0	253
Precinct 4901	8	8 100.00%	0 0.00%	0	7
Precinct 4902	6	6 100.00%	0 0.00%		6
Precinct 4903	725	715 98.62%	10 1.38%	0	460
Precinct 4904	1229	1215 98.86%	14 1.14%		894
Precinct 4905	29	29 100.00%	0 0.00%		44
Precinct 4906	190	185 97.37%	5 2.63%		104
Precinct 4907	63	63 100.00%	0 0.00%		46
Precinct 4908	327	327 100,00%	0 0.00%		290
Precinct 4909	676	668 98.82%	8 1.18%		440
Precinct 4910	530	523 98.68%	7 1.32%		383
Precinct 4911	593	584 98.48%	9 1.52%		412
Precinct 5001	530	518 97.74%	12 2.26%		319
Precincl 5002	1018	997 97.94%	21 2.06%		709
Precinct 5003	192	182 94.79%	10 5.21%		121
Precinct 5004	1158	1133 97.84%	25 2.16%		892
Precinct 5006	588	576 97.96%	12 2.04%		444
Precinct 5007	543	540 99.45%	3 0.55%		442
Precinct 5008	614	599 97.56%	15 2.44%		437
Precinct 5009	152	151 99.34%	1 0.66%		88 82
Precinct 5101	108	108 100.00%	0 0.00%		62 517
Precinct 5102	683	671 98.24%	12 1.76%		279
Precinct 5103	399	396 99.25% 610 97.76%	3 0.75% 14 2.24%		279 462
Precinct 5104	624				402
Precinct 5105	45 304	45 100.00% 301 99.01%	0 0.00% 3 0.99%		204
Precinct 5106	304 187	184 98.40%	3 1.60%		128
Precinct 5107 Precinct 5202	56	184 98.40% 56 100.00%	0 0.00%		94
Precinct 5202 Precinct 5203	173	169 97.69%	4 2.31%		236
Precinct 5203	464	456 98.28%	8 1.72%		393
	17082	16812 98.42%	270 1.58%		12956
Total	17002	10012 30.42%	270 1.30%	0	12000



# Certificate

I certify that the votes recorded on this abstract correctly summarize the tally of votes cast at the election indicated.

tuu hust

Tim Scott, Director of Elections Multhomah County, Oregon

			2018 Primary E Districts, All Scan		h County, Oregon Duncilor, District 2, A	All Boxes			Page: 1 of 1 2018-06-01 10:07:17 Released 6/4/2018
			Metro Co	uncilor, Distric	ct 2 (Vote for 1)		_		
Precinct	Total Votes	Carol Pauli	Joe Buck	Betty Dominguez	Christine Lewis	Write-in	Over Votes	Under Votes	
Precinct 3501	300	37 12.33%	104 34,67%	63 21.00%	95 31,67%	1 0.33%	0	65	

95

1027

39

91

74

5

1471

6

31.67%

27,27%

34.34%

42.39%

31.82%

27.51%

15.62%

32.20%

134 23.26%

63 21.00%

5 22.73%

28.26%

21.56%

31.25%

818 27.35%

72 25.17%

131 22.74%

1183 25,90%

26

58

10

<b>A</b> .
1000 A

276

2

5

23

42

34

3

422

22

92

286

576

269

32

4568

2991

Precinct 3801

Precinct 3802

Precinct 3804

Precinct 3805

Precinct 3806

Precinct 3807

Precinct 3808

Total

9.09%

9.23%

5.43%

8.04%

7.29%

9.38%

9.24%

12,64%

9

22

98

269

103

14

40.91%

23.91%

34.27%

46.70%

38.29%

43.75%

866 28,95%

1485 32.51%

## Certificate

I certify that the votes recorded on this abstract correctly summarize the tally of votes cast at the election indicated.

Jun moth

Tim Scott, Director of Elections Multnomah County, Oregon

0.33%

0.00%

0.13%

0.00%

0.70%

0.00%

0.00%

0.00%

0.15%

1

0

4

0

2

0

0

0

7

65

9

851

33

90

142

93

8

1291

0

0

2

Ò

0

0

0

0

2

1

...

Official Precinct Results
May 15, 2018 Primary Election - Multnomah County, Oregon
All Precincts, All Districts, All ScanStations, Metro Auditor, All Boxes
Total Ballots Cast: 156090

Page: 1 of 2 2018-06-01 10:54:51 Released 6/4/2018

		Metro	Aud	itor (Vo	te for 1)	
Precinct	Tolal Votes	Brian Evans	Write-i	n	Over Votes	Under Votes
Precinct 2701	123	121 98.37%	2	1.63%	0	142
Precincl 2702	163	163 100.00%	ō	0.00%	Ō	151
Precinct 3101	233	229 98.28%	4	1.72%	0	239
Precinct 3102	64	64 100.00%	0	0.00%	0	76
Precincl 3301	2058	2039 99.08%	19	0.92%	0	1697
Precinct 3303	639	636 99.53%	3	0.47%	0	554
Precinct 3304	117	116 99.15%	1	0.85%	0	115
Precinct 3501	204	202 99.02%	2	0.98%	0	161
Precinct 3502	1052	1049 99.71%	3	0.29%	0	927
Precinct 3602	1052	1041 98.95%	11	1.05%	0	916
Precinct 3603 Precinct 3604	1402 30	1382 98.57% 30 100.00%	20 0	1.43% 0.00%	0	1163 43
Precinct 3605	489	482 98.57%	7	1.43%	0	43 519
Precinct 3606	405	416 98.58%	6	1.42%	ŏ	344
Precinct 3607	1274	1262 99.06%	12	0.94%	õ	1208
Precinct 3608	1023	1014 99.12%		0.88%	ō	778
Precinct 3609	119	119 100.00%	ō	0,00%	Ō	112
Precinct 3610	789	783 99.24%	6	0.76%	Ó	739
Precinct 3611	1239	1228 99.11%	11	0.89%	0	1021
Precinct 3612	1139	1130 99,21%	9	0,79%	0	802
Precinct 3801	21	21 100.00%	0	0.00%	0	10
Precinct 3802	2045	2030 99.27%	15	0.73%	0	1799
Precinct 3803	1295	1290 99.61%	5	0.39%	0	1132
Precinct 3804	276	273 98.91%	3	1.09%	0	247
Precinct 3805	194	191 98.45%	3	1.55%	0	182
Precinct 3806	407	405 99.51%	2 4	0.49%	0	311
Precinct 3807 Precinct 3808	197 22	193 97.97% 22 100.00%	4	2.03% 0.00%	0	165 18
Precinct 4101	1912	1894 99.06%	18	0.00%	0	1793
Precinct 4102	849	836 98.47%	13	0.54 % 1.53%	0	861
Precinct 4103	852	841 98.71%	11	1.29%	ŏ	899
Precinct 4203	1493	1464 98.06%	29	1.94%	Ō	1574
Precinct 4204	1670	1647 98,62%	23	1,38%	Ō	1702
Precinct 4205	852	844 99.06%	8	0.94%	0	846
Precinct 4207	1004	989 98.51%	15	1.49%	0	1029
Precinct 4208	545	538 98.72%	7	1.28%	0	651
Precinct 4209	1323	1309 98.94%	<u>,</u> 14	1.06%	0	1235
Precinct 4210	1904	1880 98.74%	24	1.26%	0	1824
Precinct 4301	1633	1608 98.47%	25	1.53%	0	1692
Precinct 4302	1726	1701 98.55%	25	1.45%	0	1673
Precinct 4304 Precinct 4305	1633 1797	1615 98.90% 1779 99.00%	18 18	1.10% 1.00%	0	1503 1750
Precinct 4306	349	345 98.85%	4	1.15%	0	384
Precinct 4310	1633	1615 98.90%	18	1.10%	ŏ	1522
Precinct 4401	1670	1644 98.44%	26	1.56%	õ	1476
Precinct 4402	1753	1724 98.35%	29	1.65%	õ	1565
Precinct 4403	1504	1490 99.07%	14	0.93%	ō	1409
Precinct 4404	1693	1674 98.88%	19	1.12%	0	1547
Precinct 4409	343	336 97,96%	7	2.04%	0	316
Precinct 4501	2494	2468 98.96%	26	1.04%	0	2519
Precinct 4502	962	949 98.65%	13	1.35%	0	885
Precinct 4503	806	802 99.50%	4	0.50%	0	778
Precincl 4505	1533	1515 98.83%	18	1.17%	0	1524
Precinct 4506	620	614 99.03%	6	0.97%	0	573
Precinct 4508	695	682 98,13%	13	1.87%	0	672
Precinct 4509	415	407 98.07%	8	1.93%	0	367
Precinct 4510	423	417 98.58%	6	1.42%	0	331
Precinct 4511 Precinct 4512	365 109	349 95.62% 108 99.08%	16 1	4.38% 0.92%	0	336 80
Precinct 4512 Precinct 4601	2058	2041 99.17%	17	0.92%	0 0	80 2108
Precinct 4602	2058 944	938 99.36%	6	0.64%	0	874
Precinct 4602	925	910 98.38%	15	1.62%	õ	809
Precinct 4605	872	862 98.85%	10	1.15%	õ	964
			••		-	

Official Precinct Results May 15, 2018 Primary Election - Multnomah County, Oregon All Precincts, All Districts, All ScanStations, Metro Auditor, All Boxes Total Ballots Cast: 156090

Page: 2 of 2 2018-06-01 10:54:51 Released 6/4/2018

		M	etro Auditor (V	ote for 1)	
Precinct	Total Votes	Brian Evans	Write-in	Over Votes	Under Votes
Precinct 4606	1839	1802 97.99%	37 2.01%	0	1748
Precinct 4607	631	622 98.57%	9 1.43%	0	588
Precinct 4608	235	226 96.17%	9 3.83%	0	184
Precinct 4701	480	480 100.00%	0 0.00%	0	439
Precinct 4702	137	134 97.81%	3 2,19%	0	140
Precinct 4703	455	450 98.90%	5 1.10%	0	395
Precinct 4704	850	839 98.71%	11 1.29%	0	705
Precinct 4705	1057	1047 99.05%	10 0.95%	0	818
Precinct 4706	581	572 98.45%	9 1.55%	0	478
Precincl 4707	305	300 98.36%		0	265
Precinct 4708	684	671 98.10%	13 1.90%	0	562
Precinct 4709	348	344 98.85%	4 1.15%	0	311
Precinct 4710	563	555 98.58%		0	461
Precinct 4801	221	216 97.74%	5 2.26%	0	206
Precinct 4802	3	3 100.00%	0 0.00%	0	6
Precinct 4803	1116	1091 97.76%	25 2.24%	0	969
Precinct 4804	244	241 98.77%	3 1,23%	0	196
Precinct 4805	145	145 100.00%	0 0.00%	0	80
Precinct 4806	265	262 98.87%	3 1.13%	0	265
Precinct 4807	470	460 97.87%	10 2.13%	0	356
Precinct 4901	6	6 100.00%	0 0.00%	0	9
Precinct 4902	2	2 100.00%	0 0.00%	0	10
Precinct 4903	693	687 99.13%	6 0.87%	0	492
Precinct 4904	1204	1200 99.67%	4 0.33%	0	919
Precinct 4905	27	27 100.00%	0 0,00%	0	46
Precinct 4906	181	174 96.13%	7 3.87%	0	113
Precinct 4907	57	56 98.25%		0	52
Precinct 4908	320	318 99,38%	2 0.62%	0	297
Precinct 4909	660	656 99.39%	4 0.61%	0	456
Precinct 4910	516	513 99.42%	3 0.58%	0	397
Precinct 4911	577	569 98.61%	8 1.39%	0	428
Precinct 5001	511	505 98.83%	6 1.17%	0	338
Precinct 5002	993	979 98.59%	14 1.41%	0	734
Precinct 5003	178	171 96.07%	7 3,93%	0	135
Precinct 5004	1088	1075 98.81%	13 1.19%	0	962
Precinct 5006	574	570 99,30%	4 0.70%	0	458
Precinct 5007	533	531 99.62%	2 0.38%	0	452
Precinct 5008	591	586 99.15%	5 0.85%	0	460
Precinct 5009	149	146 97.99%		0	91
Precinct 5101	102	101 99.02%	1 0.98%	0	88
Precinct 5102	670	663 98.96%	7 1.04%	0	530
Precinct 5103	400	398 99.50%	2 0.50%	0	278
Precinct 5104	613	602 98,21%	11 1,79%	0	473
Precinct 5105	38	38 100.00%	0 0.00%	0	60
Precincl 5106	306	303 99.02%	3 0.98%	0	202
Precinct 5107	158	156 98.73%	, 2 1,27%	0	157
Precinct 5202	60	60 100.00%	0 0.00%	0	90
Precinct 5203	165	164 99.39%	1 0.61%	0	244
Precinct 5204	454	451 99.34%	3 0.66%	0	403
Total	81902	80933 98.82%	969 1.18%	0	74188
				-	

### Tolal



# Certificate

I certify that the votes recorded on this abstract correctly summarize the tally of votes cast at the election indicated.

T MA MAA

Tim Scott, Director of Elections Multhomah County, Oregon

Canvass Results	Clackamas County, Oregon	Official results
Official Electron Results	May 15, 2018 Primary Election	Registered Voters 20872 of 281200 = 28.76 %
Run Time 2:52 PM	5/15/2018	Precincts Reporting
Run Date 05/30/2018	Page 312 of 338	120 of 120 = 100.00 %

Metro Council President - NonPartisan - Vote for one

Precinct	riteria de la construcción de la co	Michael P. Langloy	Gast Volus V	เป็นชื่อพงให้รู	Doenous Doenous Doenous	Miscellageous Write Ios	Vote by Mail Ballots Cast	Total Ballots Cast	Registered Volers	TUMOUT Percentage
001	590	285	875	268	0	4	1147	1147	4599	24.94 %
002	\$54	214	768	179	<b>0</b>	4	951	951	4184	22,73 %
03 & 004	411	211	622	127	0	2	751	751	2895	25.94 %
005	543	297	840	237	, <b>0</b>	2	1079		5247	20.56 %
006	429	271	700	207	0	3	910	910	3298	27.59 %
007	429	189	618	193	0		814	814	3482	23.38 %
010	1	6	7	2	0	0	<b>9</b>	9	27	33.33 %
031	379	190	569	244	0	- 3 -	816	816	2752	29.65 %
032	380	164	544	276	0	3	823	823	2799	29,40 %
033	464	153	617	263	0	3	883	883	2764	31.95 %
051	601 546	157	758	174	0	2	934	934	3152	29.63 %
052 053	<b>546</b> 416	176 144	722 560	165 116	1	9	897 676	897 675	3349 2833	26.78 % 23.86 %
054 054	416 507	144	56U 658	118	0 0	0 4	821	821	2682	23.80 % 30.61 %
055	478	151	630 641	159	0	4	821 796	796	2082 2981	26.70 %
070	478	103	0	152	0	0	756 0	796 0	2981	0.00 %
D71	45	11	56	19	0 0	0	75	75	164	45.73 %
072	19	10	29	. 7	õ	0	36	36	115	31,30 %
073	29	6	35	10	0 0	ō	45	45	220	20.45 %
074 & 104	8	3	11	6	Õ	2	19	19		26.39 %
100	47	35	82	43	0	<del>-</del>	125	125	1 a 1 To a	28.03 %

16 of 30 Exhibit A to Resolution 18-4899

Canvass Results	Clackamas County, Oregon	<b>Official results</b>
Official Election Results	May 15, 2018 Primary Election	Registered Voters 80872 of 281200 = 28.76 %
Run Time	5/15/2018	Precincts Reporting
Run Date 05/30/2018	Page 313 of 338	120 of 120 = 100.00 %

Metro Council President - NonPartisan - Vote for one

Precinct	Man Peterson	Michāel P. Lāngley,	Cast Vores	Undervotes <del>ta ta</del>	Overvolusion	Miscellarieous Write-first a state of the second state of the seco	vole-by Mall Ballots Cast	Total Ballots Cest	Registered Voters	fundut Percentage
101	888	408	1296	643	0	6	1945	1945	7150	27.20 %
102	74	24	98	30	٥	0	128	128	774	16.54 %
103	S57	254	811	410	0	3	1224	1224	3791	32.29 %
105	165	100	265	144	0	0	409	409	1229	33.28 %
130	543	193	736	311	0	4	1051	1051	3104	33.86 %
131	593	185	778	303	0	9	1090	1090	3390	32.15 %
132	468	129	597	253	0	l	851	851	2731	31.16 %
133	925	218	1143	443	0	9	1595	1595	4048	39.40 %
134	588	132	720	282	0	1	1003	1003	2599	38.59 %
135	628	150	778	338	0	6	1122	1122	2900	38.69 %
151	713	144	857	218	·· 0 · ·	<b>3</b> ,∿	1078	1078	2818	38.25 %
152	782	150	932	215	٥	3	1150	1150	3158	36.42 %
153	541	114	655	174	0	2	831	831	2917	28.49 %
154	237	46	283	104	0	0	387	387	807	47.96 %
155	707	156	863	242		<b>. 2</b>	1107	1107	3490	31.72 %
156	686	182	868	267	0	0	1135	1135	3382	33.56 %
157	563	122	685	192	0	. 2	879	879		34.43 %
158	375	111	486	145	O	3	634	634	2214	28,64 %
159	855	173	1028	<b>2</b> 52	0	0	1280	1280	4103	31.20 %
160	98	27	125	41	D	1	167	167	485	34.43 %
201	579	180	759	214	0	2	975	975	40ू57	24.03 %

Canvass Results	Clackamas County, Oregon	Official results
Official Election Results	May 15, 2018 Primary Election	Registered Voters 80872 of 281200 = 28.76 %
Run Time 2:52 PM	5/15/2018	Precincts Reporting
Ruп Date 05/30/2018	Page 314 of 338	120 of 120 = 100.00 %

•

Metro Council President - NonPartisan - Vote for one

Precin <del>c</del> t	Lynn Peterson	Michael P. Langley .	Control of the second s	Undervates.	Overoites	Miscellaneous Write-Ins	Vote by Mail Ballots Cast	Total Ballots Cast	Registered Voters	Jumout Percentage
202	671	227	898	249	0	4	1151	1151	5285	21.78 %
203	652	212	864	350	0	0	1214	1214	: 2323	52,26 %
204	370	150	520	174	0	3	697	697	2867	24.31 %
251	0	0	0.	- 0	0	0	0.	Û	4	0.00 %
252	336	129	465	217	0	3	685	685	1997	34.30 %
280	277	·· 59 ·	336	106	<b>0</b>	. <b>.</b> 0	442	442	1566	28.22 %
281	318	96	414	123	0	2	539	539	1663	32.41 %
282	89	28	117	41	0	0	, 158	158	563	28,06 %
283	117	26	143	39	0	2	184	184	504	36.51 %
320	258	84	342	105	0	. <b>3</b>	450	450	1343	33.51 %
321	269	100	369	150	0	0	519	519	1804	28.77 %
400	197	135	332	126	0	0	458	్ 458	1517	30.19 %
401	136	136	272	74	1	0	347	347	1127	30.79 %
402	192	172	364	111	0	2	477	477	1552	30.73 %
403	198	123	321	116	0	3	440	440	1513	29.08 %
404	75	36	111	31	0	ΰO	142	142	563	25.22 %
405	98	105	203	60	0	0	263	263	917	28.68 %
406	36	30	66	22	0	0	88	88	304	28.95 %
410	267	115	382	120	0	0	502	502	1898	26.45 %
411	471	201	672	175	1	2	850	850	3560	23.88 %
412	271	144	415	121	D	0	536	536	2092	25.62 %

Canvass Results	Clackamas County, Oregon	Official results
Official Election Results	May 15, 2018 Primary Election	Registered Voters 80872 of 281200 = 28.76 %
Run Time 2:52 PM	5/15/2018	Presingts Reporting
Run Date 05/30/2018	Page 315 of 338	120 of 120 = 100.00 %

.

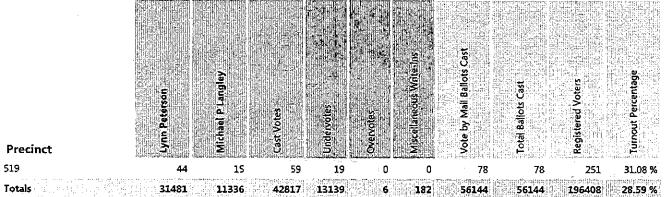
BULLET ALL DESCRIPTION OF THE ASSOCIATE STRUCTURE DESCRIPTION STRUCTURES STRUCTURE STRUCTURE STRUCTURE STRUCTURES STRUCTURE STRUCTURES STRUCTURES

Metro Council President - NonPartisan - Vote for one

	(ym) Peterson (ym) P	el P. Langley			lies and the second	anteous Write-Lins	vote 6y/Mail Ballors Cast	Total Ballots Cast	Registered Voters	t timol Secontage
Precinct	Lynn.	MichaelP	Cast Votes	Undel	Overv	Wise Service	Vole I	Total	Regist	
413	220	120	340	88	0	2	430	430	2790	15.41 %
414	102	65	167	44	0	0	211	211	874	24.14 %
415	17	20	37	· 3	0	0	40	40	156	25.64 %
416 & 417	504	218	722	187	0	1	910	910	4261	21.36 %
418	592	225	817	243	с. <b>О</b> ,	3	1063	1063	5547	19.16 %
419	159	58	217	57	٥	2	276	276	917	30.10 %
420	97	40	137	30	0	l	168	168	808	20.79 %
421	566	233	7 <del>99</del>	230	0	6	1035	1035	3209	32.25 %
422	602	217	819	212	Ø	2	1033	1033	S356	19.29 %
423	4	2	6	1	٥	0	7	7	27	25.93 %
500	739	269	1008	224	0	13	1245	1245	4124	30.19 %
501	887	165	1052	187	1	4	1244	1244	3837	32.42 %
502	908	282	1190	261	1	10	1462	1462	4514	32.39 %
503	737	325	1062	251	1	1	1315	1315	3997	32,90 %
504	404	184	588	105	D	1	694	694	3013	23.03 %
505	389	152	541	119	0	1	561	661	2141	30.87 %
506	416	197	613	155	0	6	774	774	3146	24.60 %
510 & 511	122	76	198	46	0	0	244	244	875	27.89 %
512	158	93	251	66	0	0	317	317	1219	26.00 %
515	75	38	113	33	0	1	147	147	618	23.79 %

Canvass Results	Clackamas County, Oregon	Official results
Official Election Results	May 15, 2018 Primary Election	Registered Voters 80872 of 281200 = 28.76 %
Run Time	5/15/2018	Precincts Reporting
Run Date 05/30/2018	Page 316 of 338	120 of 120 = 100.00 %

Metro Council President - NonPartisan - Vote for one



CERTIFIED COPY OF THE ORIGINAL SHERRY HALL, COUNTY CLERK BY:

١

Canvass Results	Clackamas County, Oregon	Official results
Official Election Results	May 15, 2018 Primary Election	Registered Voters 80872 of 281200 = 28.76 %
Run Time 2:52 PM	5/15/2018	Precincts Reporting
Run Date 05/30/2018	Page 317 of 338	120 of 120 = 100.00 %

-

.

Metro Auditor - NonPartisan - Vote for one

Precinct	Brion Example 1 and 1	Cast Votes	Undervotet	Overvoites	Miscellaneous Writevins	Vote by Mail Ballots Cast	Total Bailots Cast	Registered Voters	Tumout Percentage
001	633	633	508	ວ່	6	1147	1147	4599	24.94 %
002	556	556	389	, O	. 6	<b>951</b>	951	4184	22.73 %
003 & 004	449	449	300	0	2	751	751	2895	25.94 %
005	654	654	<b>420</b> :	0	5	1079	1079	5247	20.56 %
006	504	504	397	0	9	910	910	3298	27.59 %
007	463	463	344	0	7	814	814	3482	23.38 %
010	1	1	8	0	0	9	9	27	33.33 %
031	437	437	372	<b>0</b>	7	816	816	2752	29.65 %
032	375	375	441	0	7	823	823	2799	29.40 %
033	457	457	420	0	6	883	883	2764	31.95 %
051	530	530	392	0	12	934	934	3152	29.63 %
052	493	493	38 <del>9</del>	⊡ <sub>12</sub> , <b>Ö</b> 2	15	897	897	3349	26.78 %
053	403	403	269	0	4	676	676	2833	23,86 %
054	492	492	325 <sup>°</sup>	D	4	821	821	2682	30.61 %
055	466	466	322	0	8	796	. 796	2981	26.70 %
070	0	0	0	0	0	· ···: , <b>0</b> ,		<b>. 5</b>	0.00 %
071	38	38	37	0	0	75	75	164	45.73 %
072	18	18	18	0	0	36	36	115	31.30 %
073	20	20	25	0	0	45	45	220	20.45 %
074 & 104	9	9	10	0	0	19	19	72	26.39 %
100	60	60	65	0	0	125	125	446	28.03 %

21 of 30 Exhibit A to Resolution 18-4899

Canvass Results	Clackamas County, Oregon	Official results
Official Election Results	May 15, 2018 Primary Election	Registered Voters 80872 of 281200 = 28.76 %
Run Time	5/15/2018	Precincts Reporting
Run Date 05/30/2018	Page 318 of 338	120 of 120 = 100.09 %

Metro Auditor - NonPartisan - Vote for one

Precinct	Brian Events Brian Events	Gast Voies	Underwoles 24	A Construction of the cons	Missellangous write ins	Vote by Mail Ballors Cast	Tota Sallots Cast	Registered Votes are	Purmout Percentage
101	976	976	960	0	9	1945	1945	7150	27.20 %
102	76	76	52	0	0	128	128	774	16.54 %
103	587	587	632	Ö	5	1224	1224	3791	32.29 %
105	193	193	215	0	1	409	409	1229	33,28 %
130	564	554	483	0	_# <b>4</b>	1051	1051	3104	33,86 %
131	617	617	460	0	13	1090	1090	3390	32,15 %
132	458	458	388	0	5	851	851	2731	31.16 %
133	841	841	73 <del>9</del>	0	15	1595	1595	4048	39.40 %
134	515	S15	486	0	2	1003	1003	2599	38.59 %
135	588	588	529	0	5	1122	1122	2900	38.69 %
151	602	602	471	0	5	1078	1078	2818	38.25 %
152	681	<del>6</del> 81	468	Q	l	1150	1150	3158	36.42 %
153	503	503	322	0	6	831	831	2917	28.49 %
154	245	246	139	0	2	387	387	807	47.96 %
155	655	655	449	0	3	1107	1107	3490	31.72 %
156	616	616	518	0	1	1135	1135	3382	33.56 %
157	495	495	379	0 :	5	879	879	2553	34.43 %
158	360	360	273	0	1	634	634	2214	28.64 %
159	768	768	508	0	- 4	1280	1280	4103	31.20 %
160	79	79	86	0	2	167	167	485	34.43 %
201	623	623	348	0	4	975	975	4057	24.03 %

Canvass Results	Clackamas County, Oregon	Official results
Official Election Results	May 15, 2018 Primary Election	Registered Voters 80872 of 281200 = 28.76 %
Run Time 2:52 PM	5/15/2018	Precincts Reporting
Run Date 05/30/2018	Page 319 of 338	120 of 120 = 100.00 %

----

Metro Auditor - NonPartisan - Vote for one

Precinct	Bijani Evans	Cast Votes	Undervotes	Overwites	Miscellaneous Write Ins.	Vote by Mail Ballots Cast	Total Ballots Cast	Registered Volces II - 1990	Tumout Percendage
202	726	726	420	٥	5	1151	1151	5285	21.78 %
203	731	731	482	0	1	1214	1214	2323	52.26 %
204	413	413	280	0	4	697	697	2867	24.31 %
251	0	0	Q	0	0	0	0	4	0.00 %
252	376	376	305	0	4	685	685	1997	34.30 %
280	256	256	185	0	1	442	442	1566	28.22 %
281	321	321	215	0	3	539	539	1663	32.41 %
282	92	92	66	0	0	158	158		28,06 %
283	78	78	105	0	1	184	184	504	36.51 %
320	245	245	205	0	0	450	450	1343	33.51 %
321	268	268	250	0	1	519	519	1804	28.77 %
400	217	217	241		0	458	458	· · · · · ·	30.19 %
401	164	164	180	0	3	347	347	1127	30.79 %
402	216	216	256	0	5	8 1.2. <b>7.6</b>	477	1552	30.73 %
403	197	197	240	0	3	440	440	1513	29.08 %
404	80	80	62	<mark>.</mark> 0.		142	142	563	25.22 %
405	125	125	135	0	3	263	263	917	28.68 %
406	40	40	48	0		88	88	304	28,95 %
410	287	287	211	0	4	502	502	1898	26.45 %
411	474	474	372	1	3	850	850	3560	23,88 %
412	311	311	224	Ŭ	1	536	536	2092	25.62 %

Canvass Results	Clackamas County, Oregon	<b>Official results</b>
Official Election Results	May 15, 2018 Primary Election	Registered Voters 80872 of 281200 = 28.76 %
Run Time 2552 PM	5/15/2018	Precincts Reporting
Run Date 05/30/2018	Page 320 of 338	120 of 120 = 100.00 %


Metro Auditor - NonPartisan - Vote for one

,

413 255 255 171 0 4 430 2790	15.41 %
414 111 111 97 0 3 211 211 874	24.14 %
415 19 19 21 0 0 40 40 156	25.64 %
416 & 417         527         527         378         0         5         910         910         4261	21.36 %
418 610 610 445 0 8 1063 1063 5547	19_16 %
419 162 162 114 0 0 276 276 917	30.10 %
420 97 97 70 0 1 168 808	20,79 %
421 603 603 426 0 6 1035 1035 3209	32.25 %
422 647 647 379 0 7 1033 1033 5356	19.29 %
423 3 3 4 0 0 7 7 27	25.93 %
500 673 673 557 0 15 1245 1245 4124	30.19 %
501 757 757 477 0 10 1244 1244 3837	32.42 %
502 821 821 628 0 13 1462 1462 4514	32.39 %
503 730 730 575 0 10 1315 1315 3997	32.90 %
504 416 416 271 0 7 694 694 3013	23.03 %
505 395 395 263 0 3 661 661 2141	30.87 %
506 434 434 330 0 10 774 774 3146	24.60 %
510 & 511 139 139 105 0 0 244 244 875	27.89 %
512 171 171 145 0 1 317 317 1219	26,00 %
515 91 91 55 0 1 147 147 618	23.79%

Canvass Results	Clackamas County, Oregon	Official results
Official Election Results	May 15, 2018 Primary Election	Registered Voters 80872 of 281200 = 28,76 %
Run Time 2:52 PM	5/15/2018	Precincts Reporting
Run Date 05/30/2018	Page 320 of 338	120 of 120 = 100,00 %

Metro Auditor - NonPartisan - Vote for one



519

CERTIFIED COPY OF THE ORIGINAL SHERRY HALL, COUNTY CLERK

BY: \_\_\_

25 of 30 Exhibit A to Resolution 18-4899

Canvass Results	Clackamas County, Oregon	Official results
Official Election Results	May 15, 2018 Primary Election	Registered Voters 80872 of 281200 = 28,76 %
Run Time 2:52 PM	5/15/2018	Precincts Reporting
Run Date 05/30/2018	Page 321 of 338	120 of 120 = 100.00 %

Metro Councilor, District 1 - NonPartisan - Vote for one

10100 CONTRACTOR CONTRACTOR MEDICAL INCOMENDATION OF A DESCRIPTION OF A DE

	radick in the second				Miscellaneous-WriteJins	Votë by Mail Ballots Cast	Cast 	Volers	centage
	Shirley R Craddick	Cast Votes	ndervotes	Overvates	scellaneo	te by Ma	Total Ballots Cast	Registered Voters	Turnout Percentage
Precinct	5	S.	5	6	Σ.		<b>°</b>	<b>8</b> )	2 (d. 1
074 & 104	7	7	12	0	0	19	19	72	26,39 %
100	0	0	D	0	0	O	0	0	0.00 %
101	35	35	66	0	2	103	103	297	34.68 %
102	4	4	4	0	0	8	8	50	16.00 %
103	D	0	0	0	0	0	0	1	0.00 %
105	٥	0	0	O	0	0	0	0	0.00 %
400	219	219	234	0	4	457	457	1511	30.24 %
401	163	163	177	0	<sup>∺</sup> 7	347	347	1127	30.79 %
402	208	208	259	D	5	472	472	1536	30.73 %
403	210	210	228	D	2	440	440	1513	29.08 %
404	83	83	59	0	0	142	142	563	25.22 %
405	126	126	134	0	S 2 <b>3</b> ∃ 5	263	263	917	28.68 %
406	36	36	50	0	2	88	88	304	28.95 %
412	315	315	220	0	0	535	535	2086	25,65 %
414	57	57	55	0	3	115	115	414	27.78 %
Totals	1463	1463	1498	Q	28	2989	2989	10391	28.77 %

CERTIFIED COPY OF THE ORIGINAL SHERRY HALL, COUNTY CLERK BY: <u>Howy</u> Holl

Canvass Results	Clackamas County, Oregon	
Official Election Results	May 15, 2018 Primary Election	80872 of 281200 = 28,76 %
Run Time	5/15/2018	Precincts Reporting
Run Date 05/30/2018	Page 322 of 338	120 of 120 = 100.00 %

Metro Councilor, District 2 - NonPartisan - Vote for one

Precinct	Cool Pauli	IJOOBBUCK	Betty Dominguez	Christine Lewis	Cast Votes	Under the second se	Overotes:	Miscellaneous Write: Ins	Vote, by Mail Baloos Cast	ijotel Balois Cost	Registered Voters	Idmuot Percentage
001	263	259	145	193	860	282	0	5	1147	1147	4599	24.94 %
002	221	214	155	157	747	194	2	8	951	951	4184	22.73 %
003 & 004	196	159	132	118	605	140	2	4	751	751	2895	25.94 %
005	222	278	154	168	822	254	:: <b>1</b> ,,	2	1079	1079	5247	20.56 %
006	212	208	111	148	679	226	D	5	910	910	3298	27.59 %
007	171	175	122	127	595	218	0	1,	814	814	3482	23.38 %
010	3	1	0	3	7	2	0	0	9	9	27	33.33 %
031	128	178	103	. 147	556	255	1	4	816	816	2752	29.65 %
032	105	169	129	136	540	281	0	2	823	823	2799	29.40 %
033	164	194	125	117	600	281	0	2	883	883	2764	31.95 %
051	102	176	268	192	738	192	2	2	934	934	3152	29.63 %
052	108	198	212	190	708	179	0	10	897	897	3349	26.78 %
053	105	147	162	134	548	127	0	1	676	676	2833	23.86 %
054	99	141	208	197	645	171	- <b>2</b>	3	821	821	2682	30.61 %
055	104	157	187	175	623	172	0	1	796	796	2981	26.70 %
070	0	0	0	. 0	0	0	. 0	0	0	0	5	0.00 %
071	6	18	23	10	57	. 18	0	0	75	75	164	45.73 %
072	6	5	8	10	29	7	0	0	36	36	115	31.30 %
073	7	8	7	11	33	11	1	0	45	45	220	20.45 %
100	18	33	11	15	77	48	D	0	125	125	446	28.03 %
101	238	471	232	256	1197	641	1	3	1842	1842	6853	26.88 %

Canvass Results	Clackamas County, Oregon	Official results
Official Election Results	May 15, 2018 Primary Election	Registered Voters 80872 of 281200 = 28.76 %
Run Time 2:52 PM	5/15/2018	Precincts Reporting
Run Date 05/30/2018	Page 323 of 338	120 of 120 = 100.00 %

L.

Metro Councilor, District 2 - NonPartisan - Vote for one

Precinct	Canol Paulo Canol Paulo Canol Paulo	Job Burkt	Betty Dominguez	Childthe Lewis - 2012 - 2012 - 2012 - 2012 - 2012 - 2012 - 2012 - 2012 - 2012 - 2012 - 2012 - 2012 - 2012 - 2012 - 2012 - 2012 - 2012 - 2012 - 2012	Cash Voles			Miscellineous Water is	Vole by Malt Ballots Cast	lotal Ballots Cast	Registered Voters	Jumout Percentage
102	.18	28	20	28	94	26	0	0	120	120	724	16.57 %
103	152	326	151	150	779	438	2	5	1224	1224	3790	32.30 %
105	· 51	97	71	49	268	140	Ó	Ĺ	409	409	1229	33.28 %
130	141	302	106	175	724	320	4	3	1051	1051	3104	33.86 %
131	132	301	122	210	765	314	1	10	1090	1090	3390	32.15 %
132	105	250	78	158	591	255	Ż	3	851	851	2731	31.16 %
133	199	436	188	299	1122	456	6	11	1595	1595	4048	39.40 %
134	123	265	112	215	715	287	0	1,	1003	1003	2599	38,59 %
135	156	345	125	154	780	337	1	4	1122	1122	2900	38.69 %
151	111	550	107	118	886	180	8	4	1078	1078	2818	38,25 %
152	101	569	147	136	953	192	3	2	1150	1150	3158	36,42 %
153	86	377	82	130	675	151	3	2	831	831	2917	28.49 %
154	36	159	·48	39	282	105	0	0	387	387	807	47.96 %
155	91	622	124	123	960	140	5	2	1107	1107	3490	31.72 %
156	103	566	129	105	903	227	1	ः <u>स</u>	1135	1135	3382	33.56 %
157	91	454	79	100	724	153	1	1	879	879	2553	34,43 %
158	48	323	72	57	500	127	4	3	634	634	2214	28.64 %
159	112	630	159	1 <b>5</b> 5	1056	214	6	4	1280	1280	4103	3120 %
160	15	80	15	21	131	35	0	Ĩ	167	167	485	34.43 %
280	38	164	58	86	346	95	1	. 0	442	442	1566	28.22 %
281	58	218	77	75	428	110	0	i j	539	539	1663	32.41 %

28 of 30 Exhibit A to Resolution 18-4899

Canvass Results	Clackamas County, Oregon	Official results
Official Election Results	May 15, 2018 Primary Election	Registered Voters 80872 of 281200 = 28.76 %
Run Time	5/15/2018	Precincts Reporting
Run Date 05/30/2018	Page 324 of 338	120 of 120 = 100.00 %.

Metro Councilor, District 2 - NonPartisan - Vote for one

Precinct	Garol Paul	Joe Buck	Betty/Dominguez	CChristine Lewis	Cast Votes	Undervotes	Overvotes	Miscellaneous Write Ins	Vote by Mail Ballors Cast	Total Ballots Cast	Registered Voters	Turnout Percentage
282	20	44	22	25	111	47	C	0	158	158	563	28.06 %
283	14	72	33	22	141	41	C	2	184	184	504	36:51 %
320	64	161	51	80	356	91	C	з	450	450	1343	33.51 %
321	75	151	60	77	363	154	0	2	519	519	1804	28.77 %
400	0	0	0	0	0	1	0	0	1	1	б	16.67 %
402	3	0	l	0	4	1	, <b>0</b>	0	÷ 5	5	16	31.25 %
410	62	125	88	98	373	126	0	3	502	502	1898	26.45 %
411	154	211	146	139	650	196		2	850	850	3560	23.88 %
412	0	0	1	0	1	0	0	0	1	1	6	16.67 %
413	83	119	7,7 :	56	335	95	0	0	430	430	2790	15.41 %
414	12	31	13	17	73	23	0	Û	96	96	460	20.87 %
415	14.,	13	4 :	S	36	4	0	0	40	.40	156	25,64 %
416 & 417	156	216	160	154	686	219	0	5	910	910	4261	21.36 %
418	150	244	212	201	807	251	1	4	1063	1063	5547	19.16 %
419	54	76	60	30	220	55	0	1	276	276	917	30.10 %
420	15	35	44	42	136	31	0	<b>I</b>	168	168	808	20.79 %
421	155	228	173	21.9	775	250	1	9	1035	1035	3209	32.25 %
422	141	231	222	224	818	204	3	8	1033	1033	5356	19.29 %
423	2	٥	1	3	6	1	0	0	7	7	27	25.93 %
500	205	264	281	240	990	246	<b>O</b>	9	1245	1245	4124	30.19 %
501	134	233	424	<b>22</b> 3	1014	215	5	10	1244	1244	3837	32.42 %

Canvass Results	Clackamas County, Oregon	Official results
Official Election Results	May 15, 2018 Primary Election	Registered Voters 80872 of 26120D = 28.76 %
Run Time 2:52 PM	5/15/2018	Precincts Reporting
Run Date 05/30/2018	Page 325 of 338	120 of 120 ≈ 100.00 %

Metro Councilor, District 2 - NonPartisan - Vote for one

Precinct	Carol Paul	Joe Buck The second	Betty Dominguez	Christine Lewis	Cast Voles in the second s	underweise 	Dreprotest	Miscellaneous,Write-Ins	vote by Mail Ballots Cast	otal Ballots Cast	Registered Voters	(throwthereastic and the second se
502	200	317	310	331	1158	299	10200139 680 1	4	1462	1462	4514	32.39 %
503	226	300	249	268	1043	269	2	1	1315	1315	3997	32.90 %
504	105	189	122	141	557	129	0	8	694	694	3013	23.03 %
505	95	168	132	140	535	123	0	3	661	661	2141	30.87 %
506	127	187	127	136	577	187	2	8	774	774	3146	24.60 %
510 & 511	67	60	31	36	194	50	0	0	244	<b>Z</b> 44	875	27.89 %
512	75	75	23	65	238	78	0	- <b>1</b>	317	317	1219	26.00 %
515	25	38	19	33	115	31	D	1	147	147	618	23.79 %
<b>519</b>	22	11	12	13	58	20	0	0	78	78	251	31.08 %
Totals	6901	14050	7662	8105	36718	11438	77	200	48433	48433	69484	28.58 %

CERTIFIED COPY OF THE ORIGINAL SHERRY HALL, COUNTY CLERK

BY: Strang fell



Elections Division • Tim Scott, Director

ORS 255.295 provides for the district election authority to canvass the official abstract of votes cast for members of the district board and to cause the election officer to issue certificates of election to the winners.

Please read carefully and complete this form. Using the enclosed envelope, return the form promptly so certificates of election may be mailed to the newly elected board members.

The district election authority for Metro, in accordance with ORS 255.295, has canvassed the abstract of votes cast on May 15, 2018 for members of the district board.

It has been determined those persons having received the highest number of votes are qualified and the election officer of Multhomah County is hereby instructed to issue certificates of election to said persons. (Any exceptions are noted below.)

Date

Signature of district election authority

1040 SE Morrison St. • Portland, Oregon 97214 • Phone: 503.988.3720 • www.mcelections.org



Agenda Item No. 3.2

### Consideration of the Council Meeting Minutes for June 14, 2018

Consent Agenda

Metro Council Meeting Thursday, June 21, 2018 Metro Regional Center, Council Chamber

Agenda Item No. 4.1

**Resolution No. 18-4889**, For the Purpose of Amending the FY 2017-18 Budget and Appropriations Schedule and FY 2017-18 Through FY 2021-22 Capital Improvement Plan to Provide for a Change in Operations

Resolutions

Metro Council Meeting Thursday, June 21, 2018 Metro Regional Center, Council Chamber

### BEFORE THE METRO COUNCIL

)

)

)

)

)

FOR THE PURPOSE OF AMENDING THE FY 2017-18 BUDGET AND APPROPRIATIONS SCHEDULE AND FY 2017-18 THROUGH FY 2021-22 CAPITAL IMPROVEMENT PLAN TO PROVIDE FOR A CHANGE IN OPERATIONS RESOLUTION NO 18-4889 Introduced by Martha Bennett, Chief Operating Officer, with the concurrence of Council President Tom Hughes

WHEREAS, the Metro Council has reviewed and considered the need to increase appropriations within the FY 2017-18 Budget; and

WHEREAS, Metro Code chapter 2.02.040 requires Metro Council approval to add any new position to the budget; and

WHEREAS, the need for the increase of appropriations has been justified; and

WHEREAS, adequate funds exist for other identified needs; and

WHEREAS, ORS 294.463(1) provides for transfers of appropriations within a fund, including transfers from contingency that do not exceed 15 percent of a fund's appropriations, if such transfers are authorized by official resolution or ordinance of the governing body, and

WHEREAS, ORS 294.463(3) provides for transfers of appropriations or of appropriations and a like amount of budget resources between funds of the municipal corporation when authorized by an official resolution or ordinance of the governing body stating the need for the transfer, and

WHEREAS, ORS 294.338(2) allows an increase in appropriations due to specific purpose grants or gifts when authorized by an official resolution or ordinance of the governing body stating the need for the recognition., now, therefore

BE IT RESOLVED,

- 1. That the FY 2017-18 Budget and Schedule of Appropriations are hereby amended as shown in the column entitled "Revision" of Exhibit A to this Resolution for the purpose of recognizing new grants, transferring funds from contingency and providing for increased appropriations.
- 2. That the FY 2017-18 through FY 2021-22 Capital Improvement Plan is hereby amended accordingly.

ADOPTED by the Metro Council this 21<sup>st</sup> day of June, 2018.

APPROVED AS TO FORM:

Tom Hughes, Council President

Alison Kean, Metro Attorney

### Mid-Year Amendment to FY 2017-18 Capital Project Detail

# Portland'5 Centers for the Arts

Attachment 1

Resolution 18-4889

New? Y/N	Project ID	Project Title	GL Acct	Fund ID	Dept ID	Est. End Date	2018	2019	2020	2021	2022	Source/s of Funding (Carry Fwd, Grant, etc.)	Other Project Comments
N	8R204	ASCH elevators - front of house	526100	554	58999	8/31/2018	240,000	60,000				move budget from FY 2018-19	
Ν	8R205	ASCH elevators - back of house	526100	554	58999	8/31/2018	320,000	80,000				move budget from FY 2018-19	
Ν	8R155	Keller electrical	526100	554	58999	6/30/2019	300,000	300,000				move budget from FY 2018-19	
N	85110	Point of Sale	575000	554	58999	12/31/2018	172,000					decrease in F&B costs	

### Mid-Year Amendment to FY 2017-18 Capital Project Detail

# Oregon Zoo Asset Management Fund

Attachment 2

Resolution 18-4889

								Revis	ed Project B	Source/s of			
New?	Project			Fund	Dept	Est. End						Funding (Carry Fwd, Grant,	Other Project
Y/N	ID	Project Title	GL Acct	ID	ID	Date	2018	2019	2020	2021	2022	etc.)	Comments
Y		AfriCafe restroom renovation	526100	326	27000	6/30/2018	115,000						
N		TBD ZOO R&R Projects	varies	326	27000	6/30/2018	71,973						

### Exhibit A Resolution 18-4889 Schedule of Appropriations

	Current Appropriation	Revision	<b>Revised</b> Appropriation
GENERAL FUND			
Council	4,870,875	10,000	4,880,875
Office of the Auditor	751,334	-	751,334
Office of Metro Attorney	2,602,771	-	2,602,771
Information Services	5,527,411		5,527,411
Communications	1,933,422	-	1,933,422
Finance and Regulatory Services	5,499,377	-	5,499,377
Human Resources	3,061,714	-	3,061,714
Property and Environmental Services	2,798,484	-	2,798,484
Parks and Nature	11,724,456	-	11,724,456
Planning and Development Department	16,599,483	375,000	16,974,483
Research Center	4,523,501	-	4,523,501
Special Appropriations	4,329,429	-	4,329,429
Non-Departmental			
Debt Service	2,011,850	-	2,011,850
Interfund Transfers	17,721,136		17,721,136
Contingency	1,369,028	(10,000)	1,359,028
Total Appropriations Unappropriated Balance	85,324,271 28,642,989	375,000	85,699,271 28,642,989
Total Fund Requirements	\$113,967,260	\$375,000	\$114,342,260
MERC FUND			
MERC	73,744,642	1,080,000	74,824,642
Non-Departmental			
Interfund Transfers	5,830,412		5,830,412
Contingency	54,801,238	(1,080,000)	53,721,238
Total Appropriations	134,376,292		134,376,292
Total Fund Requirements	\$134,376,292	\$0	\$134,376,292
OREGON ZOO OPERATING FUND			
Visitor Venues - Oregon Zoo	36,597,364	603,811	37,201,175
Non-Departmental			
Interfund Transfers	4,646,724		4,646,724
Contingency	1,074,189	(603,811)	470,378
Total Appropriations	42,318,277	-	42,318,277
Total Fund Requirements	\$42,318,277	\$0	\$42,318,277
Total Appropriations	564,066,135	375,000	564,441,135
Total Unappropriated Balance	83,051,096		83,051,096
TOTAL BUDGET	\$647,117,231	\$375,000	\$647,492,231

All Other Appropriations Remain as Previously Adopted

### STAFF REPORT

# FOR THE PURPOSE OF AMENDING THE FY 2017-18 BUDGET AND APPROPRIATIONS SCHEDULE AND FY 2017-18 THROUGH FY 2021-22 CAPITAL IMPROVEMENT PLAN TO PROVIDE FOR A CHANGE IN OPERATIONS

Date: June 21, 2018

Presented by: Lisa Houghton 503-797-1829

#### BACKGROUND

The following amendments have been proposed for Council review and action:

#### Rose Festival Float

Councilor Dirksen is requesting \$10,000 from the Council Opportunity Account in the General Fund contingency to support the creation of a mini-float so Metro can participate in the 2018 Rose Festival Grand Floral Parade. This amount would cover costs associated with the creation and maintenance of a mini-float including materials for decoration, entry fees for the float, and other costs associated with construction and storage.

For more than 100 years, the Grand Floral Parade has been a beloved Portland and Oregonian tradition. The parade draws hundreds of thousands of cheering viewers of every age, along a 4.2 mile route that winds through city streets and across the river. The Rose Festival Organization offers a mini-float program that allows individuals, groups and organizations to participate in the parade at a smaller scale and cost.

Metro's participation in the Grand Floral Parade will provide an opportunity to educate the broader community about Metro as an organization and our work. Utilizing a float in the Grand Floral Parade will allow Metro to connect with individuals in our region that might not typically be exposed to Metro communications in a new and exciting way. Furthermore, some of the infrastructure purchased to create this float can be used for future Grand Floral Parades or other parades.

This action requests a \$10,000 transfer from the Council Opportunity Account in the General Fund contingency.

#### Zoo Concerts

The Oregon Zoo Guest Services Division has confirmed the 2018 Summer Concert lineup. Historically, there have been two concerts scheduled in June as reflected in the original budget. This summer the promoter was able to confirm five concerts: Ziggy Marley, Violent Femmes, Indigo Girls, Trampled by Turtles and Deer Tick, and Belle & Sebastian with Japanese Breakfast. This amendment requests additional appropriations to account for the costs associated with the additional concerts.

This action requests a \$603,811 transfer from the Zoo Operating Fund contingency.

#### Federal Grants

The Planning & Development Department recently received two additional federal grants (Brownfields and SWEDS) that were not anticipated when the current budget was developed. The Brownfields grant provides funding to Metro to develop and conduct cleanup planning and community involvement activities for Brownfields sites along the McLoughlin Boulevard corridor. The Southwest Corridor

Equitable Development Strategy (SWEDS) grant provides funding to Metro to produce an equitable development strategy for the Southwest Corridor, where a light rail project is being planned.

This action requests the recognition of a \$375,000 in Federal grant revenues and provides additional associated appropriations authority.

### Box Office Costs

Portland'5 Centers for the Arts box office costs related to Hamilton ticket sales were more than expected due to price level of tickets. Ticket prices, set by the presenter, Broadway Across America, were not known at the time of the fiscal year 2017-18 budget development. The higher ticket prices also resulted in increased box office revenues.

This action requests a \$220,000 transfer from the Portland'5 Center for the Arts Fund contingency.

### Portland'5 Centers for the Arts Capital Improvement Plan Changes

The following Capital Improvement projects require revision as follows:

- The Point of Sale (POS) total project budget requests an increase from \$130,000 to \$172,000. Pacificwild and the MERC venues have been working towards a solution to replace the end-of-life point of sale (POS) software, upgrade to portable devices and implement PCI compliance. During planning PacificWild identified high priority locations for additional devices at Portland'5. These additional devices will have additional cost, requiring an increase to the total project budget. However, the costs will be covered by PacificWild's existing budget for capital items, so no change in appropriation is necessary.
- The Arlene Schnitzer Concert Hall (ASCH) Elevators project requests an increase from \$0 to \$560,000. The ASCH back of house and front of house elevator project will begin this summer when the ASCH is dark for the shell replacement. It was initially planned for the project to start in July, but due to availability on the schedule it will begin in June. The bulk of the costs are for materials which will now be incurred in FY 2017-18. There is no change to the overall project budget, this amendment only shifts the budget from FY 2018-19 to FY 2017-18.
- The Keller electrical infrastructure update project requests an increase from \$0 to \$300,000. The project is scheduled to occur in FY 2018-19. To ensure installation prior to the busy spring season at the Keller, some equipment must be purchased this fiscal year. This amendment requests a timing change to shift a portion of the budget to FY 2017-18.

This action requests \$860,000 transfer from the Portland'5 Center for the Arts contingency. Attachment 1 outlines the Capital Project changes requested.

#### Oregon Zoo Capital Improvement Plan Changes

The following Capital Improvement project requires revision as follows:

The AfriCafe Restroom renovation project, originally scheduled for fiscal year 2019-20, will be rescheduled to the current year due to recently noted evidence of mold. This revision will not increase current year appropriations but will instead move \$115,000 from amounts budgeted for other projects under \$100,000.

This action does not impact appropriations. Attachment 2 outlines the Capital Project changes requested.

### ANALYSIS/INFORMATION

- 1. **Known Opposition**: None known.
- 2. Legal Antecedents: ORS 294.463(1) provides for transfers of appropriations within a fund, including transfers from contingency that do not exceed 15 percent of a fund's appropriation, if such transfers are authorized by official resolution or ordinance of the governing body. ORS 294.463(3) provides for transfers of appropriations or of appropriations and a like amount of budget resources between funds of the municipal corporation when authorized by an official resolution or ordinance of the governing body stating the need for the transfer. ORS 294.338(2) allows an increase in appropriations due to specific purpose grants or gifts when authorized by an official resolution or ordinance of the governing body stating the need for the recognition. Metro code chapter 2.02.040 requires the Metro Council to approve the addition of any position to the budget. Metro's adopted financial policies require any project exceeding \$100,000 or an existing CIP project increasing greater than 20 percent to receive Council approval.
- 3. Anticipated Effects: This action provides for changes in operations as described above and provides additional appropriations authority.
- 4. Budget Impacts: This action has the following impacts on the FY 2017-18 budget:
- Provides \$10,000 to Council through a transfer from Council Opportunity Account in the General Fund contingency.
- Provides \$603,811 to Oregon Zoo Guest Services through a transfer from the Oregon Zoo Operating Fund contingency.
- Recognizes \$375,000 of specific purpose grants and provides additional associated appropriations authority in the General Fund Planning and Development department.
- Provided \$220,000 to the Portland'5 Centers for the Arts operations through a transfer from the Portland'5 Centers for the Arts Fund contingency
- Provides \$860,000 to the Portland'5 Centers for the Arts through a transfer from the Portland'5 Centers for the Arts Fund contingency and amends the FY 2021-22 Capital Improvement Plan.
- Amends the FY 2017-18 through FY 2021-22 Capital Improvement Plan for projects at the Oregon Zoo.

### **RECOMMENDED ACTION**

The Chief Operating Office recommends adoption of this Resolution.

Agenda Item No. 4.2

**Resolution No. 18-4878,** For the Purpose of Adopting the Capital Improvement Plan for Fiscal Years 2018-19 Through 2022-23 and Readopting Metro's Financial Policies

Resolutions

Metro Council Meeting Thursday, June 21, 2018 Metro Regional Center, Council Chamber

### BEFORE THE METRO COUNCIL

FOR THE PURPOSE OF ADOPTING THE)RESOLUTION NO. 18-4878CAPITAL IMPROVEMENT PLAN FOR FISCAL)Introduced by Martha Bennett, ChiefYEARS 2018-19 THROUGH 2022-23 AND)Operating Officer, in concurrence withRE-ADOPTING METRO'S FINANCIAL POLICIES)Council President Tom Hughes

WHEREAS, Metro recognizes the need to prepare a long-range plan estimating the timing, scale and cost of its major capital projects and equipment purchases; and

WHEREAS, Metro's Chief Operating Officer has directed the preparation of a Capital Improvement Plan for fiscal years 2018-19 through 2022-23 that projects Metro's major capital spending needs over the next five years;

WHEREAS, the Metro Council has reviewed the FY 2018-19 through FY 2022-23 Capital Improvement Plan; and

WHEREAS, the Metro Council has conducted a public hearing on the FY 2018-19 budget including the FY 2018-19 through FY 2022-23 Capital Improvement Plan; and

WHEREAS, the Metro Council annually reviews and readopts its Comprehensive Financial Policies including the Capital Asset Management Policies and Debt Management Policies; now therefore

BE IT RESOLVED that the Metro Council hereby authorizes the following:

1. That the FY 2018-19 through FY 2022-23 Capital Improvement Plan (CIP), summarized in Exhibit A, is hereby adopted.

2. That the FY 2018-19 capital projects from the FY 2018-19 through FY 2022-23 Capital Improvement Plan be included and appropriated in the FY 2018-19 budget.

3. That the Comprehensive Financial Polices, including the Capital Asset Management Policies, included as Exhibit B to this Resolution, are re-adopted and will be published in the FY 2018-19 budget.

ADOPTED by the Metro Council this 21st day of June 2018.

Tom Hughes, Metro Council President

Approved as to Form:

Alison R. Kean, Metro Attorney

	ID	FY 2018-19	FY 2019-20	FY 2020-21	FY 2021-22	FY 2022-23	Total
EXPO FUND					-		
VOIP Phone System Upgrade	65701B	198,000	-	-	-	-	198,000
TOTAL IS - EXPO FUND		\$198,000	\$0	\$0	\$0	\$0	\$198,000
GENERAL FUND							
Payroll Project Phase II	I1501E	165,000	-	-	-	-	165,000
Honey Badger Horizon 3	13002E	150,000	-	-	-	-	150,000
TOTAL IS - GENERAL FUND		\$315,000	\$0	\$0	\$0	\$0	\$315,000
INFORMATION SVCS R&R SUBFUND							
IS R&R < \$100K	Various	4,973	47,090	42,204	72,374	-	166,641
IMS - Network Management	65200	284,394	248,622	353,503	177,872	158,098	1,222,489
Netapp 3050 (Alex) File Server	ISTBD01	275,000	-	-	-	-	275,000
Website - R&R	ISTBD02	264,113	-	-	-	-	264,113
PeopleSoft LMS	11001E	215,141	-	-	-	-	215,141
PeopleSoft Upgrades	01521	108,758	-	-	-	-	108,758
PeopleSoft Supplier Contract Management Module	65612A	100,000	-	-	-	-	100,000
Printer Consolidation - Acquisition	65110	36,726	9,800	37,400	35,200	-	119,126
KRONOS Timeclocks	65630B	31,084	31,516	31,000	32,000	-	125,600
MRC Wiring Plant (twisted cooper and fiber)	ISTBD03	-	190,236	-	-	-	190,236
PeopleSoft Upgrade	65612	-	150,191	-	156,258	-	306,449
RLI Training Software	01524	-	57,639	-	60,863	-	118,502
Council Chamber Broadcast Video	01326	-	-	180,000	-	-	180,000
Palo Alto Firewall (2)	ISTBD04	-	-	120,285	-	-	120,285
TOTAL IS - INFORMATION SVCS R&R SUBFUND		\$1,320,189	\$735,094	\$764,392	\$534,567	\$158,098	\$3,512,340
METRO REG CENTER R&R SUBFUND							
VOIP Phone System Upgrade Phase II	65701C	185,749	-	-	-	-	185,749
VOIP Phone System Upgrade	65701B	46,802	-	-	-	-	46,802
TOTAL IS - METRO REG CENTER R&R SUBFUND		\$232,551	\$0	\$0	\$0	\$0	\$232,551
NEW CAPITAL SUB-FUND							
PeopleSoft Supplier Contract Management Module	65612A	400,000	-	-	-	-	400,000
PeopleSoft Benefits Module	I1002E	150,000	-	-	-	-	150,000
PCI-Network Remediation	01570	100,000	-	-	-	-	100,000
TOTAL IS - NEW CAPITAL SUB-FUND		\$650,000	\$0	\$0	\$0	\$0	\$650,000

CIP Project Summary by Funding Source for Fiscal Year 2019

PARKS OPERATIONS R&R SUBFUND							
VOIP Phone System Upgrade Phase II	65701C	20,475	-	-	-	-	20,475
TOTAL IS - PARKS OPERATIONS R&R SUBFUND		\$20,475	\$0	\$0	\$0	\$0	\$20,475
PORTLAND'5 CENTERS FOR THE ARTS FUND							
VOIP Phone System Upgrade	65701B	110,000	-	-	-	-	110,000
TOTAL IS - PORTLAND'5 CENTERS FOR THE ARTS FUND		\$110,000	\$0	\$0	\$0	\$0	\$110,000
TOTAL IS (20 Projects)		\$2,846,215	\$735,094	\$764,392	\$534,567	\$158,098	\$5,038,366
Major Funding Sources		FY 2018-19	FY 2019-20	FY 2020-21	FY 2021-22	FY 2022-23	Total
Fund Balance - Reserve for one-time expenditures		965,000	-	-	-	-	965,000
Fund Balance - Renewal & Replacement		1,628,189	735,094	764,392	534,567	158,098	3,820,340
Fund Balance - Metro Reg Center R&R Subfund		232,551	-	-	-	-	232,551
Fund Balance - Parks Operations R&R Subfund		20,475	-	-	-	-	20,475
IS DEPARTMENT TOTAL:		\$2,846,215	\$735,094	\$764,392	\$534,567	\$158,098	\$5,038,366

Department: PARKS							
	ID	FY 2018-19	FY 2019-20	FY 2020-21	FY 2021-22	FY 2022-23	Total
GENERAL FUND							
N. Columbia Slough Bridge	BA011	75,000	-	-	-	-	75,000
Levy Terramet Database Improvement	LS010	55,000	55,000	-	-	-	110,000
TOTAL PARKS - GENERAL FUND		\$130,000	\$55,000	\$0	\$0	\$0	\$185,000
GLENDOVEER GOLF COURSE SUBFUND							
Glendoveer Facility Condition Assessment	GF121	75,000	-	-	72,000	-	147,000
Glendoveer Equipment	GF154	50,000	50,000	50,000	50,000	50,000	250,000
TOTAL PARKS - GLENDOVEER GOLF COURSE SUBFUND		\$125,000	\$50,000	\$50,000	\$122,000	\$50,000	\$397,000
NATURAL AREAS FUND							
Natural Areas Acquisition	TEMP98	7,500,000	7,500,000	-	-	-	15,000,000
Marine Drive Trail	BA020	1,050,000	-	1,250,000	-	-	2,300,000
Chehalem Ridge Comp Plan	LA110	750,000	1,870,000	-	-	-	2,620,000
Columbia Blvd Bridge Crossing	BA010	600,000	3,221,000	-	-	-	3,821,000
Tigard: Fanno Creek Trail	BA040	550,000	-	-	-	-	550,000
Gabbert Hill Access Improvements	LA200	350,000	2,330,000	-	-	550,000	3,230,000
River Island Restoration	BA030	228,000	50,000	-	-	-	278,000
Levy Terramet Database Improvement	LS010	100,000	100,000	100,000	100,000	-	400,000
TOTAL PARKS - NATURAL AREAS FUND		\$11,128,000	\$15,071,000	\$1,350,000	\$100,000	\$550,000	\$28,199,000
PARKS AND NATURAL AREAS LOCAL OPTION LEVY FUND							
Parks Levy Projects < \$100K	Various	420,000	50,000	30,000	45,000	-	545,000
Oxbow Welcome Center	L1005	1,914,351	-	-	-	-	1,914,351
Newell Creek Canyon Nature Park	LA250	1,550,000	-	-	500,000	-	2,050,000
Richardson Creek Restoration Project	LR031	950,000	50,000	-	-	-	1,000,000
Habitat Restoration	PKSTBD51	877,350	2,273,280	2,378,390	2,383,707	-	7,912,727
Core Stewardship	LR900	716,800	734,003	751,619	769,658	-	2,972,080
North Tualatin Mountains Nature Park	LA120	700,000	1,028,000	-	-	400,000	2,128,000
Ambleside Aquatic Restoration	LR1602	550,000	-	-	-	-	550,000
Oxbow Park Stream Restoration	LR240	472,650	15,000	-	-	-	487,650
Borland Infrastructure Phase 2	LR751	325,000	-	-	-	-	325,000
Killin Wetland Access/Site Evaluation	LA300	313,339	-	-	-	-	313,339
Levy: East Council Creek	LA121	150,000	700,000	-	-	-	850,000
3 New Trucks for Park Ops	PKSTBD36	130,000	-	-	-	-	130,000

Chinook: Floats & Gangway	PCK001	105,987	-	750,000	-	-	855,987
ADA Improvements at Park Properties	PKSTBD32	100,000	100,000	100,000	100,000	100,000	500,000
Levy Terramet Database Improvement	LS010	100,000	100,000	100,000	100,000	-	400,000
Blue Lake Curry Space Plan & Furniture Replacement	PKSTBD35	100,000	100,000	-	-	-	200,000
Blue Lake Curry Security Improvements	PKSTBD33	100,000	-	-	-	-	100,000
Grant Butte Nature Park	PKSTBD43	50,000	50,000	-	-	-	100,000
Smith and Bybee Wetlands Water Management	LR403	50,000	50,000	-	-	-	100,000
Blue Lake Infrastructure Improvements - Water System	LI212	-	100,000	-	-	-	100,000
Chehalem Ridge Comp Plan	LA110	-	-	-	-	3,830,000	3,830,000
TOTAL PARKS - PARKS AND NATURAL AREAS LOCAL OPTION LEVY FUND		\$9,675,477	\$5,350,283	\$4,110,009	\$3,898,365	\$4,330,000	\$27,364,134
PARKS CAPITAL SUB-FUND							
Trails: St Johns Prairie	PTR001	150,000	900,000	-	-	-	1,050,000
TOTAL PARKS - PARKS CAPITAL SUB-FUND		\$150,000	\$900,000	\$0	\$0	\$0	\$1,050,000
PARKS OPERATIONS R&R SUBFUND							
Parks R&R Projects < \$100k	Various	193,080	67,700	20,000	154,450	52,500	487,730
Fleet : PARKS	70001P	292,628	131,405	76,615	722,526	268,714	1,491,888
Chinook Landing Improvements	PCK002	100,000	419,000	-	-	2,000,000	2,519,000
Oxbow: Trail System Assessment	POX004	100,000	-	-	-	-	100,000
Blue Lake Park Outdoor Playset	PBL004	62,500	-	-	-	1,000,000	1,062,500
Blue Lake: Fencing	PBL002	45,851	65,000	-	-	-	110,851
Blue Lake Infrastructure Improvements - Water System	LI212	-	48,500	-	-	-	48,500
Cemetery Paving Projects	PKSTBD11	-	-	-	-	240,000	240,000
TOTAL PARKS - PARKS OPERATIONS R&R SUBFUND		\$794,059	\$731,605	\$96,615	\$876,976	\$3,561,214	\$6,060,469
SMITH AND BYBEE WETLANDS FUND							
N. Columbia Slough Bridge	BA011	75,000	-	-	-	-	75,000
Smith and Bybee Wetlands Water Management	LR403	50,000	50,000	-	-	-	100,000
TOTAL PARKS - SMITH AND BYBEE WETLANDS FUND		\$125,000	\$50,000	\$0	\$0	\$0	\$175,000
WILLAMETTE FALLS CAPITAL SUB-FUND							
WF Construction	WF013	7,000,000	2,000,000	2,000,000	2,000,000	-	13,000,000
Willamette Falls Riverwalk	WF010	1,000,000	58,896	-	-	-	1,058,896
TOTAL PARKS - WILLAMETTE FALLS CAPITAL SUB-FUND		\$8,000,000	\$2,058,896	\$2,000,000	\$2,000,000	\$0	\$14,058,896
TOTAL PARKS (39 Projects)		\$30,127,536	\$24,266,784	\$7,606,624	\$6,997,341	\$8,491,214	\$77,489,499

	FY 2018-19	FY 2019-20	FY 2020-21	FY 2021-22	FY 2022-23	Total
Fund Balance - General Fund	130,000	55,000	-	-	-	185,000
Fund Balance - Glendoveer Golf Course Subfund	125,000	50,000	50,000	122,000	50,000	397,000
Fund Balance - Parks Capital	150,000	900,000	-	-	-	1,050,000
Fund Balance - Parks Renewal & Replacement Subfund	794,059	731,605	96,615	876,976	3,561,214	6,060,469
Fund Balance - Smith and Bybee Wetlands Fund	125,000	50,000	-	-	-	175,000
Fund Balance - Willamette Falls Capital Sub-Fund	1,000,000	58,896	-	500,000	-	1,558,896
G. O. Bonds - Natural Areas	11,128,000	13,290,489	1,350,000	100,000	550,000	26,418,489
Local Option Levy Fund	8,894,490	5,350,283	4,110,009	3,898,365	4,330,000	26,583,147
Grants / Funding From Other Agencies	7,780,987	3,780,511	2,000,000	1,500,000	-	15,061,498
PARKS DEPARTMENT TOTAL:	\$30,127,536	\$24,266,784	\$7,606,624	\$6,997,341	\$8,491,214	\$77,489,499

Department: PES							
	ID	FY 2018-19	FY 2019-20	FY 2020-21	FY 2021-22	FY 2022-23	Total
GENERAL FUND							
MRC Fire Stoppage	01332	203,275	-	-	-	-	203,275
TOTAL PES - GENERAL FUND		\$203,275	\$0	\$0	\$0	\$0	\$203,275
METRO REG CENTER R&R SUBFUND							
MRC: HVAC and BAS Upgrades	MRC001	3,941,234	-	-	-	-	3,941,234
MRC Roof Rplcmnt-Phase 2	01320A	2,430,344	-	-	-	-	2,430,344
MRC Bldg Envlp Rprs-Phase 2	01325A	717,000	-	-	-	-	717,000
MRC Daycare Improvements	MRC003	200,000	-	-	-	-	200,000
MRC Security System	01503	90,000	-	-	-	-	90,000
MRC Wayfinding	PSTBD025	50,000	100,000	-	-	-	150,000
Table 6 Tenant Improvements	MRC002	49,302	-	-	-	-	49,302
MRC IS System Upgrades	PSTBD029	-	300,000	-	-	-	300,000
MRC Concrete Repairs	PSTBD004	-	100,000	400,000	-	-	500,000
MRC Kitchen, Bathroom and ADA Upgrades	PSTBD030	-	100,000	100,000	100,000	100,000	400,000
Fleet: MRC	70001M	-	51,409	30,655	31,853	106,867	220,784
MRC Elevator Modernization	PSTBD006	-	-	600,000	600,000	600,000	1,800,000
MRC Irving Garage Concrete and Steel	PSTBD011	-	-	600,000	600,000	-	1,200,000
MRC Lighting Upgrades	PSTBD031	-	-	-	150,000	550,000	700,000
MRC Plaza Drainage	PSTBD032	-	-	-	140,000	560,000	700,000
TOTAL PES - METRO REG CENTER R&R SUBFUND		\$7,477,880	\$651,409	\$1,730,655	\$1,621,853	\$1,916,867	\$13,398,664
NEW CAPITAL SUB-FUND							
MRC Furniture Reconfiguration	MRC005	-	700,000	350,000	900,000	650,000	2,600,000
MRC Undergound Garage Entrance	PSTBD026	-	250,000	-	-	-	250,000
MRC Emergency Generator	MRC004	-	140,000	560,000	-	-	700,000
MRC Central UPS System	PSTBD023	-	50,000	200,000	-	-	250,000
MRC Lobby Security Improvements	PSTBD028	-	-	350,000	-	-	350,000
TOTAL PES - NEW CAPITAL SUB-FUND		\$0	\$1,140,000	\$1,460,000	\$900,000	\$650,000	\$4,150,000
SOLID WASTE GENERAL ACCOUNT							
MSS Land Addition	SWTBD08	3,000,000	-	-	-	-	3,000,000
New Facility CRC Design	SWTBD18	150,000	1,000,000	500,000	500,000	350,000	2,500,000
MCS HHW - Widen Exit Road	SWTBD17	100,000	-	-	-	-	100,000
Metro Paint Processing Room Expansion	SWTBD16	50,000	300,000	1,150,000	-	-	1,500,000

Exhibit A Resolution 18-4878

MCS Bay 4 Improvements for Organics	SWTBD15	-	250,000	1,250,000	-	-	1,500,000
New Facility CRC Construction	SWTBD19	-	-	-	8,750,000	8,750,000	17,500,000
TOTAL PES - SOLID WASTE GENERAL ACCOUNT		\$3,300,000	\$1,550,000	\$2,900,000	\$9,250,000	\$9,100,000	\$26,100,000
SOLID WASTE LANDFILL CLOSURE							
SJLF Flare Replacement	77002	740,000	-	-	-	-	740,000
St. Johns Landfill - Remediation	76995	100,000	300,000	-	-	-	400,000
TOTAL PES - SOLID WASTE LANDFILL CLOSURE		\$840,000	\$300,000	\$0	\$0	\$0	\$1,140,000
SOLID WASTE RENEWAL AND REPLACEMENT							
Metro South: Compactor #1	SMS001	2,600,800	-	-	-	-	2,600,800
Metro Central - Compactor #3	SWTBD04	1,800,000	-	-	-	-	1,800,000
Metro South - Compactor #2	SWTBD06	1,800,000	-	-	-	-	1,800,000
MSS Transfer Scale Replacement	SWTBD20	500,000	-	-	-	-	500,000
MSS Exterior Renovations	SMS003	400,000	-	-	-	-	400,000
Crusher Can / Aerosol Crusher - MSS	77126	200,000	-	-	-	-	200,000
MCS Gate Replacement	SWTBD21	100,000	-	-	-	-	100,000
Metro Central - Annual Concrete Repair	77125	75,000	75,000	75,000	75,000	75,000	375,000
Fleet: Solid Waste	70001S	71,900	124,900	58,150	115,100	129,500	499,550
MSS Annual Concrete Maintenance	77124	50,000	50,000	50,000	50,000	50,000	250,000
Metro Central - Conveyor #1	SWTBD05	-	750,000	-	-	-	750,000
Platform Scale MCS-B	SWTBD03	-	300,000	-	-	-	300,000
SW Branding & Signage	SWTBD22	-	200,000	200,000	-	-	400,000
MCS Exterior Renovations	SWTBD14	-	100,000	400,000	-	-	500,000
Metro Central - Conveyor #3	SWTBD07	-	-	500,000	-	-	500,000
Metro South Bays - 1&2 Ventilations System	76836	-	-	200,000	-	-	200,000
Platform Scale MSS #2	SWTBD02	-	-	-	300,000	-	300,000
Pond Reconstruction and Clean-Up	SWTBD23	-	-	-	150,000	-	150,000
TOTAL PES - SOLID WASTE RENEWAL AND REPLACEMENT		\$7,597,700	\$1,599,900	\$1,483,150	\$690,100	\$254,500	\$11,625,350
TOTAL PES (47 Projects)		\$19,418,855	\$5,241,309	\$7,573,805	\$12,461,953	\$11,921,367	\$56,617,289

	FY 2018-19	FY 2019-20	FY 2020-21	FY 2021-22	FY 2022-23	Total
Fund Balance - General Fund	203,275	-	-	-	-	203,275
Fund Balance - Metro Reg Center R&R Subfund	3,415,880	51,409	30,655	31,853	106,867	3,636,664
Fund Balance - Solid Waste Landfill Closure	840,000	300,000	-	-	-	1,140,000
Fund Balance - Solid Waste Renewal and Replacement	7,597,700	1,599,900	1,483,150	690,100	254,500	11,625,350
Fund Balance - Solid Waste General Account	3,300,000	1,550,000	2,900,000	9,250,000	9,100,000	26,100,000
Full faith and Credit Bon - MRC Bond	2,101,000	1,740,000	3,160,000	2,490,000	2,460,000	11,951,000
Interfund Loan - SW to MRC	1,961,000	-	-	-	-	1,961,000
PES DEPARTMENT TOTAL:	\$19,418,855	\$5,241,309	\$7,573,805	\$12,461,953	\$11,921,367	\$56,617,289

Department: EXPO							
	ID	FY 2018-19	FY 2019-20	FY 2020-21	FY 2021-22	FY 2022-23	Total
EXPO FUND		FT 2018-19	FT 2015-20	F1 2020-21	FT 2021-22	F1 2022-23	Total
Expo Capital Projects < \$100K	Various	102,000	100,000	75,000	75,000	75,000	427,000
Expo - Hall C Refurbishment	8R172	300,000	,	-	-	-	300,000
Expo - Lower Parking Lot 1 Improvements	8N072	200,000	-	-	-	-	200,000
Expo Show Net Rplc	8R211	165,000	-	-	-	-	165,000
Expo - Security Cameras / Access Controls	8R212	157,138	10,000	66,500	50,000	150,000	433,638
Expo - Lighting Control review and install - Halls ABCDE	8R169	150,000	-	-	-	-	150,000
Expo - Hall C Roof Recoat	8R227	125,000	-	-	-	-	125,000
Expo - Parking Lot Asphalt Maintenance / Replacement	8R040	60,000	62,000	64,500	67,080	69,763	323,343
Expo - UP4 New Storage Building	8N079	40,000	250,000	-	-	-	290,000
Expo - Expo Website Update	8R229	40,000	100,000	-	-	-	140,000
Expo - Facility Wide Door review / install / security	8R230	20,000	150,000	-	-	-	170,000
Expo - Hall A Carpet and Paint	8R231	10,000	90,000	-	-	-	100,000
Expo - Halls ABC Interior and Exterior Paint (R&R)	EXTBD12	-	120,000	120,000	-	-	240,000
Expo - Hall D Storage Office Conversion	EXTBD18	-	35,000	300,000	-	-	335,000
Expo - Hall D Kitchen Office Conversion	EXTBD17	-	20,000	300,000	-	-	320,000
· Electronic Reader Board Upgrade	EXTBD59	-	-	100,000	-	-	100,000
Expo - Facility Wide Overhead Door review / install	EXTBD28	-	-	35,000	250,000	-	285,000
Expo - Parking Lot Improvements	EXTBD50	-	-	-	700,000	-	700,000
Expo - Hall D&E HVAC	EXTBD60	-	-	-	135,000	-	135,000
Expo - Hall E Flat Roofs	EXTBD53	-	-	-	35,000	750,000	785,000
TOTAL EXPO - EXPO FUND		\$1,369,138	\$937,000	\$1,061,000	\$1,312,080	\$1,044,763	\$5,723,981
TOTAL EXPO (20 Projects)		\$1,369,138	\$937,000	\$1,061,000	\$1,312,080	\$1,044,763	\$5,723,981

	FY 2018-19	FY 2019-20	FY 2020-21	FY 2021-22	FY 2022-23	Total
TLT Pooled Capital	1,269,138	917,000	661,000	1,312,080	1,044,763	5,203,981
Interfund Ioan/Other - Capital Contribution - Food & Beverage	-	20,000	400,000	-	-	420,000
Interfund loan/Other - Other Contributions	100,000	-	-	-	-	100,000
EXPO DEPARTMENT TOTAL:	\$1,369,138	\$937,000	\$1,061,000	\$1,312,080	\$1,044,763	\$5,723,981

Image: Part and the set of the s	Department: PCPA							
Yatu Schuter Orchestra Schll Report Schuter Orchestra Schll Report PSAHH loofYatu VantonStatu <br< th=""><th></th><th>ID</th><th>FY 2018-19</th><th>FY 2019-20</th><th>FY 2020-21</th><th>FY 2021-22</th><th>FY 2022-23</th><th>Total</th></br<>		ID	FY 2018-19	FY 2019-20	FY 2020-21	FY 2021-22	FY 2022-23	Total
Shahzer Orchestra Shell Replacement1,840001,840001,040001,040001,0400019 AHH ford881291,010001,02001.01.02,33000KA Generator Yuel Storage88121350001.01.01.035000PS AKCH Flore Anisharsthur Urg Jahr88121350001.01.01.035000PS AKCH Flore Anisharsthur Urg Jahr88121300001.01.01.035000PS AKCH Flore Anisharsthur Urg Jahr88121300001.01.01.035000PS AKCH Flore Anisharsthur Urg Jahr88121175,0001.01.01.01.01.0PS AKCH Flore Anisharsthur Urg Jahr88121175,0001.0	PORTLAND'S CENTERS FOR THE ARTS FUND							
PAHN Red1,17,0001,228,0002,33,000Keller Ediral Infravrucur UpdateR8155S60,000<	P'5 Capital Projects < \$100K	Various	140,000	50,000	257,000	75,000	75,000	597,000
Keller Electrical Infrastructure UpdateRR155550,000··<	Schnitzer Orchestra Shell Replacement	8R092	1,845,000	-	-	-	-	1,845,000
KacherotoriusSR214S30000··· <th< td=""><td>P5 AHH Roof</td><td>8R179</td><td>1,107,000</td><td>1,228,000</td><td>-</td><td>-</td><td>-</td><td>2,335,000</td></th<>	P5 AHH Roof	8R179	1,107,000	1,228,000	-	-	-	2,335,000
PASCH Roof DrainsRR21SS20000 <td>Keller Electrical Infrastructure Update</td> <td>8R155</td> <td>550,000</td> <td>-</td> <td>-</td> <td>-</td> <td>-</td> <td>550,000</td>	Keller Electrical Infrastructure Update	8R155	550,000	-	-	-	-	550,000
Neumark Main Speakers88.128200,000···	KA Generator Fuel Storage	8R214	350,000	-	-	-	-	350,000
PASCH Piano Replacement8821620000	P5 ASCH Roof Drains	8R215	250,000	-	-	-	-	250,000
P5 Art Barl/obby P5 Ortable Concession KiosksB8218175,000175,000P5 Art Barl/obs Links85105175,000175,000P5 Art Barl/obs Links88177175,000175,000Newmark Piano Replacement8810710000100,000Keller Fall8810710000100,000P5 ArtHir/ASch/Keller Abs. signage881200000880,00085200P5 AtHir/ASch/Keller Abs. signage881230,00050,00095,000450,000P5 AtHir/ASch/Keller Abs. signage881230,00050,000450,000P5 AtHir/ASch/Keller Abs. signage881230,00050,000450,000P5 AtHir/ASch/Keller Abs. signage975005700,000450,000ACH Concession rebuildP578076600,00350,000ASCH Conling System ReplacementP57807400,000350,000ASCH Conling System ReplacementP578071,200,000350,000ASCH Conling System ReplacementP578071,200,000350,000ASCH Conling System ReplacementP578071,200,000 <td>Newmark Main Speakers</td> <td>8R128</td> <td>200,000</td> <td>-</td> <td>-</td> <td>-</td> <td>-</td> <td>200,000</td>	Newmark Main Speakers	8R128	200,000	-	-	-	-	200,000
P5 Portable Concession Klosks85105175,000175,000P5 ASCH Chamber Lighting88177175,000175,000Newmark Pieno Replacement88127150,000150,000ASCH Cooling Airflow Study - D&E88127100,000100,000P5 ASCH Broadway and Park Marquees88219100,000800,000800,000P5 ASCH Broadway and Park Marquees8812230,00050,00095,000800,000P5 ASCH Broadway and Park Marquees8812230,00050,00095,000800,000P5 ASCH Broadway and Park Marquees8812230,00050,00060,000,000P5 ASCH Broadway and Park Marquees9812225,00050,00060,000,000P5 ASCH Broadway and Park MarqueesP57B2760,000,00060,000,000P5 ASCH Broadway and Park MarqueesP57B2733,00033,000,000	P5 ASCH Piano Replacement	8R216	200,000	-	-	-	-	200,000
P5 ASH Chamber Lighting87177175,000175,000Newmark Piano Replacement88207150,000 <td>P5 Art Bar/Lobby furniture replacement</td> <td>8R218</td> <td>175,000</td> <td>-</td> <td>-</td> <td>-</td> <td>-</td> <td>175,000</td>	P5 Art Bar/Lobby furniture replacement	8R218	175,000	-	-	-	-	175,000
Newmark Piane ReplacementRR21715,000·········15,000ASCH Cooling Airflow Study - D&E88075100,000·········100,000Keller Fall Arrest88,219100,000············100,000PS ASCH Broadway and Park Marquees88,220S0,000800,000·········850,000PS AHH/ASCH /Keller ADA signage88,18230,000S0,00095,000·········705,000PS AHH Stage door are are build88,18225,000············700,000ASCH Orchestra concession rebuildPSTBD7···············600,000ASCH Broadway and Park MarqueesPSTBD7···············600,000ASCH Broadway and Park MarqueesPSTBD7··················600,000ASCH Broadway and Park MarqueesPSTBD7··· </td <td>P5 Portable Concession Kiosks</td> <td>85105</td> <td>175,000</td> <td>-</td> <td>-</td> <td>-</td> <td>-</td> <td>175,000</td>	P5 Portable Concession Kiosks	85105	175,000	-	-	-	-	175,000
ASCH Cooling Airflow Study - D&E	P5 ASCH Chamber Lighting	8R177	175,000	-	-	-	-	175,000
Hereit         88219         100,00               P5 ASCH Broadway and Park Marquees         88220         50,000         800,000	Newmark Piano Replacement	8R217	150,000	-	-	-	-	150,000
P5 ASCH Broadway and Park Marquees         88220         50,000         800,000	ASCH Cooling Airflow Study - D&E	8N075	100,000	-	-	-	-	100,000
P5 AHH/ASCH/keller ADA signage         818182         30,000         50,000         95,000         95,000         95,000           AHH Stage door are are build         88221         25,000         150,000	Keller Fall Arrest	8R219	100,000	-	-	-	-	100,000
AHH Stage door are are build       88221       25,000       150,000         175,000         P5 AHH EIFS Replacement Phase III (R&R)       P5TBD28        600,000         600,000         ASCH Orchestra concesion rebuild       P5TBD77        600,000         600,000         KA Catwalk at FOH       P5TBD75        350,000         350,000         ASCH Box office rebuild       P5TBD75        350,000         350,000         ASCH Acomera/Security System       P5TBD75        200,000         350,000         350,000        350,000        350,000        350,000         350,000         350,000         350,000 <t< td=""><td>P5 ASCH Broadway and Park Marquees</td><td>8R220</td><td>50,000</td><td>800,000</td><td>-</td><td>-</td><td>-</td><td>850,000</td></t<>	P5 ASCH Broadway and Park Marquees	8R220	50,000	800,000	-	-	-	850,000
P5 AHH EfFs Replacement Phase III (R&R)P5 BD28700,00700,00ASCH Orchestra concession rebuildP5 BD77600,00600,00600,00KA Catwalk at FOHP5 BD75350,000350,000350,000ASCH Box office rebuildP5 BD74250,000250,000250,000KA Catwark at FOHP5 BD57200,000250,000250,000KA Camera/Security SystemP5 BD581,200,000250,000250,000ASCH Acoling System Replacement8R1201,200,000260,000250,000KA New PA (Monitors, Amps, Mains)P5 BD58400,000400,000250,	P5 AHH/ASCH/Keller ADA signage	8R182	30,000	50,000	95,000	-	-	175,000
ASCH Orchestra concession rebuild       PSTB07       -	AHH Stage door area rebuild	8R221	25,000	150,000	-	-	-	175,000
KA Catwalk at FOH       PSTB075       - <td>P5 AHH EIFS Replacement Phase III (R&amp;R)</td> <td>P5TBD28</td> <td>-</td> <td>700,000</td> <td>-</td> <td>-</td> <td>-</td> <td>700,000</td>	P5 AHH EIFS Replacement Phase III (R&R)	P5TBD28	-	700,000	-	-	-	700,000
ASCH Box office rebuildPSTBD74- 250,000 250,000 250,000KA Camera/Security SystemPSTBD85- 200,000 200,000 200,000- 200,000ASCH - Cooling System ReplacementR8120	ASCH Orchestra concession rebuild	P5TBD77	-	600,000	-	-	-	600,000
KA Camera/Security SystemPSTBD85PSTBD85PSTBD85P200,000PP	KA Catwalk at FOH	P5TBD75	-	350,000	-	-	-	350,000
ASCH - Cooling System Replacement8R120-1,200,000-1,200,000ASCH New SeatsP5TBD84-600,000-600,00060600,000KA New PA (Monitors, Amps, Mains)P5TBD89-400,000-400,000400,000400,000P5 Keller Building HVAC Controls & Stage HVAC ImprovementsP5TBD56250,000-250,000350,000P5 AHH Rotunda/Bistro Carpet ReplacementP5TBD52150,000-350,000350,000P5 Keller Stage Pit Lifts OverhaulP5TBD66500,000-350,000P5 AHH Freight Elevator OverhaulP5TBD72400,000P5 Mer Stage Pit Lifts OverhaulP5TBD72P5 AHH Freight Elevator OverhaulP5TBD72 <td>ASCH Box office rebuild</td> <td>P5TBD74</td> <td>-</td> <td>250,000</td> <td>-</td> <td>-</td> <td>-</td> <td>250,000</td>	ASCH Box office rebuild	P5TBD74	-	250,000	-	-	-	250,000
ASCH New SeatsP5TBD84-600,000600,000KA New PA (Monitors, Amps, Mains)P5TBD89-400,000-400,000P5 Keller Building HVAC Controls & Stage HVAC ImprovementsP5TBD56-250,000-400,000P5 AHH Rotunda/Bistro Carpet ReplacementP5TBD53150,000-250,000AHH 4th and 5th floor remodelP5TBD56150,000-150,000P5 Keller Stage Pit Lifts OverhaulP5TBD66500,000-150,000P5 Keller Stage Pit Lifts OverhaulP5TBD66400,000-400,000P5 Keller Stage Pit Lifts OverhaulP5TBD66400,000-400,000P5 AHH Freight Elevator OverhaulP5TBD72400,000-400,000	KA Camera/Security System	P5TBD85	-	200,000	-	-	-	200,000
KA New PA (Monitors, Amps, Mains)P5TBD89-400,000400,000P5 Keller Building HVAC Controls & Stage HVAC ImprovementsP5TBD56-250,000-250,000250,000P5 AHH Rotunda/Bistro Carpet ReplacementP5TBD53150,000-200,000350,000AHH 4th and 5th floor remodelP5TBD66150,000-150,000-150,000P5 Keller Stage Pit Lifts OverhaulP5TBD66500,000-500,000P5 AHH Freight Elevator OverhaulP5TBD72400,000-400,000	ASCH - Cooling System Replacement	8R120	-	-	1,200,000	-	-	1,200,000
P5 Keller Building HVAC Controls & Stage HVAC ImprovementsP5 TBD56-250,000250,000P5 AHH Rotunda/Bistro Carpet ReplacementP5TBD53-150,000-200,000350,000AHH 4th and 5th floor remodelP5TBD92150,000-150,000150,000P5 Keller Stage Pit Lifts OverhaulP5TBD66500,000-500,000500,000P5 AHH Freight Elevator OverhaulP5TBD72400,000-400,000	ASCH New Seats	P5TBD84	-	-	600,000	-	-	600,000
P5 AHH Rotunda/Bistro Carpet ReplacementP5TBD53-150,000-200,000350,000AHH 4th and 5th floor remodelP5TBD92150,000150,000150,000P5 Keller Stage Pit Lifts OverhaulP5TBD66500,000-500,000500,000500,000P5 AHH Freight Elevator OverhaulP5TBD72400,000-400,000-400,000	KA New PA (Monitors, Amps, Mains)	P5TBD89	-	-	400,000	-	-	400,000
AHH 4th and 5th floor remodel       P5TBD92       -       150,000       -       -       150,000         P5 Keller Stage Pit Lifts Overhaul       P5TBD66       -       -       500,000       -       500,000       500,000       500,000       500,000       -       400,000       400,000       400,000       400,000       -       400,000       -       400,000       -       400,000       -       -       400,000       -       -       400,000       -	P5 Keller Building HVAC Controls & Stage HVAC Improvements	P5TBD56	-	-	250,000	-	-	250,000
P5 Keller Stage Pit Lifts Overhaul       P5TBD66       -       -       500,000       -       500,000         P5 AHH Freight Elevator Overhaul       P5TBD72       -       -       400,000       -       400,000	P5 AHH Rotunda/Bistro Carpet Replacement	P5TBD53	-	-	150,000	-	200,000	350,000
P5 AHH Freight Elevator Overhaul P5TBD72 400,000 - 400,000	AHH 4th and 5th floor remodel	P5TBD92	-	-	150,000	-	-	150,000
	P5 Keller Stage Pit Lifts Overhaul	P5TBD66	-	-	-	500,000	-	500,000
P5 Keller Backstage Dressing Tower Elevator         8R175         -         -         300,000         -         300,000	P5 AHH Freight Elevator Overhaul	P5TBD72	-	-	-	400,000	-	400,000
	P5 Keller Backstage Dressing Tower Elevator	8R175	-	-	-	300,000	-	300,000

Newmark Seating replacement	P5TBD83	-	-	-	225,000	-	225,000
P5 AHH Brunish Dressing Build-Out	P5TBD46	-	-	-	175,000	-	175,000
Newmark Replace Stage Floor	P5TBD86	-	-	-	100,000	-	100,000
TOTAL PCPA - PORTLAND'5 CENTERS FOR THE ARTS FUND		\$5,622,000	\$4,378,000	\$3,102,000	\$1,775,000	\$275,000	\$15,152,000
TOTAL PCPA (34 Projects)		\$5,622,000	\$4,378,000	\$3,102,000	\$1,775,000	\$275,000	\$15,152,000

	FY 2018-19	FY 2019-20	FY 2020-21	FY 2021-22	FY 2022-23	Total
Fund Balance - Renewal and Replacement	3,427,000	4,378,000	2,952,000	1,775,000	75,000	12,607,000
Interfund Ioan/Other - Capital Contribution - Food & Beverage	350,000	-	150,000	-	200,000	700,000
Interfund Ioan/Other - Other Contributions	1,845,000	-	-	-	-	1,845,000
PCPA DEPARTMENT TOTAL:	\$5,622,000	\$4,378,000	\$3,102,000	\$1,775,000	\$275,000	\$15,152,000

CONVENTION CENTER OPERATING FUND         Various         230,000         -         -         75,000         305,000           OCC Conjing System Rip Removation         88082         290,000         2,650,000         -         -         311,860,000           OCC Conjing System Rip Removation         88188         2,900,000         -         -         -         2,250,000           OCC Conjing System Rip Removation         88174         2,255,000         -         -         -         2,800,000           OCC - Other Replacement         88123         793,000         1,500,000         -         -         1,800,000           OCC Elevent Main         88223         500,000         -         -         -         2,800,000           OCC Intragrated Door Access Controls         88002         375,000         175,000         -         -         2,800,000           Oracle HWLC         BR288         275,000         -         -         2,800,000         -         -         2,800,000           OCC Intragrated Boor Access Controls         880025         260,000         -         -         2,800,000           OCC AVE Equipment (WES)         88118         150,000         150,000         150,000         150,000         150,000 <td< th=""><th>Department: OCC</th><th></th><th></th><th></th><th></th><th></th><th></th><th></th></td<>	Department: OCC							
DCC Capital Projects < S100K		ID	FY 2018-19	FY 2019-20	FY 2020-21	FY 2021-22	FY 2022-23	Total
OCC- Master Plan Renovation8808229,000,0002,59,0001,880,00OCC- Colling System Apicronic881842,900,0002,200,0002,200,000OCC- Colling System Apicronic881742,255,0002,200,0002,200,000OCC- Colling System Apicronic881743,100,0002,200,000OCC- Colling System Apicronic88174379,0002,200,000OCC- Colling System Apicronic88102590,0005,000Towe/Croon Glading88122250,0005,000OCC- Markin88102275,000	CONVENTION CENTER OPERATING FUND							
OCC Colors System RplomitRB1882,90,000<	OCC Capital Projects < \$100K	Various	230,000	-	-	-	75,000	305,000
OCC - Light Replacement881742,255,0002,255,00OCC - Dirk Replacement880731,300,00015,00,0008,00,000OCC- Orbit Rakery/Front Remodel88123793,000707,0006,00,000OCC Elevator Main88207375,000175,0006,00,00OCC- Integrate Dor Access Controls88128275,0006,00,00OCC- Marker Replacement88128275,0006,00,00OCC- Marker Replacement88128275,0006,00,00OCC- Marker Replacement88128280,000400,000150,000150,000130,000130,0006,00,00OCC- Marker Replacement88128150,000150,000130,000130,000130,0006,00,00OCC- Marker Replacement8812860,00090,0006,00,00OCC- Marker Replacement0CCTB0591,025,0001,025,0001,025,000Index Replacement0CCTB0595,00,001,025,0001,025,000Index Replacement0CCTB0595,00,001,025,0001,025,000Index Replacement0CCTB0595,00,001,025,0001,025,0001,025,000Index Replacement0CCTB0595,00,001,025,000Index Replacement<	OCC - Master Plan Renovation	8R082	29,030,000	2,650,000	-	-	-	31,680,000
DCC - but ReplacementBN0731,300,001,500,002,800,00DCC - bort ReplacementBR121793,000707,000500,00Tower Course GarlingBR122500,00500,00500,00DCC E-levtor MainBR120275,000500,00500,00DCC E-levtor MainBR120275,000500,00500,00DCC - levtor Mater proofingBR120250,000500,00500,00Detracter King Idoas PurchasBR120250,000150,000150,000150,000150,000150,000DCC - Avir Equipment (Nis)BR120210,000150,000150,000150,000150,000150,000150,000DCC - Avir Equipment (Nis)BR120210,000150,000150,000150,000150,000150,000150,000DCC - Avir Equipment (Nis)BR120S00,000S00,000500,000150,000DCC - Avir Equipment (Nis)BR120S00,000S00,000500,000DCC - Avir Equipment (Nis)BR120S00,000S00,000500,000DCC - Avir Equipment (Nis)BR120S00,000S00,000500,000DCC - Avir Equipment (Nis)CCT BVI Equipment (Nis)S00,000S00,000500,000DCC - Avir Equipment (Nis)CCT BVI Equipment (Nis)<	OCC Cooling System Rplcmnt	8R188	2,900,000	-	-	-	-	2,900,000
OCC - Oth Backgry/front Remodel8R213793,000707,0001,000Tower/Crown Glaing8R222500,000500,00OCC Eventor Main8R202527,000527,000Dragen Cafe MAC8R208275,000526,000Dragen Cafe MAC8R2023250,000526,000Dragen Cafe Mach8R2023250,000526,000Dragen Cafe Mach8R203250,000526,000Dragen Cafe Mach8R203250,000526,000Dragen Cafe Mach8R203250,000526,000Dragen Cafe Mach8R203150,000150,000150,000150,000150,000Dragen Cafe Mach8R20480,00090,000526,000Dragen Cafe Mach8R20480,00090,000526,000Dragen Cafe Mach8R20480,00090,000526,000Dragen Cafe Mach8R2180,00090,000526,000Dragen Cafe Mach8R2180,00090,000526,000Dragen Cafe Mach8R2180,000132,000132,000132,000456,000Dragen Cafe Mach0CCT B045400,000132,000132,000400,000Dragen Cafe Mach0CCT B045125,000 <td< td=""><td>OCC - Lighting Control System</td><td>88174</td><td>2,255,000</td><td>-</td><td>-</td><td>-</td><td>-</td><td>2,255,000</td></td<>	OCC - Lighting Control System	88174	2,255,000	-	-	-	-	2,255,000
IDower/Crown Giaring82222500,000···	OCC - Chair Replacement	8N073	1,300,000	1,500,000	-	-	-	2,800,000
OCC Hevator Man         88207         37.000         175.000	OCC - Orbit Bakery/Front Remodel	8R213	793,000	707,000	-	-	-	1,500,000
Dragon Cafe HVAC         88208         275,00	Tower/Crown Glazing	8R222	500,000	-	-	-	-	500,000
OC         Integrated boor Access Controls         88025         260,000         ···         ···         ···         ···         260,000           Exterior Waterproofing         88223         250,000         400,000         ···         ···         ···         650,000           Portable Ticketing Klosks Purchase         88076         250,000         ····         ···         ···         ···         ····         ····         ····         ····         ····         ····         ····         ····         ····          ·····         ····         ····         ····         ····         ····         ····         ····         ·····         ·····	OCC Elevator Main	8R207	375,000	175,000	-	-	-	550,000
Exterior Vaterprofing         AR223         Z0000         400,000            Z0000           Portable Ticketing Klosks Purchase         80076         250,000         150,000         150,000         150,000         150,000         150,000         130,0	Dragon Cafe HVAC	8R208	275,000	-	-	-	-	275,000
Portable Tickting Kiosk Purchase         88076         25,000         -<	OCC - Integrated Door Access Controls	8N025	260,000	-	-	-	-	260,000
OCC - A/V Equipment (NBS)         88118         150,000	Exterior Waterproofing	8R223	250,000	400,000	-	-	-	650,000
OCC - WiFi & Show Network Upgrades         88225         120,000         130,000 <t< td=""><td>Portable Ticketing Kiosks Purchase</td><td>8N076</td><td>250,000</td><td>-</td><td>-</td><td>-</td><td>-</td><td>250,000</td></t<>	Portable Ticketing Kiosks Purchase	8N076	250,000	-	-	-	-	250,000
Operations Office/Guest Service/pacific/Wild North area renovation         88224         80,000         900,000         6.         6.         6.         6.         6.000           OCC - Alerton Gibl Chrilir Upgrd         88166         60,000	OCC - A/V Equipment (NBS)	8R118	150,000	150,000	150,000	150,000	150,000	750,000
OCC - Alerton Gbl Crtrllr Upgrd         88.166         60.00         60.000<	OCC - WiFi & Show Network Upgrades	8R226	120,000	120,000	130,000	130,000	130,000	630,000
Water Heater Replacement         88210         50,000         225,00         -	Operations Office/Guest Service/pacificWild North area renovation	8R224	80,000	900,000	-	-	-	980,000
Lobby Lighting RetrofitOCCTBD59-650,00650,00Food & Beverage Capital InvestmentOCCTBD65-618,0001,325,000 <t< td=""><td>OCC - Alerton Glbl Cntrllr Upgrd</td><td>8R166</td><td>60,000</td><td>60,000</td><td>60,000</td><td>-</td><td>-</td><td>180,000</td></t<>	OCC - Alerton Glbl Cntrllr Upgrd	8R166	60,000	60,000	60,000	-	-	180,000
Food & Beverage Capital Investment         OCCTBD65         -         618,000         1,325,000         1,325,000         1,325,000         4,593,00           OCC - Table Replacement         OCCTBD44         -         450,000         -         -         450,000         -         -         450,000         -         -         450,000         -         -         450,000         -         -         450,000         -         -         450,000         -         -         450,000         -         -         450,000         -         -         450,000         -         -         450,000         -         -         450,000         -         -         400,000         650,000         -         -         -         -         250,000         -         -         -         -         250,000         -         <	Water Heater Replacement	8R210	50,000	225,000	-	-	-	275,000
OCC - Table Replacement       OCCTBD44       -       450,000	Lobby Lighting Retrofit	OCCTBD59	-	650,000	-	-	-	650,000
AHU Motor Upgrade to VFD Controls       OCCTBD63       -       250,000       -       440,000       650,000         Elevator Door & Operator Replacement       OCCTBD62       -       250,000       -       -       350,000       -       -       350,000       -       -       350,000       -       -       350,000       -       -       350,000       -       -       350,000       -       -       350,000       -       -       350,000       -       -       350,000	Food & Beverage Capital Investment	OCCTBD65	-	618,000	1,325,000	1,325,000	1,325,000	4,593,000
Elevator Door & Operator Replacement       OCCTBD62       -       250,000       -       -       150,000       -       -       150,000       -       -       -       150,000       -       -       -       150,000       -       -       -       150,000       -       -       -       150,000       -       -       -       100,000       -       -       -       100,000       -       -       -       100,000       -       -       -       100,000       -       -       -       10	OCC - Table Replacement	OCCTBD44	-	450,000	-	-	-	450,000
Loading Dock Coil Door Replacement       OCCTBD69       -       250,000       -       -       250,000       -       -       250,000       -       -       250,000       -       -       250,000       -       -       250,000       -       -       250,000       -       -       250,000       -       -       250,000       -       -       250,000       -       -       250,000       -       -       250,000       -       -       150,000       -       -       150,000       -       -       150,000       -       -       150,000       -       -       150,000       -       -       -       150,000       -       -       -       150,000       -       -       -       150,000       -       -       -       150,000       -       -       -       150,000       -       -       -       150,000       -       -       -       150,000       -       -       -       150,000       -       -       -       150,000       -       -       -       150,000       -       -       150,000       -       -       150,000       -       -       150,000       -       -       150,000       -       - <td>AHU Motor Upgrade to VFD Controls</td> <td>OCCTBD63</td> <td>-</td> <td>250,000</td> <td>-</td> <td>-</td> <td>400,000</td> <td>650,000</td>	AHU Motor Upgrade to VFD Controls	OCCTBD63	-	250,000	-	-	400,000	650,000
OCC - Public Circulation Furniture ReplacementOCCTBD43-175,000175,000Mass Notification Consulting & ImplementationOCCTBD68-150,000150,000Glass Tower Structural ReinforcementOCCTBD66-100,000800,000900,000OCC - AV Audio System UpgradeOCCTBD42-100,000750,000100,000Escalator Safety Skirt Brush InstallationOCCTBD61-100,000100,000OCC - Crbrd Baler & Cnpy8N067-75,000425,000	Elevator Door & Operator Replacement	OCCTBD62	-	250,000	-	-	-	250,000
Mass Notification Consulting & ImplementationOCCTBD68-150,000150,000Glass Tower Structural ReinforcementOCCTBD66-100,000800,000900,000OCC - AV Audio System UpgradeOCCTBD42-100,000750,000800,000Escalator Safety Skirt Brush InstallationOCCTBD61-100,000100,000OCC - Crbrd Baler & Cnpy8N067-75,000350,000425,000	Loading Dock Coil Door Replacement	OCCTBD69	-	250,000	-	-	-	250,000
Glass Tower Structural ReinforcementOCCTBD66-100,000800,000900,000OCC - AV Audio System UpgradeOCCTBD42-100,000750,000850,000Escalator Safety Skirt Brush InstallationOCCTBD61-100,000100,000OCC - Crbrd Baler & Cnpy8N067-75,000350,000425,000	OCC - Public Circulation Furniture Replacement	OCCTBD43	-	175,000	-	-	-	175,000
OCC - AV Audio System Upgrade       OCCTBD42       -       100,000       750,000       -       -       850,000         Escalator Safety Skirt Brush Installation       OCCTBD61       -       100,000       -       -       -       100,000         OCC - Crbrd Baler & Cnpy       8N067       -       75,000       -       -       425,000	Mass Notification Consulting & Implementation	OCCTBD68	-	150,000	-	-	-	150,000
Escalator Safety Skirt Brush Installation         OCCTBD61         -         100,000         -         -         -         100,000           OCC - Crbrd Baler & Cnpy         8N067         -         75,000         350,000         -         -         425,000	Glass Tower Structural Reinforcement	OCCTBD66	-	100,000	800,000	-	-	900,000
OCC - Crbrd Baler & Cnpy 8N067 - 75,000 425,	OCC - AV Audio System Upgrade	OCCTBD42	-	100,000	750,000	-	-	850,000
	Escalator Safety Skirt Brush Installation	OCCTBD61	-	100,000	-	-	-	100,000
Electrical Infrastructure Upgrade - 60.000 500.000 - 1.060	OCC - Crbrd Baler & Cnpy	8N067	-	75,000	350,000	-	-	425,000
	Electrical Infrastructure Upgrade	OCCTBD64	-	60,000	500,000	500,000	-	1,060,000
Employee Locker Room Renovation OCCTBD67 - 60,000 400,000 460,	Employee Locker Room Renovation	OCCTBD67	-	60,000	400,000	-	-	460,000

TOTAL OCC (43 Projects)		\$38,878,000	\$10,175,000	\$4,934,000	\$15,565,000	\$9,220,000	\$78,772,000
TOTAL OCC - CONVENTION CENTER OPERATING FUND		\$38,878,000	\$10,175,000	\$4,934,000	\$15,565,000	\$9,220,000	\$78,772,000
Security Console/Entrance area Renovation	OCCTBD77	-	-	-	-	140,000	140,000
Holladay & 1st Ave Exterior Improvements	OCCTBD80	-	-	-	-	500,000	500,000
DEF Meeting Rooms/Lobbies/Restrooms Renovation	OCCTBD78	-	-	-	-	1,100,000	1,100,000
Holladay Suites Renovation	OCCTBD76	-	-	-	60,000	400,000	460,000
Exhibit Hall Sound Panel Replacement	OCCTBD74	-	-	-	500,000	-	500,000
Gingko Lane Renovation	OCCTBD75	-	-	-	700,000	5,000,000	5,700,000
CCTV Security Camera Replacement	OCCTBD81	-	-	-	800,000	-	800,000
Interior Digital Signage Additions	OCCTBD73	-	-	-	1,000,000	-	1,000,000
VIP B Renovation	OCCTBD71	-	-	70,000	400,000	-	470,000
OCC - Boiler Replacement	OCCTBD29	-	-	75,000	1,800,000	-	1,875,000
ABC Meeting Room Renovation	OCCTBD72	-	-	100,000	6,500,000	-	6,600,000
Exhibit Hall Restroom Renovation	OCCTBD70	-	-	224,000	1,700,000	-	1,924,000

	FY 2018-19	FY 2019-20	FY 2020-21	FY 2021-22	FY 2022-23	Total
Fund Balance - Renewal and Replacement	31,026,006	3,502,902	-	5,554,108	1,149,404	41,232,419
TLT Pooled Capital	6,345,457	6,528,348	4,655,484	9,552,689	7,522,549	34,604,528
Interfund Ioan/Other - Capital Contribution - Food & Beverage	1,506,537	143,750	278,516	458,203	548,047	2,935,053
OCC DEPARTMENT TOTAL:	\$38,878,000	\$10,175,000	\$4,934,000	\$15,565,000	\$9,220,000	\$78,772,000

Department: ZOO							
	ID	FY 2018-19	FY 2019-20	FY 2020-21	FY 2021-22	FY 2022-23	Tot
OREGON ZOO CAPITAL PROJECTS SUB-FUND							
Zoo New Capital < \$100K	ZOOTBD22	300,000	80,000	-	-	-	380,00
Animal Area Cameras	ZO078	100,000	100,000	100,000	100,000	100,000	500,00
Elephant transfer area modification	ZOOTBD19-2	-	150,000	-	-	-	150,00
Railroad Rolling Stock Replacement	ZRW193	-	-	700,000	-	-	700,00
Black bear stream and pool	ZOOTBD19-3	-	-	200,000	-	-	200,00
Ticket Booth	ZOOTBD19-9	-	-	-	-	120,000	120,00
TOTAL ZOO - OREGON ZOO CAPITAL PROJECTS SUB-FUND		\$400,000	\$330,000	\$1,000,000	\$100,000	\$220,000	\$2,050,00
OREGON ZOO INFRASTRUCTURE/ANIMAL WELFARE FUND							
Polar Bear/Primate/Rhino Habitats	ZIP004	13,613,524	23,003,204	1,440,787	-	-	38,057,51
Generator Replacement	ZII018	625,000	-	-	-	-	625,00
One-Percent for Art Design and Installation	ZIP012	100,000	75,000	-	-	-	175,00
Primate & Rhino Habitat	ZIP005	-	-	-	-	-	
TOTAL ZOO - OREGON ZOO INFRASTRUCTURE/ANIMAL WELFARE FUND		\$14,338,524	\$23,078,204	\$1,440,787	\$0	\$0	\$38,857,51
OREGON ZOO RENEWAL AND REPLACEMENT SUB-FUND							
Zoo IS Roadmap	ZOOTBD19-7	500,000	150,000	150,000	100,000	100,000	1,000,00
VOIP Installation	ZOOTBD19-6	500,000	-	-	-	-	500,00
Animal Hospital X-Ray Machine	ZOOTBD08	300,000	-	-	-	-	300,00
Website Redesign	ZRW196	200,000	-	-	-	-	200,00
Zoo R&R Projects < \$100K	ZRWSK5	135,000	487,707	80,000	30,000	75,000	807,70
Cascade Crest Elevator	ZVS20	115,000	115,000	-	-	-	230,00
Stellar Cove Digital Control System	ZGFRR07	-	120,000	-	-	-	120,00
Steller Cove - LSS updates	ZOOTBD11	-	-	-	1,163,578	-	1,163,57
Fleet: ZOO	70001Z	-	-	-	40,154	394,155	434,30
Cascade Crest Epoxy Flooring	ZOOTBD19-5	-	-	-	-	383,168	383,16
Africafe Restroom Remodel	ZOOTBD19-4	-	-	-	-	250,000	250,00
TOTAL ZOO - OREGON ZOO RENEWAL AND REPLACEMENT SUB-FUND		\$1,750,000	\$872,707	\$230,000	\$1,333,732	\$1,202,323	\$5,388,76
TOTAL ZOO (21 Projects)		\$16,488,524	\$24,280,911	\$2,670,787	\$1,433,732	\$1,422,323	\$46,296,27

Major Funding Sources						
	FY 2018-19	FY 2019-20	FY 2020-21	FY 2021-22	FY 2022-23	Total
Grant - Oregon Zoo Foundation	700,000	330,000	300,000	100,000	220,000	1,650,000
Interfund Loan - SW	-	-	700,000	-	-	700,000
Fund Balance - Zoo Renewal and Replacement	1,450,000	872,707	230,000	1,333,732	1,202,323	5,088,762
G.O. Bonds - Oregon Zoo	14,338,524	23,078,204	1,440,787	-	-	38,857,515
ZOO DEPARTMENT TOTAL:	\$16,488,524	\$24,280,911	\$2,670,787	\$1,433,732	\$1,422,323	\$46,296,277

### FINANCIAL POLICIES

In 2004 the Metro Council enacted Resolution No. 04-3465, "adopting comprehensive financial policies for Metro."

Each year as part of the annual budget adoption process the Metro Council reviews the financial policies which provide the framework for the overall fiscal management of the agency. Operating independently of changing circumstances and conditions, these policies are designed to help safeguard Metro's assets, promote effective and efficient operations and support the achievement of Metro's strategic goals. In 2009 the Governmental Accounting Standards Board (GASB) issued Statement No. 54, *Fund Balance Reporting and Governmental Fund Type Definitions*, which requires the Metro Council to make certain policy decisions regarding the use of resources and classifications of fund balance. In June 2010 the Metro Council took action to amend Metro's Comprehensive Financial Policies to incorporate the GASB Statement No. 54 principles and to re-approve the policies. These changes are reflected in Budget and Financial Planning, section 2. These financial policies establish basic principles to guide Metro's elected officials and staff in carrying out their financial duties and fiduciary responsibilities. The Chief Financial Officer shall establish procedures to implement the policies established in this document.

### **General policies**

- 1. Metro's financial policies shall be reviewed annually by the Council and shall be published in the adopted budget.
- 2. Metro shall prepare its annual budget and Comprehensive Annual Financial Report consistent with accepted public finance professional standards.
- 3. The Chief Financial Officer shall establish and maintain appropriate financial and internal control procedures to assure the integrity of Metro's finances.
- 4. Metro shall comply with all applicable state and federal laws and regulations concerning financial management and reporting, budgeting and debt administration.

### Accounting, auditing and financial reporting

- 1. Metro shall annually prepare and publish a Comprehensive Annual Financial Report including financial statements and notes prepared in conformity with generally accepted accounting principles as promulgated by the Governmental Accounting Standards Board.
- 2. Metro shall maintain its accounting records on a basis of accounting consistent with the annual budget ordinance.
- 3. Metro shall have an independent financial and grant compliance audit performed annually in accordance with generally accepted auditing standards.

### **Budgeting and financial planning**

- 1. As prescribed in Oregon budget law, total resources shall equal total requirements in each fund, including contingencies and fund balances. However, Metro considers a budget to be balanced whenever budgeted revenues equal or exceed budgeted expenditures. Beginning fund balances shall not be considered as revenue, nor shall contingencies or ending fund balances be considered expenditures, in determining whether a fund is in balance.
- 2. Metro shall maintain fund balance reserves that are appropriate to the needs of each fund. Targeted reserve levels shall be established and reviewed annually as part of the budget process. Use of fund balance to support budgeted operations in the General Fund, an operating fund, or a central service fund shall be explained in the annual budget document; such explanation shall describe the nature of the budgeted reduction in fund balance and its expected future impact. Fund balances in excess of future needs shall be evaluated for alternative uses.
  - a. The Metro Council delegates to the Chief Operating Officer the authority to assign (and un-assign) additional amounts intended to be used for specific purposes more narrow than the overall purpose of the fund established by Council. A schedule of such assignments shall be included within the adopted budget document.

- b. Metro considers restricted amounts to have been spent prior to unrestricted (committed, assigned, or unassigned) amounts when an expenditure is incurred for purposes for which both restricted and unrestricted amounts are available. Within unrestricted amounts, committed amounts are considered to have been spent first, followed by assigned amounts, and then unassigned amounts when an expenditure is incurred for purposes for which amounts in any of those unrestricted fund balance classifications could be used.
- c. The following information shall be specified by Council in the establishment of Stabilization Arrangements as defined in GASB Statement No. 54: a) the authority for establishing the arrangement (resolution or ordinance), b) the requirements, if any, for additions to the stabilization amount, c) the specific conditions under which stabilization amounts may be spent, and d) the intended stabilization balance.
- 3. Metro staff shall regularly monitor actual revenues and expenditures and report to Council at least quarterly on how they compare to budgeted amounts, to ensure compliance with the adopted budget. Any significant changes in financial status shall be timely reported to the Council.
- 4. Metro shall use its annual budget to identify and report on department or program goals and objectives and measures of performance.
- 5. A new program or service shall be evaluated before it is implemented to determine its affordability.
- 6. Metro shall authorize grant-funded programs and associated positions for a period not to exceed the length of the grant unless alternative funding can be secured.
- 7. Each operating fund will maintain a contingency account to meet unanticipated requirements during the budget year. The amount shall be appropriate for each fund.
- 8. Metro shall prepare annually a five-year forecast of revenues, expenditures, other financing sources and uses, and staffing needs for each of its major funds, identifying major anticipated changes and trends, and highlighting significant items which require the attention of the Council.
- 9. Metro will annually prepare a cost allocation plan prepared in accordance with applicable federal guidelines to maintain and maximize the recovery of indirect costs from federal grants, and to maintain consistency and equity in the allocation process.

### **Capital asset management**

- 1. Metro shall budget for the adequate maintenance of capital equipment and facilities and for their orderly replacement, consistent with longer-term planning for the management of capital assets.
- 2. The Council's previously-adopted policies governing capital asset management are incorporated by reference into these policies.

### Cash management and investments

- 1. Metro shall maintain an investment policy in the Metro Code, which shall be subject to annual review and readoption.
- 2. Metro shall schedule disbursements, collections and deposits of all funds to ensure maximum cash availability and investment potential.
- 3. Metro shall manage its investment portfolio with the objectives of safety of principal as the highest priority, liquidity adequate to needs as the second highest priority and yield from investments as its third highest priority.

### **Debt management**

- 1. Metro shall issue long-term debt only to finance capital improvements, including land acquisition, that cannot be readily financed from current revenues, or to reduce the cost of long-term financial obligations.
- 2. Metro will not use short-term borrowing to finance operating needs unless specifically authorized by the Council.
- 3. Metro shall repay all debt issued within a period not to exceed the expected useful life of the improvements financed by the debt.
- 4. Metro shall fully disclose financial and pertinent credit information as it relates to Metro's outstanding securities.

- 5. Metro shall strive to obtain the highest credit ratings to ensure that borrowing costs are minimized and Metro's access to credit is preserved.
- 6. Equipment and vehicles should be financed using the least costly method, including comparison to direct cash expenditure. This applies to purchase using operating leases, capital leases, bank financing, company financing or any other purchase programs.
- 7. The Council's previously-adopted policies governing debt management (resolution 16-4689) are incorporated by reference into these policies.

### Revenues

- 1. Metro shall estimate revenues through an objective, analytical process.
- 2. Metro shall strive to maintain a diversified and balanced revenue system to protect it from short-term fluctuations in any one revenue source.
- 3. One-time revenues shall be used to support one-time expenditures or increase fund balance.
- 4. Metro shall pursue appropriate grant opportunities; however, before accepting any grant, Metro will consider the current and future implications of either accepting or rejecting it. The Chief Financial Officer may establish criteria to be used in evaluating the potential implications of accepting grants.

### CAPITAL ASSET MANAGEMENT POLICIES

### Section 1: Purpose

- 1.1 The Capital Asset Management Policies establish the framework for Metro's overall capital asset planning and management. They provide guidance for current practices and a framework for evaluation of proposals for future projects. These policies also seek to improve Metro's financial stability by providing a consistent approach to fiscal strategy. Metro's adopted financial policies show the credit rating industry and prospective investors (bond buyers) the agency's commitment to sound financial management and fiscal integrity. Adherence to adopted policies ensures the integrity and clarity of the financial planning process and can lead to an improvement in bond ratings and to a lower cost of capital.
- 1.2 The capital asset planning process applies to projects of \$50,000 or more and having a useful life of at least five years. These projects include capital maintenance tasks that increase the life of the asset on assets with values of \$50,000 or more. In addition, the planning process includes information technology items over \$50,000 that may have a useful life of less than five years.
- 1.3 Metro's Capital Asset Management Policy shall be governed by the following principles:
  - 1.3.1 Metro shall operate and maintain its physical assets in a manner that protects the public investment and ensures achievement of their maximum useful life. Ensuring the maximum useful life for public assets is a primary agency responsibility. Establishing clear policies and procedures for monitoring, maintaining, repairing and replacing essential components of facilities is central to good management practices.
  - 1.3.2 Metro shall prepare, adopt and update at least annually a five-year Capital Improvement Plan (CIP). The Plan will identify and set priorities for all major capital assets to be acquired or constructed by Metro.
  - 1.3.3 Metro shall establish a Renewal and Replacement Reserve account for each operating fund responsible for major capital assets. Renewal and Replacement includes any activity that serves to extend the useful life or increase the efficiency of an existing asset, while retaining its original use. Ensuring that the public receives the

maximum benefit for its investments in major facilities and equipment requires an ongoing financial commitment.

- 1.3.4 Capital and renewal and replacement projects shall support Metro's MWESB procurement goals, including the Sheltered Market and FOTA program and the goals of Metro's Diversity Action Plan.
- 1.3.5 To the extent possible, improvement projects and major equipment purchases will be funded on a pay-as-you-go basis from existing or foreseeable revenue sources. Fund Balances above established reserve requirements may be used for one-time expenditures such as capital equipment or financing of capital improvements. Debt financing should be utilized only for new projects or complete replacement of major capital assets.
- 1.3.6 Capital and renewal and replacement projects should support implementation of Metro's Sustainability Plan.
- 1.3.7 Projects shall be analyzed in light of environmental, regulatory, economic, historical and cultural perspectives, as well as the capacity of the infrastructure and the availability of resources for ongoing maintenance needs.
- 1.3.8 All approved capital projects shall be consistent with relevant goals and strategic plans as adopted by departments, the Metropolitan Exposition Recreation Commission ("MERC"), or the Metro Council.
- 1.3.9 A financial feasibility analysis shall be performed before any capital project, regardless of cost, is submitted to the Metro Council, MERC Commission, Chief Operating Officer, or General Manager of Visitor Venues for approval. The financial feasibility analysis shall include an analysis of the financial impact on the operating fund balance, return on investment, the availability and feasibility of funding sources, and cost estimates for the capital project. The analysis shall also identify the financial impact of the following requirements:
  - 1.3.9.1 Any public art funding requirements imposed by the Metro Code, the facility's owner, or any other applicable law;
  - 1.3.9.2 All required licenses, permits, certificates, design approval documents, and similar documents required by any authority; and
  - 1.3.9.3 Any contractual or legal requirements that apply to the proposed capital project.
- 1.3.10 In the capital project planning and review process, the Metro Council, MERC Commission, Chief Operating Officer, and General Manager shall be guided by the following financing principles:
  - 1.3.10.1 Funds shall be expended only on capital projects that meet identified strategic priorities.
  - 1.3.10.2 Funds shall be expended only on capital projects for which an analysis of funding options has been conducted. This analysis shall include evaluation of all funding options (donations, revenue generation by the project, intrafund transfers, proposed borrowing), and an analysis of the capital project's strategic priority, useful life, revenue sources, and repayment options.
  - 1.3.10.3 Funds shall be expended only on new projects that include identified and protected funding sources for a renewal and replacement reserve to ensure that the value of the capital asset can be maintained.
  - 1.3.10.4 Funds shall be expended only on projects for which a funding source for operational requirements has been identified.
  - 1.3.10.5 Metro's Adopted Budget should include undesignated contingency funds to permit MERC and other departments with capital project responsibilities to respond to unexpected events or opportunities.

### Section 2: Definitions

2.1 Capital asset – An item permanent in nature with future service capacity and used in operations, having an initial useful life of over one year, tangible or intangible, and held for purposes other than investment or resale with a cost

(or fair market value if donated) equal to or greater than the capitalization threshold established for the asset category included later in this policy.

- 2.2 Capital maintenance Expenditures for repair and maintenance services not provided directly by Metro personnel. These costs are relatively minor alterations, ordinary and routine repair or effort necessary to preserve or repair an asset due to normal wear and tear so that it achieves its initial planned useful life. While not capitalized, significant capital maintenance projects (those with costs equal to or greater than \$50,000) must be included in the CIP and obtain Council authorization.
- 2.3 Total cost accounting An analysis that includes the total initial acquisition cost of an asset as well as all operating costs for the expected useful life of the asset.
- 2.4 Renewal and replacement Construction, reconstruction or major renovation on capital assets. Renewal and replacement does not include relatively minor alteration, ordinary repair or maintenance necessary to preserve or repair an asset.
- 2.5 Return on investment (ROI) A calculation of the financial gains or benefits that can be expected from a project. ROI is represented as a ratio of the expected financial gains (benefits) of a project divided by its total costs.

### Section 3: New Capital Projects

- 3.1 All new capital projects over \$50,000 must be approved as part of the annual budget process. New project requests must comply with any other applicable Metro program or process requirements, including all Construction Project Management Office requirements and Metro's Green Building Policy.
- 3.2 New projects over \$50,000 identified during the course of the fiscal year require approval as follows:
  - 3.2.1 If the project does not require additional budgetary authority, the project may be approved by the Chief Operating Officer, or their designee.
  - 3.2.2 If the project requires additional budgetary authority, the project must be approved by the Metro Council.
  - 3.2.3 For Capital projects with a total anticipated cost of less than \$100,000 at the MERC venues, the General Manager of Visitor Venues may approve the project if sufficient budgetary authority is available.
  - 3.2.4 Any capital project at the MERC venues with a total anticipated cost of \$100,000 or more also requires approval by the MERC Commission.
- 3.3 Emergency capital projects may be approved as follows:
  - 3.3.1 The Chief Operating Office or their designee may approve capital projects with a total anticipated cost of \$50,000 or more.
  - 3.3.2 The MERC Commission delegates to the General Manager or their designee the authority to approve capital projects with a total anticipated cost of \$100,000 or more.
  - 3.3.3 In the event an emergency capital project is approved, that approval shall be reported as follows:
    - 3.3.3.1 The Chief Operating Officer shall report the approval to the Metro Council.
    - 3.3.3.2 The General Manager shall report the approval to the MERC Commission at the next regular Commission Meeting.

### Section 4: Renewal and Replacement

4.1 The intent of Renewal and Replacement reserves is to ensure that sufficient resources are available for capital maintenance or replacement so that Metro's capital assets meet or exceed their estimated useful life. The Renewal and

Replacement Reserve for each operating fund with major capital assets should initially be established based on the value of the asset and consideration of known best asset management practices.

- 4.2 General Guidelines Renewal and replacement reserves and projects should be managed according to the following guidelines:
  - 4.2.1 Renewal and replacement reserves are not intended to fund major capital assets such as building replacements or significant structural upgrades.
  - 4.2.2 Renewal and replacement reserves are not intended to fund routine maintenance activities. Routine maintenance should be included in facility operating budgets. If routine maintenance costs for an asset are increasing, renewal and replacement projects may be moved forward in the schedule if the project can be shown to reduce operating and/or maintenance costs.
  - 4.2.3 Facility managers should perform annual facility assessments to review renewal and replacement schedules.
  - 4.2.4 All renewal and replacement projects should incorporate sustainability features that support Metro's sustainability goals, support adopted policies such as the Green Building Policy and Sustainable Procurement Policy and be evaluated on a total cost accounting basis relative to less sustainable options.
  - 4.2.5 New capital projects should be added to renewal and replacement lists upon completion. Asset replacement costs shall initially be based on original asset costs. In future revisions, replacement costs shall be based on acquiring a new asset of equal utility. Increased sustainability features such as efficiency improvements or design changes (e.g. green roof vs. traditional roof design) are not increases in asset utility. Increased estimated replacement costs based on new or improved sustainability features shall be considered in the budget process.
  - 4.2.6 On an annual basis, the Finance and Regulatory Services Director shall determine the minimum asset value for projects to be included in renewal and replacement reserves.
  - 4.2.7 For General Fund assets, the renewal and replacement reserves should be managed to ensure sufficient funding is available to complete all projects for the next 10 years. Enterprise fund renewal and replacement accounts should be managed to ensure that annual contributions are sufficient to fund renewal and replacement projects on an ongoing basis.
- 4.3 Budget Process During the annual budget process, Department Directors shall submit a list of proposed renewal and replacement projects as part of the annual budget process. The renewal and replacement project lists shall include:
  - 4.3.1 Cost estimates for all renewal and replacement projects (including projects carried forward from the prior year) that can be reasonably expected to be completed in the following fiscal year.
  - 4.3.2 Cost estimates for design and/or engineering work necessary to develop the scope and cost of construction project estimates for future renewal and replacement projects.
  - 4.3.3 Any projects with cost estimates above previous replacement cost estimates based on the inclusion of sustainability features in the project design that increase the initial cost of the project.
- 4.4 Renewal and replacement projects shall be included in aggregate in the Capital Improvement Plan for the Proposed Budget for Council Review.
- 4.5 Capital Asset Advisory Committee
  - 4.5.1 The Capital Asset Advisory Committee is responsible for providing recommendations to the Director of Finance and Regulatory Services and the Financial Planning Division on the ongoing management of the renewal and replacement reserves for each major fund. The Advisory Committee shall be composed of the following positions (or Designee):
    - Capital Budget Coordinator, Finance and Regulatory Services (Chair)

- Finance Manager, Oregon Zoo
- Finance Manager, MERC Venues
- Finance Manager, Parks and Environmental Services (PES)/Sustainability Center
- Program Director, Parks and Property Stewardship (PES)
- Program Director, Solid Waste Operations (PES)
- Program Director, Natural Areas Program (Sustainability Center)
- Deputy Director, Oregon Zoo Operations
- cPMO Manager, Agency Construction Projects
- Director, Information Services Department
- 4.5.2 The Committee's responsibilities shall include:
  - 4.5.2.1 Reviewing project lists, changes to project lists and requests for unfunded sustainability improvements to existing projects not already approved by a Budget Committee or other formal advisory group.
  - 4.5.2.2 Providing a recommended renewal and replacement list to the Finance and Regulatory Services Director for inclusion in the Proposed Budget.
  - 4.5.2.3 Providing an annual recommendation to the Finance and Regulatory Services Director for the minimum asset value for the following year.
  - 4.5.2.4 Reviewing the Capital Asset Management Policies annually.

### Section 5: Capital Improvement Plan (CIP)

- 5.1 Metro will prepare, adopt and update at least annually a five-year Capital Improvement Plan (CIP). The plan will identify and set priorities for all major capital assets to be acquired or constructed by Metro. The first year of the adopted CIP shall be included in the Proposed Budget. The CIP includes all Capital and Renewal and Replacement projects with a budget of \$100,000 or more.
- 5.2 Updates to the CIP may be made at any point during the fiscal year. Updates are required under the following circumstances:
  - 5.2.1 New projects (over \$100,000) that are identified during the fiscal year and need to be initiated prior to the next fiscal year.
  - 5.2.2 Actual or anticipated expenses for projects included in the current year adopted budget increase more than 20% above the original project budget if the original budget amount is less than or equal to \$1,000,000 or 10% if the original budget amount is greater than \$1,000,000.
  - 5.2.3 Actual or anticipated expenses for projects included in the current year adopted budget require an increase in budget appropriation, regardless of the amount of increase above the original project budget.

### Section 6: Sustainability

- 6.1 All project proposals for new capital projects and renewal and replacement projects shall describe how the project supports Metro's Sustainability Plan in its efforts to reduce the environmental impact of Metro operations. When assessing capital or renewal and replacement projects for funding or prioritization, the following sustainability criteria should be applied:
  - 6.1.1 Use total cost of ownership to create project budget projections that consider the costs of operating the asset for its entire useful life, not just the initial costs.

- 6.1.2 Utilize the prioritization criteria in Metro's Sustainability Plan:
  - 6.1.2.1 Strong impacts on Metro's sustainability goals (greenhouse gas emissions, toxics, waste, water quality and habitat).
  - 6.1.2.2 Provide a strong foundation for future sustainable operations work.
  - 6.1.2.3 Leverage other investments (internal or external).
  - 6.1.2.4 Present a strong return on investment (ROI).
  - 6.1.2.5 Reduce operations and maintenance costs over time.
  - 6.1.2.6 Provide strong public visibility and/or public education opportunity.
  - 6.1.2.7 Support the region's economy.
- 6.1.3 Support the requirements and preferred qualifications of Metro's Green Building and Sustainable Procurement administrative procedures.
- 6.1.4 Prioritize projects that, through their implementation, support Metro's MWESB procurement goals, including the Sheltered Market and FOTA programs and related goals of Metro's Diversity Action Plan.
- 6.1.5 Consider economic benefits or return on investment (i.e. simple payback) on projects that have a financial benefit to Metro over the life of the investment.
- 6.2 Capital and renewal and replacement projects should be incorporated into the site-specific work plans developed for each facility that indicate how the Sustainability Plan will be implemented.

#### Section 7: Reporting

- 7.1 Capital project budget and actual reporting and status reports shall be provided as follows:
  - 7.1.1 Departments shall report to the Chief Operating Officer or designee quarterly.
  - 7.1.2 The General Manager shall report to the MERC Commission quarterly.
  - 7.1.3 The Director of Finance and Regulatory Services shall report to the Metro Council twice annually.

#### **STAFF REPORT**

# IN CONSIDERATION OF RESOLUTION NO. 18-4878, FOR THE PURPOSE OF ADOPTING THE CAPITAL IMPROVEMENT PLAN FOR FISCAL YEARS 2018-19 THROUGH 2022-23 AND RE-ADOPTING METRO'S FINANCIAL POLICIES

Date: June 21, 2018

Presented by: Tim Collier, Director, Finance and Regulatory Services

#### BACKGROUND

A. The Capital Improvement Plan (CIP) for Fiscal Years 2018-19 through 2022-23 represents Metro's long-range capital planning process. Exhibit A provides a listing of the CIP projects and their major funding sources. The resolution approves the entire five-year capital plan and directs that projects for FY 2018-19 be approved, and project expenditures for FY 2018-19 be appropriated, as amended, in the FY 2018-19 budget. If a project comes up unexpectedly during the year, departments must follow the amendment process to submit the project to Council for approval.

The table below shows the number of projects by department; Exhibit A to the Resolution shows the individual projects by department.

	Total						
	Projects	FY 2018-19	FY 2019-20	FY 2020-21	FY 2021-22	FY 2022-23	Total
Information Services	20	2,846,215	735,094	764,392	534,567	158,098	5,038,366
Parks and Nature	39	30,127,536	24,266,784	7,606,624	6,997,341	8,491,214	77,489,499
Property and Environmental Services	47	19,418,855	5,241,309	7,573,805	12,461,953	11,921,367	56,617,289
Visitor Venues- MERC	97	45,869,138	15,490,000	9,097,000	18,652,080	10,539,763	99,647,981
Visitor Venues- Oregon Zoo	21	16,488,524	24,280,911	2,670,787	1,433,732	1,422,323	46,296,277
TOTAL	224	114,750,268	70,014,098	27,712,608	40,079,673	32,532,765	285,089,412

B. This resolution also provides for the annual review and re-adoption of Metro's financial policies, including the Capital Asset Management Policies that are incorporated by reference. The policies are attached as Exhibit B to the resolution. The Council adopted an updated version of the Capital Asset Management Policies in October 2013. No further changes are recommended.

The current financial policies address six specific areas of financial management as well as a series of general policies. Several of the policies align with state laws and regulations, while others establish as agency policy certain practices that are currently in place. Highlights of those policies include:

- The policies will be reviewed annually by the Council and published in the adopted budget.
- A definition of a balanced budget is one in which current year revenues meet or exceed current year expenditures.
- Any use of fund balance in an operating fund will be fully explained in the adopted budget document.
- A study to assess the affordability of any new program will be done before the program is implemented.
- The Council's existing capital asset management policies are incorporated into this document, by reference.
- One-time revenues will be used to pay for one-time costs or added to fund balance.

#### ANALYSIS/INFORMATION

- 1. Known Opposition: None.
- 2. Legal Antecedents: Metro's adopted financial policies require the annual adoption of a Capital Improvement Plan.
- 3. Anticipated Effects: The resolution signifies the Council has reviewed and approved the CIP covering FYs 2018-19 through 2022-23.

The cost of the 224 projects planned during the five years covered by this CIP is estimated to be \$285.1 million.

This resolution is the formal instrument by which the five-year plan will be adopted. Projects with planned expenditures in FY 2018-19 will be incorporated into the adopted budget.

4. **Budget Impacts:** The plan's FY 2018-19 expenditures (\$114.8 million) will be appropriated in the FY 2018-19 Adopted Budget.

#### **RECOMMENDED ACTION**

Resolution No. 18-4878 is an important component of the annual budget process. The Chief Operating Officer recommends adoption.

Agenda Item No. 4.3

**Resolution No. 18-4874,** For the Purpose of Adopting the Annual Budget for Fiscal Year 2018-19, Making Appropriations and Levying Ad Valorem Taxes

Resolutions

Metro Council Meeting Thursday, June 21, 2018 Metro Regional Center, Council Chamber

#### BEFORE THE METRO COUNCIL

)

)

)

)

)

FOR THE PURPOSE OF ADOPTING THE ANNUAL BUDGET FOR FISCAL YEAR 2018-19, MAKING APPROPRIATIONS AND LEVYING AD VALOREM TAXES **RESOLUTION NO 18-4874A** 

Introduced by Martha Bennett, Chief Operating Officer, with the concurrence of Council President Tom Hughes

WHEREAS, the Multnomah County Tax Supervising and Conservation Commission held its public hearing on the annual Metro budget for the fiscal year beginning July 1, 2018, and ending June 30, 2019; and

WHEREAS, recommendations from the Multnomah County Tax Supervising and Conservation Commission have been received by Metro (attached as Exhibit A and made a part of the Resolution) and considered; now, therefore,

#### BE IT RESOLVED,

1. The "Fiscal Year 2018-19 Metro Budget," in the total amount of SIX HUNDRED SIXTY NINE MILLION THREE HUNDRED FIFTY NINE THOUSAND FIVE HUNDRED AND SIXTY THREE DOLLARS (669,359,563), attached hereto as Exhibit B, and the Schedule of Appropriations, attached hereto as Exhibit C, are hereby adopted.

2. The Metro Council does hereby levy ad valorem taxes, as provided in the budget adopted by Section 1 of this Resolution, at the rate of \$0.0966 per ONE THOUSAND DOLLARS (\$1,000) of assessed value for operating rate levy; at the rate of \$0.0960 per ONE THOUSAND DOLLARS (\$1,000) of assessed values for local option rate levy and in the amount of FORTY EIGHT MILLION TWO HUNDRED SEVENTY SEVEN THOUSAND EIGHT HUNDRED AND THIRTY THREE DOLLARS (\$48,277,833) for general obligation bond debt, said taxes to be levied upon taxable properties within the Metro District for the fiscal year 2018-19. The following allocation and categorization subject to the limits of Section 11b, Article XI of the Oregon Constitution constitute the above aggregate levy.

#### SUMMARY OF AD VALOREM TAX LEVY

	Subject to the General Government <u>Limitation</u>	Excluded from the Limitation
Operating Tax Rate Levy Local Option Tax Rate Levy General Obligation Bond Levy	\$0.0966/\$1,000 \$0.0960/\$1,000	\$48,277,833

3. In accordance with Section 2.02.040 of the Metro Code, the Metro Council hereby authorizes positions and expenditures in accordance with the Annual Budget adopted by Section 1 of this Resolution, and hereby appropriates funds for the fiscal year beginning July 1, 2018, from the funds and for the purposes listed in the Schedule of Appropriations, Exhibit C.

4. The Chief Operating Officer shall make the filings as required by ORS 294.458 and ORS 310.060, or as requested by the Assessor's Office of Clackamas, Multnomah, and Washington Counties.

ADOPTED by the Metro Council on this  $21^{st}$  day of June 2018.

APPROVED AS TO FORM:

Tom Hughes, Council President

Alison Kean, Metro Attorney

#### BEFORE THE METRO COUNCIL

)

)

)

)

)

FOR THE PURPOSE OF ADOPTING THE ANNUAL BUDGET FOR FISCAL YEAR 2018-19, MAKING APPROPRIATIONS AND LEVYING AD VALOREM TAXES

1

#### RESOLUTION NO 18-4874A

Introduced by Martha Bennett, Chief Operating Officer, with the concurrence of Council President Tom Hughes

WHEREAS, the Multnomah County Tax Supervising and Conservation Commission held its public hearing on the annual Metro budget for the fiscal year beginning July 1, 2018, and ending June 30, 2019; and

WHEREAS, recommendations from the Multnomah County Tax Supervising and Conservation Commission have been received by Metro (attached as Exhibit A and made a part of the Resolution) and considered; now, therefore,

#### BE IT RESOLVED,

1. The "Fiscal Year 2018-19 Metro Budget," in the total amount of SIX HUNDRED SIXTY <u>NINE MILLION THREE HUNDRED FIFTY NINE THOUSAND FIVE</u> HUNDRED AND <u>SIXTY THREE DOLLARS (669,359,563)</u>, attached hereto as Exhibit B, and the Schedule of Appropriations, attached hereto as Exhibit C, are hereby adopted.

2. The Metro Council does hereby levy ad valorem taxes, as provided in the budget adopted by Section 1 of this Resolution, at the rate of \$0.0966 per ONE THOUSAND DOLLARS (\$1,000) of assessed value for operating rate levy; at the rate of \$0.0960 per ONE THOUSAND DOLLARS (\$1,000) of assessed values for local option rate levy and in the amount of FORTY EIGHT MILLION TWO HUNDRED SEVENTY SEVEN THOUSAND EIGHT HUNDRED AND THIRTY THREE DOLLARS (\$48,277,833) for general obligation bond debt, said taxes to be levied upon taxable properties within the Metro District for the fiscal year 2018-19. The following allocation and categorization subject to the limits of Section 11b, Article XI of the Oregon Constitution constitute the above aggregate levy.

#### SUMMARY OF AD VALOREM TAX LEVY

	Subject to the General Government <u>Limitation</u>	Excluded from the Limitation
Operating Tax Rate Levy	\$0.0966/\$1,000	
Local Option Tax Rate Levy	\$0.0960/\$1,000	
General Obligation Bond Levy		\$48,277,833

3. In accordance with Section 2.02.040 of the Metro Code, the Metro Council hereby authorizes positions and expenditures in accordance with the Annual Budget adopted by Section 1 of this Resolution, and hereby appropriates funds for the fiscal year beginning July 1, 2018, from the funds and for the purposes listed in the Schedule of Appropriations, Exhibit C.

Resolution 18-4874A

Page 1 of 2

Deleted: ONE
Deleted: ONE
Deleted: EIGHTY
Deleted: THREE
Deleted: EIGHT
Deleted: EIGHTY
Deleted: TWO
Deleted: 1,183,882

4. The Chief Operating Officer shall make the filings as required by ORS 294.458 and ORS 310.060, or as requested by the Assessor's Office of Clackamas, Multnomah, and Washington Counties.

ADOPTED by the Metro Council on this  $21^{st}$  day of June 2018.

APPROVED AS TO FORM:

Tom Hughes, Council President

Alison Kean, Metro Attorney

Ì

Page 2 of 2



### Tax Supervising & Conservation Commission

PO Box 8428 Portland, Oregon 97207-8428

Telephone (503) 988-3054

Fax: (503) 988-3053

E-Mail: TSCC@ multco.us

Web Site: www.tsccmultco.com /tscc/

#### Exhibit A Resolution 18-4874A TSCC Certification - FY 18-19 Budget

June 7, 2018

Metro Council 600 NE Grand Avenue Portland , Oregon 97232

Dear President Hughes and Councilors:

The Tax Supervising and Conservation Commission met on June 7, 2018 to review, discuss and conduct a public hearing on Metro's 2018-19 Approved Budget. This hearing was conducted pursuant to ORS 294.605 to 294.705 to confirm compliance with applicable laws and to determine the adequacy of estimates necessary to support efficient and economical administration of the district.

The budget was filed timely on May 7, 2018. The Commission hereby certifies by a majority vote of members of the Commission that it has no objections or recommendations to make with respect to the budget.

For 2018-19, estimates were judged to be reasonable for the purpose shown and the document was found to be in substantial compliance with Local Budget Law. The budget estimates and levy amounts, as shown in the approved budget, are shown on the attached page.

Please file a complete copy of the adopted budget with the Commission no later than August 31, 2018.

We appreciate having the opportunity to discuss this budget with you.

Yours very truly,

TAX SUPERVISING & CONSERVATION COMMISSION

David Barringer, Chair,

ce Chair

Margo Norton, Commissioner

Dr. Mark Wubbold, Commissioner

Commissioners

David Barringer, Chair Brendan P. Watkins Margo Norton James Ofsink Dr. Mark Wubbold

Brendan P. Watkins, Commissioner

# Metro

# 2018-19 Approved Budget

		Unappropriated
	Total Budget	Portion
General Fund	125,919,312	34,348,822
Oregon Zoo Operating Fund	46,504,605	0
Parks & Natural Areas Local Option Levy Fund	21,929,408	0
GO Bond Debt Service Fund	46,765,553	0
General Asset Management Fund	39,082,290	8,778,205
Oregon Zoo Infrastructure & Animal Welfare Bond Fund	40,050,000	23,123,266
Oregon Zoo Asset Management Fund	5,535,438	0
Open Spaces Fund	314,491	0
Natural Areas Fund	32,121,208	9,631,685
General Revenue Bond Fund	25,407,493	4,137,720
MERC Fund	137,441,148	0
Solid Waste Revenue Fund	130,597,979	30,605,063
Risk Management Fund	4,507,484	45,517
Cemetery Perpetual Care Fund	717,054	667,054
Smith & Bybee Wetlands Fund	2,047,256	443,585
Community Enhancement Fund	2,243,163	9,000
	8	

Totals

661,183,882

111,789,917

Property Tax Levies, as approved by Budget Committee:	
Permanent Rate – General Government	\$0.0966 / \$ 1,000 AV
Parks/Natural Areas Local Option – General Government	\$0.0960 / \$1,000 AV
Debt Service - Not Subject to Limit	\$48,277,833

#### Exhibit B Resolution 18-4874A Budget Summary

	Audited	Audited	Amended	Proposed	Approved	Adopted	Change From
	FY 2015-16	FY 2016-17	FY 2017-18	FY 2018-19	FY 2018-19	FY 2018-19	2017-18
RESOURCES							
Beginning Fund Balance Current Revenues	227,677,373	255,825,573	247,528,697	280,322,886	280,322,886	288,290,906	16.47%
Excise Tax	18,144,768	18,830,032	18,113,406	17,774,022	17,774,022	17,774,022	(1.87%)
Construction Excise Tax	3,338,479	3,561,675	3,991,000	3,742,000	3,742,000	3,742,000	(6.24%)
Real Property Taxes	55,397,507	59,562,938	63,393,852	76,746,738	76,746,738	76,746,738	21.06%
Other Tax Revenues	46,712	47,095	43,000	46,000	46,000	46,000	6.98%
Interest Earnings	2,275,115	2,040,813	1,754,043	2,134,867	2,134,867	2,384,867	35.96%
Grants	9,104,452	12,309,776	10,299,821	12,927,538	12,927,538	12,927,538	25.51%
Local Government Shared Revenues	22,136,148	26,450,865	30,943,586	27,667,915	27,667,915	27,667,915	(10.59%)
Contributions from Governments	4,671,016	5,211,576	5,343,378	4,381,592	4,381,592	4,381,592	(18.00%)
Licenses and Permits	507,560	558,504	629,124	629,124	629,124	629,124	0.00%
Charges for Services	148,140,075	151,662,454	155,869,439	162,877,396	162,877,396	162,877,396	4.50%
Contributions from Private Sources	1,589,439	3,393,500	2,550,235	5,934,206	5,934,206	5,934,206	132.69%
Internal Charges for Services	261,427	208,088	245,535	2,546,043	2,546,043	2,546,043	936.94%
Miscellaneous Revenue	2,638,163	4,347,960	935,676	1,690,730	1,690,730	1,690,730	80.70%
Other Financing Sources	354,870	470,406	-	525,000	525,000	525,000	n/a
Bond Proceeds	33,479,164	8,153,178	62,000,000	-	-	-	(100.00%)
Subtotal Current Revenues	302,084,894	296,808,860	356,112,095	319,623,171	319,623,171	319,873,171	(10.18%)
Interfund Transfers							
Internal Service Transfers	4,587,185	5,954,878	5,689,225	5,869,821	5,869,821	5,952,128	4.62%
Interfund Reimbursements	15,935,080	16,556,552	16,831,562	17,564,115	17,564,115	17,564,115	4.35%
Interfund Loans	1,932,993	2,665,170	860,912	1,412,852	1,412,852	1,412,852	64.11%
Fund Equity Transfers	27,538,647	26,629,964	20,094,740	36,391,037	36,391,037	36,266,391	80.48%
Subtotal Interfund Transfers	49,993,905	51,806,564	43,476,439	61,237,825	61,237,825	61,195,486	40.76%
TOTAL RESOURCES	\$ 579,756,172	\$ 604,440,996	\$ 6/7 117 231	\$ 661,183,882	\$ 661,183,882	\$ 669,359,563	3.44%
TOTAL RESOURCES	\$ J19,130,112	\$ 004,440,990	\$ 047,117,231	\$ 001,105,002	\$ 001,103,002	\$ 009,559,505	3.44 /0
REQUIREMENTS							
Current Expenditures							
Personnel Services	90,552,133	93,694,403	104,993,408	113,495,316	113,495,316	113,630,871	8.23%
Materials and Services	119,906,114	130,250,240	219,763,448	185,068,177	185,068,177	189,397,730	(13.82%)
Capital Outlay	28,764,397	30,427,380	61,349,679	65,512,023	65,512,023	70,250,429	14.51%
Debt Service	34,714,050	44,039,089	44,899,768	55,125,913	55,125,913	55,263,767	23.08%
Subtotal Current Expenditures	273,936,693	298,411,112	431,006,303	419,201,429	419,201,429	428,542,797	(0.57%)
Interfund Transfers							
Internal Service Transfers	4,587,185	5,954,878	5,689,225	5,869,821	5,869,821	5,952,128	4.62%
Interfund Reimbursements	15,935,080	16,556,552	16,831,562	17,564,115	17,564,115	17,564,115	4.35%
Fund Equity Transfers	27,538,647	26,629,964	20,094,740	36,391,037	36,391,037	36,266,391	80.48%
Interfund Loans	1,932,993	2,665,170	860,912	1,412,852	1,412,852	1,412,852	64.11%
Subtotal Interfund Transfers	49,993,905	51,806,564	43,476,439	61,237,825	61,237,825	61,195,486	40.76%
Contingency	-	-	89,583,393	68,954,711	68,954,711	67,831,363	(24.28%)
Unappropriated Fund Balance	255,825,574	254,223,320	83,051,096	111,789,917	111,789,917	111,789,917	34.60%
Subtotal Contigency/Ending Balance	255,825,574	254,223,320	172,634,489	180,744,628	180,744,628	179,621,280	4.05%
	¢ EZO ZEC 470	¢ c04 440 00c	¢ 647 447 004	¢ cc4 493 993	¢ cc4 402 002	¢ 660 250 562	2 4 4 9/
TOTAL REQUIREMENTS	\$ 579,756,172				\$ 661,183,882		3.44%
FULL-TIME EQUIVALENTS	844.05	860.66	889.56	915.26	915.26	918.76	3.28%
FTE CHANGE FROM FY 2017-18 AMEN	IDED BUDGET						29.20

## Exhibit C Resolution 18-4874A FY 2018-19 Schedule of Appropriations

	Proposed Budget	Adopted Budget	Adopted Budget	Change from Approved
GENERAL FUND				
Council	5,214,361	5,214,361	5,263,816	49,455
Office of the Auditor	764,147	764,147	764,147	-
Office of Metro Attorney	2,733,469	2,733,469	2,733,469	-
Information Services	6,075,878	6,075,878	6,249,309	173,431
Communications	2,047,803	2,047,803	2,072,803	25,000
Finance and Regulatory Services	5,469,072	5,469,072	5,469,072	-
Human Resources	3,332,673	3,332,673	3,332,673	
Property and Environmental Services	2,543,932	2,543,932	2,747,207	203,275
Parks and Nature	12,366,653	12,366,653	12,608,665	242,012
Planning and Development Department	17,984,625	17,984,625	18,414,697	430,072
Research Center	4,880,801	4,880,801	5,188,753	307,952
Special Appropriations	4,283,548	4,283,548	4,341,262	57,714
Non-Departmental	4,205,540	4,205,540	4,541,202	57,7
Debt Service	2,090,587	2,090,587	2,090,587	-
Interfund Transfers	18,958,941	18,958,941	19,096,795	137,854
Contingency	2,824,000	2,824,000	2,636,146	(187,854)
Total Appropriations	91,570,490	91,570,490	93,009,401	1,438,911
Unappropriated Balance	34,348,822	34,348,822	34,348,822	1,-50,511
Total Fund Requirements	\$125,919,312	\$125,919,312	\$127,358,223	\$1,438,911
Non-Departmental Interfund Transfers	50,000	50,000	50,000	
Total Appropriations	50,000	50,000	50,000	-
Unappropriated Balance	667,054	667,054	667,054	-
Total Fund Requirements	\$717,054	\$717,054	\$717,054	\$0
COMMUNITY ENHANCEMENT FUND				
Property and Environmental Services	1,347,728	1,347,728	1,347,728	
			1,5 17,7 20	-
Non-Departmental			1,5 17 1 20	-
Non-Departmental Interfund Transfers	867,435	867,435	867,435	-
•	867,435 19,000	867,435 19,000		-
Interfund Transfers			867,435	-
Interfund Transfers Contingency	19,000	19,000	867,435 19,000	
Interfund Transfers Contingency Total Appropriations Unappropriated Balance	19,000 2,234,163	19,000 2,234,163	867,435 19,000 2,234,163	
Interfund Transfers Contingency Total Appropriations Unappropriated Balance	19,000 2,234,163 9,000	19,000 2,234,163 9,000	867,435 19,000 2,234,163 9,000	
Interfund Transfers Contingency Total Appropriations Unappropriated Balance Total Fund Requirements GENERAL ASSET MANAGEMENT FUND	19,000 2,234,163 9,000	19,000 2,234,163 9,000	867,435 19,000 2,234,163 9,000	
Interfund Transfers Contingency Total Appropriations Unappropriated Balance Total Fund Requirements GENERAL ASSET MANAGEMENT FUND Asset Management Program	19,000 2,234,163 9,000 <b>\$2,243,163</b>	19,000 2,234,163 9,000 <b>\$2,243,163</b>	867,435 19,000 2,234,163 9,000 <b>\$2,243,163</b>	
Interfund Transfers Contingency Total Appropriations Unappropriated Balance Total Fund Requirements GENERAL ASSET MANAGEMENT FUND Asset Management Program Non-Departmental	19,000 2,234,163 9,000 <b>\$2,243,163</b> 18,867,046	19,000 2,234,163 9,000 <b>\$2,243,163</b> 18,867,046	867,435 19,000 2,234,163 9,000 <b>\$2,243,163</b> 19,539,124	672,078
Interfund Transfers Contingency Total Appropriations Unappropriated Balance Total Fund Requirements GENERAL ASSET MANAGEMENT FUND Asset Management Program Non-Departmental Interfund Transfers	19,000 2,234,163 9,000 <b>\$2,243,163</b> 18,867,046 744,500	19,000 2,234,163 9,000 <b>\$2,243,163</b> 18,867,046 744,500	867,435 19,000 2,234,163 9,000 <b>\$2,243,163</b> 19,539,124 382,000	672,078 (362,500)
Interfund Transfers Contingency Unappropriated Balance Total Fund Requirements GENERAL ASSET MANAGEMENT FUND Asset Management Program Non-Departmental Interfund Transfers Contingency	19,000 2,234,163 9,000 <b>\$2,243,163</b> 18,867,046 744,500 10,692,539	19,000 2,234,163 9,000 <b>\$2,243,163</b> 18,867,046 744,500 10,692,539	867,435 19,000 2,234,163 9,000 <b>\$2,243,163</b> 19,539,124 382,000 11,042,539	672,078 (362,500) 350,000
Interfund Transfers Contingency Unappropriated Balance Total Fund Requirements GENERAL ASSET MANAGEMENT FUND Asset Management Program Non-Departmental Interfund Transfers Contingency Total Appropriations	19,000 2,234,163 9,000 <b>\$2,243,163</b> 18,867,046 744,500 10,692,539 30,304,085	19,000 2,234,163 9,000 <b>\$2,243,163</b> 18,867,046 744,500 10,692,539 30,304,085	867,435 19,000 2,234,163 9,000 <b>\$2,243,163</b> 19,539,124 382,000 11,042,539 30,963,663	672,078 (362,500) 350,000
Interfund Transfers Contingency Total Appropriations Unappropriated Balance Total Fund Requirements GENERAL ASSET MANAGEMENT FUND Asset Management Program Non-Departmental Interfund Transfers Contingency	19,000 2,234,163 9,000 <b>\$2,243,163</b> 18,867,046 744,500 10,692,539	19,000 2,234,163 9,000 <b>\$2,243,163</b> 18,867,046 744,500 10,692,539	867,435 19,000 2,234,163 9,000 <b>\$2,243,163</b> 19,539,124 382,000 11,042,539	672,078 (362,500) 350,000 659,578
Interfund Transfers Contingency Total Appropriations Unappropriated Balance Total Fund Requirements GENERAL ASSET MANAGEMENT FUND Asset Management Program Non-Departmental Interfund Transfers Contingency Total Appropriations Unappropriated Balance	19,000 2,234,163 9,000 <b>\$2,243,163</b> 18,867,046 744,500 10,692,539 30,304,085 8,778,205	19,000 2,234,163 9,000 <b>\$2,243,163</b> 18,867,046 744,500 10,692,539 30,304,085 8,778,205	867,435 19,000 2,234,163 9,000 <b>\$2,243,163</b> 19,539,124 382,000 11,042,539 30,963,663 8,778,205	672,078 (362,500) 350,000 659,578
Interfund Transfers Contingency Total Appropriations Unappropriated Balance Total Fund Requirements GENERAL ASSET MANAGEMENT FUND Asset Management Program Non-Departmental Interfund Transfers Contingency Total Appropriations Unappropriated Balance Total Fund Requirements GENERAL OBLIGATION DEBT SERVICE FUND	19,000 2,234,163 9,000 <b>\$2,243,163</b> 18,867,046 744,500 10,692,539 30,304,085 8,778,205	19,000 2,234,163 9,000 <b>\$2,243,163</b> 18,867,046 744,500 10,692,539 30,304,085 8,778,205	867,435 19,000 2,234,163 9,000 <b>\$2,243,163</b> 19,539,124 382,000 11,042,539 30,963,663 8,778,205	672,078 (362,500) 350,000 659,578
Interfund Transfers Contingency Total Appropriations Unappropriated Balance Total Fund Requirements GENERAL ASSET MANAGEMENT FUND Asset Management Program Non-Departmental Interfund Transfers Contingency Total Appropriations Unappropriated Balance Total Fund Requirements GENERAL OBLIGATION DEBT SERVICE FUND Non-Departmental	19,000 2,234,163 9,000 \$2,243,163 18,867,046 744,500 10,692,539 30,304,085 8,778,205 \$39,082,290	19,000 2,234,163 9,000 \$2,243,163 18,867,046 744,500 10,692,539 30,304,085 8,778,205 \$39,082,290	867,435 19,000 2,234,163 9,000 <b>\$2,243,163</b> 19,539,124 382,000 11,042,539 30,963,663 8,778,205 <b>\$39,741,868</b>	672,078 (362,500) 350,000 659,578
Interfund Transfers Contingency Total Appropriations Unappropriated Balance Total Fund Requirements GENERAL ASSET MANAGEMENT FUND Asset Management Program Non-Departmental Interfund Transfers Contingency Total Appropriations Unappropriated Balance Total Fund Requirements GENERAL OBLIGATION DEBT SERVICE FUND	19,000 2,234,163 9,000 <b>\$2,243,163</b> 18,867,046 744,500 10,692,539 30,304,085 8,778,205	19,000 2,234,163 9,000 <b>\$2,243,163</b> 18,867,046 744,500 10,692,539 30,304,085 8,778,205	867,435 19,000 2,234,163 9,000 <b>\$2,243,163</b> 19,539,124 382,000 11,042,539 30,963,663 8,778,205	

# FY 2018-19 Schedule of Appropriations

		Proposed Budget	Adopted Budget	Adopted Budget	Change from Approved
GENERAL REVENUE BOND	FUND	-	-	-	
Bond Account					
Debt Service		6,269,773	6,269,773	6,407,627	137,854
Interfund Transfers		15,000,000	15,000,000	15,100,000	100,000
	Total Appropriations	21,269,773	21,269,773	21,507,627	237,854
Unappropriated Balance		4,137,720	4,137,720	4,137,720	-
Total Fund Requirements		\$25,407,493	\$25,407,493	\$25,645,347	\$237,854
MERC FUND					
MERC		106,473,904	106,473,904	109,197,350	2,723,446
Non-Departmental		100,170,000	100,170,501	,	, , ,
Interfund Transfers		6,725,855	6,725,855	6,725,855	-
Contingency		24,241,389	24,241,389	23,073,202	(1,168,187)
contangency	Total Appropriations	137,441,148	137,441,148	138,996,407	1,555,259
Total Fund Requirements	rotarrippropriations	\$137,441,148	\$137,441,148	\$138,996,407	\$1,555,259
NATURAL AREAS FUND					
Parks and Nature		15,451,657	15,451,657	15,451,657	-
Non-Departmental		2 227 502	2 227 502	2 227 502	
Interfund Transfers		3,227,582	3,227,582	3,227,582	-
Contingency		3,810,284	3,810,284	3,810,284	-
	Total Appropriations	22,489,523	22,489,523	22,489,523	-
Unappropriated Balance		9,631,685	9,631,685	9,631,685	-
Total Fund Requirements		\$32,121,208	\$32,121,208	\$32,121,208	\$0
OPEN SPACES FUND					
Parks and Nature		184,491	184,491	202,940	18,449
Non-Departmental					
Interfund Transfers		130,000	130,000	130,000	-
	Total Appropriations	314,491	314,491	332,940	18,449
Total Fund Requirements		\$314,491	\$314,491	\$332,940	\$18,449
OREGON ZOO ASSET MAN	AGEMENT FUND				
Visitor Venues - Oregon Zoo		4,607,241	4,607,241	5,057,241	450,000
Non-Departmental	,	1,007,211	1,007,211	5,057,211	
Non Departmental					
Contingency		928 197	928 197	893 197	(35,000)
Contingency	Total Appropriations	928,197 5 535 438	928,197 5 535 438	893,197 5 950 438	(35,000)
	Total Appropriations	5,535,438	928,197 5,535,438 <b>\$5,535,438</b>	893,197 5,950,438 <b>\$5,950,438</b>	415,000
Total Fund Requirements		5,535,438 <b>\$5,535,438</b>	5,535,438	5,950,438	
Total Fund Requirements OREGON ZOO INFRASTRUC	TURE/ANIMAL WELFAR	5,535,438 <b>\$5,535,438</b> E FUND	5,535,438 <b>\$5,535,438</b>	5,950,438 <b>\$5,950,438</b>	415,000 <b>\$415,000</b>
Total Fund Requirements OREGON ZOO INFRASTRUC Visitor Venues - Oregon Zoo	TURE/ANIMAL WELFAR	5,535,438 <b>\$5,535,438</b>	5,535,438	5,950,438	415,000
Total Fund Requirements OREGON ZOO INFRASTRUC Visitor Venues - Oregon Zoo Non-Departmental	CTURE/ANIMAL WELFAR	5,535,438 <b>\$5,535,438</b> E FUND 13,980,087	5,535,438 <b>\$5,535,438</b> 13,980,087	5,950,438 <b>\$5,950,438</b> 14,605,087	415,000 <b>\$415,000</b>
Total Fund Requirements OREGON ZOO INFRASTRUC Visitor Venues - Oregon Zoc Non-Departmental Interfund Transfers	CTURE/ANIMAL WELFAR	5,535,438 \$5,535,438 E FUND 13,980,087 446,647	5,535,438 \$5,535,438 13,980,087 446,647	5,950,438 \$5,950,438 14,605,087 446,647	415,000 <b>\$415,000</b>
Total Fund Requirements OREGON ZOO INFRASTRUC Visitor Venues - Oregon Zoo Non-Departmental	CTURE/ANIMAL WELFAR	5,535,438 \$5,535,438 E FUND 13,980,087 446,647 2,500,000	5,535,438 \$5,535,438 13,980,087 446,647 2,500,000	5,950,438 \$5,950,438 14,605,087 446,647 2,500,000	415,000 \$415,000 625,000 - -
Total Fund Requirements OREGON ZOO INFRASTRUC Visitor Venues - Oregon Zoc Non-Departmental Interfund Transfers Contingency	CTURE/ANIMAL WELFAR	5,535,438 <b>\$5,535,438</b> <b>E FUND</b> 13,980,087 446,647 2,500,000 16,926,734	5,535,438 <b>\$5,535,438</b> 13,980,087 446,647 2,500,000 16,926,734	5,950,438 <b>\$5,950,438</b> 14,605,087 446,647 2,500,000 17,551,734	415,000 <b>\$415,000</b>
Total Fund Requirements OREGON ZOO INFRASTRUC Visitor Venues - Oregon Zoc Non-Departmental Interfund Transfers Contingency Unappropriated Balance	CTURE/ANIMAL WELFAR	5,535,438 <b>\$5,535,438</b> <b>E FUND</b> 13,980,087 446,647 2,500,000 16,926,734 23,123,266	5,535,438 <b>\$5,535,438</b> 13,980,087 446,647 2,500,000 16,926,734 23,123,266	5,950,438 <b>\$5,950,438</b> 14,605,087 446,647 2,500,000 17,551,734 23,123,266	415,000 \$415,000 625,000 - - 625,000 -
Total Fund Requirements OREGON ZOO INFRASTRUC Visitor Venues - Oregon Zoc Non-Departmental Interfund Transfers Contingency Unappropriated Balance	CTURE/ANIMAL WELFAR	5,535,438 <b>\$5,535,438</b> <b>E FUND</b> 13,980,087 446,647 2,500,000 16,926,734	5,535,438 <b>\$5,535,438</b> 13,980,087 446,647 2,500,000 16,926,734	5,950,438 <b>\$5,950,438</b> 14,605,087 446,647 2,500,000 17,551,734	415,000 \$415,000 625,000 - -
Total Fund Requirements OREGON ZOO INFRASTRUC Visitor Venues - Oregon Zoc Non-Departmental Interfund Transfers Contingency Unappropriated Balance	Total Appropriations	5,535,438 <b>\$5,535,438</b> <b>E FUND</b> 13,980,087 446,647 2,500,000 16,926,734 23,123,266	5,535,438 <b>\$5,535,438</b> 13,980,087 446,647 2,500,000 16,926,734 23,123,266	5,950,438 <b>\$5,950,438</b> 14,605,087 446,647 2,500,000 17,551,734 23,123,266	415,000 \$415,000 625,000 - - 625,000 -
Total Fund Requirements OREGON ZOO INFRASTRUC Visitor Venues - Oregon Zoc Non-Departmental Interfund Transfers Contingency Unappropriated Balance Total Fund Requirements	Total Appropriations	5,535,438 <b>\$5,535,438</b> <b>E FUND</b> 13,980,087 446,647 2,500,000 16,926,734 23,123,266	5,535,438 <b>\$5,535,438</b> 13,980,087 446,647 2,500,000 16,926,734 23,123,266	5,950,438 <b>\$5,950,438</b> 14,605,087 446,647 2,500,000 17,551,734 23,123,266	415,000 \$415,000 625,000 - - 625,000 -
Total Fund Requirements OREGON ZOO INFRASTRUC Visitor Venues - Oregon Zoo Non-Departmental Interfund Transfers Contingency Unappropriated Balance Total Fund Requirements OREGON ZOO OPERATING	Total Appropriations	5,535,438 \$5,535,438 E FUND 13,980,087 446,647 2,500,000 16,926,734 23,123,266 \$40,050,000	5,535,438 \$5,535,438 13,980,087 446,647 2,500,000 16,926,734 23,123,266 \$40,050,000	5,950,438 \$5,950,438 14,605,087 446,647 2,500,000 17,551,734 23,123,266 \$40,675,000	415,000 \$415,000 625,000 - - 625,000 -
Total Fund Requirements OREGON ZOO INFRASTRUC Visitor Venues - Oregon Zoo Non-Departmental Interfund Transfers Contingency Unappropriated Balance Total Fund Requirements OREGON ZOO OPERATING Visitor Venues - Oregon Zoo Non-Departmental	Total Appropriations	5,535,438 \$5,535,438 E FUND 13,980,087 446,647 2,500,000 16,926,734 23,123,266 \$40,050,000 40,147,743	5,535,438 \$5,535,438 13,980,087 446,647 2,500,000 16,926,734 23,123,266 \$40,050,000 40,147,743	5,950,438 <b>\$5,950,438</b> 14,605,087 446,647 2,500,000 17,551,734 23,123,266 <b>\$40,675,000</b> 40,147,743	415,000 \$415,000 625,000 - - 625,000 -
Total Fund Requirements OREGON ZOO INFRASTRUC Visitor Venues - Oregon Zoo Non-Departmental Interfund Transfers Contingency Unappropriated Balance Total Fund Requirements OREGON ZOO OPERATING Visitor Venues - Oregon Zoo Non-Departmental Interfund Transfers	Total Appropriations	5,535,438 \$5,535,438 E FUND 13,980,087 446,647 2,500,000 16,926,734 23,123,266 \$40,050,000 40,147,743 4,656,862	5,535,438 \$5,535,438 13,980,087 446,647 2,500,000 16,926,734 23,123,266 \$40,050,000 40,147,743 4,656,862	5,950,438 <b>\$5,950,438</b> 14,605,087 446,647 2,500,000 17,551,734 23,123,266 <b>\$40,675,000</b> 40,147,743 4,656,862	415,000 \$415,000 625,000 - - 625,000 -
Total Fund Requirements OREGON ZOO INFRASTRUC Visitor Venues - Oregon Zoo Non-Departmental Interfund Transfers Contingency Unappropriated Balance Total Fund Requirements OREGON ZOO OPERATING Visitor Venues - Oregon Zoo Non-Departmental	Total Appropriations	5,535,438 \$5,535,438 E FUND 13,980,087 446,647 2,500,000 16,926,734 23,123,266 \$40,050,000 40,147,743	5,535,438 \$5,535,438 13,980,087 446,647 2,500,000 16,926,734 23,123,266 \$40,050,000 40,147,743	5,950,438 <b>\$5,950,438</b> 14,605,087 446,647 2,500,000 17,551,734 23,123,266 <b>\$40,675,000</b> 40,147,743	415,000 \$415,000 625,000 - - 625,000 -

# FY 2018-19 Schedule of Appropriations

	Proposed Budget	Adopted Budget	Adopted Budget	Change from Approved
PARKS AND NATURAL AREAS LOCAL OPTION LEV	5	<b>j</b>		
Parks and Nature	14,219,155	14,219,155	15,444,385	1,225,230
Special Appropriations	1,000,000	1,000,000	1,230,000	230,000
Non-Departmental				
Interfund Transfers	4,111,333	4,111,333	4,111,333	-
Contingency	2,598,920	2,598,920	2,598,920	-
Total Appropriations	21,929,408	21,929,408	23,384,638	1,455,230
Total Fund Requirements	\$21,929,408	\$21,929,408	\$23,384,638	\$1,455,230
RISK MANAGEMENT				
Finance and Regulatory Services	3,701,112	3,701,112	3,701,112	-
Non-Departmental				
Contingency	760,855	760,855	760,855	-
Total Appropriations	4,461,967	4,461,967	4,461,967	-
Unappropriated Balance	45,517	45,517	45,517	-
Total Fund Requirements	\$4,507,484	\$4,507,484	\$4,507,484	\$0
SMITH AND BYBEE WETLANDS FUND Parks and Nature	525,000	525,000	525,000	-
Non-Departmental				
Interfund Transfers	78,671	78,671	78,671	-
Contingency	1,000,000	1,000,000	1,000,000	-
Total Appropriations	1,603,671	1,603,671	1,603,671	-
Unappropriated Balance	443,585	443,585	443,585	-
Total Fund Requirements	\$2,047,256	\$2,047,256	\$2,047,256	\$0
SOLID WASTE FUND				
Property and Environmental Services Non-Departmental	75,873,390	75,873,390	77,643,790	1,770,400
Interfund Transfers	6,239,999	6,239,999	6,322,306	82,307
Contingency	17,879,527	17,879,527	17,797,220	(82,307)
Total Appropriations	99,992,916	99,992,916	101,763,316	1,770,400
Unappropriated Balance	30,605,063	30,605,063	30,605,063	-
Total Fund Requirements	\$130,597,979	\$130,597,979	\$132,368,379	\$1,770,400
Total Appropriations Total Unappropriated Balance	549,393,965 111,789,917	549,393,965 111,789,917	557,569,646 111,789,917	8,175,681 -
TOTAL BUDGET	\$661,183,882	\$661,183,882	\$669,359,563	\$8,175,681

#### STAFF REPORT

CONSIDERATION OF RESOLUTION 18-4874A ADOPTING THE ANNUAL BUDGET FOR FISCAL YEAR 2018-19, MAKING APPROPRIATIONS AND LEVYING AD VALOREM TAXES

Date: June 21, 2018

Presented by: Martha Bennett Chief Operating Officer

#### BACKGROUND

I have forwarded to the Metro Council for consideration and approval my proposed budget for fiscal year 2018-19.

Metro Council action, through Resolution No. 18-4874A is the final step in the process for the adoption of Metro's operating financial plan for the forthcoming fiscal year. Final action by the Metro Council to adopt this plan must be completed by June 30, 2018.

Once the budget plan for fiscal year 2018-19 was approved by the Metro Council on May 3, 2018, the number of funds and the maximum tax levy cannot be amended without review and certification by the Tax Supervising and Conservation Commission. Adjustments, if any, by the Metro Council to increase the level of expenditures in a fund are limited to no more than 10 percent of the total value of any fund's expenditures in the period between Metro Council approval in early May 2018 and adoption in June 2018.

Exhibit A to this Resolution is attached subsequent to the Tax Supervising and Conservation Commission hearing June 7, 2018. Exhibits B and C of the Resolution are attached subsequent to Council action on June 14, 2018.

#### ANALYSIS/INFORMATION

1. **Known Opposition** – Metro Council hearings were held on the Proposed Budget on April 12, 2018 and May 3, 2018. Opportunities for public comments were provided. No opposition to any portion of the budget was identified at those times.

2. **Legal Antecedents** – The preparation, review and adoption of Metro's annual budget is subject to the requirements of Oregon Budget Law, ORS Chapter 294. Oregon Revised Statutes 294.635 requires that Metro prepare and submit its approved budget to the Tax Supervising and Conservation Commission by May 15, 2018. The Commission held a hearing on June 7, 2018 for the purpose of receiving information from the public regarding the Metro Council's approved budget. Following the hearing, the Commission certified the budget to the Metro Council for adoption and did not provide recommendations to the Metro Council regarding any aspect of the budget.

3. Anticipated Effects – Adoption of this Resolution will put into effect the annual FY 2018-19 budget, effective July 1, 2018.

4. **Budget Impacts** – The total amount of the proposed FY 2018-19 annual budget is \$669,359,563 and 918.76 FTE.

## **RECOMMENDED ACTION**

The Chief Operating Officer recommends adoption of Resolution No. 18-4874A

Agenda Item No. 5.1

**Ordinance No. 18-1423,** For the Purpose of Determining that Affordable Housing is a Matter of Metropolitan Concern and Undertaking an Affordable Housing Function

First Read Ordinance

Metro Council Meeting Thursday, June 21, 2018 Metro Regional Center, Council Chamber

#### BEFORE THE METRO COUNCIL

)

)

)

)

)

FOR THE PURPOSE OF DETERMINING THAT AFFORDABLE HOUSING IS A MATTER OF METROPOLITAN CONCERN AND UNDERTAKING AN AFFORDABLE HOUSING FUNCTION ORDINANCE NO. 18-1423

Introduced by the Metro Council

WHEREAS, both nationally and in the Metro region, rents and housing prices are rising faster than incomes, increasingly limiting mid-and lower-income households to neighborhoods farther from jobs, transit, social services and other services and amenities; and

WHEREAS, in 2015, in partnership with Oregon Opportunity Network, Metro researched strategies from around the country, engaging experts and stakeholders to identify the most pressing barriers to making housing affordable and uncover promising solutions, with guidance from a technical work group with diverse expertise on housing issues; and

WHEREAS, in 2015, Metro created the Equitable Housing Initiative to better coordinate efforts already underway and find shared understanding of needs, opportunities and best practices, supporting local jurisdictions, housing developers and advocates to put those best practices to work and build their own capacity to conduct research and develop policies and resources; and

WHEREAS, in 2016, Metro and its regional partners convened a regional housing summit to dig deeper into a challenge that has been called a state of emergency by advocates and local and state officials; and

WHEREAS, in early 2018 Metro convened two advisory committees of experts and stakeholders totaling more than 50 members, funded community partner engagement with diverse residents throughout the region, and gathered input from leaders of communities large and small; and

WHEREAS, national economic forces and growth patterns have pushed the affordable housing crisis in metropolitan regions across the country, and strong continuing growth has impacts across city and county lines, making a regional approach appropriate and necessary in addition to the ongoing local efforts aimed at easing the crisis; and

WHEREAS, Title 7 Housing Choice of Metro Code Chapter 3.07 Urban Growth Management Functional Plan, Metro Code Section 3.07.750 Technical Assistance, encourages cities and counties to take advantage of the programs of technical and financial assistance provided by Metro to help achieve the goal; and

WHEREAS, on January 25, 2007, the Metro Council amended and adopted the Regional Framework Plan and the Metro Code, via Ordinance No. 06-1129B, which took effect on April 25, 2007 ("For the Purpose of Amending the Regional Framework Plan to Revise Metro Policies on Housing Choice and Affordable Housing and Amending Metro Code Sections 3.07.710 through 3.07.760 to Implement the New Policies"); and

WHEREAS, on January 15, 2009, the Metro Council adopted Ordinance No. 08-1204A ("For the Purpose of Determining that Implementing Transit-Oriented Development is a Matter of Metropolitan Concern"), which provides strategic investment to help more people live, work and shop in

neighborhoods served by transit, and which has been also used as a tool to provide funding for affordable housing in neighborhoods served by transit;

WHEREAS, the Metro Council has acknowledged that continued and accelerated population growth is likely to negatively affect the availability and affordability of housing in the Metro region, and that the lack of sufficient funding for affordable housing remains a major barrier to the production of affordable housing; and

WHEREAS, it is the Metro Council's goal that the Metro region grow and reinvest in ways that assure a high quality of life for residents of all incomes, races and ethnicity, including the development and preservation of housing affordable to families and individuals of modest means in mixed-use, walkable neighborhoods close to services and public transit; and

WHEREAS, the Metro Charter, adopted in 1992 by the region's voters, charges the agency with "planning and policy making to preserve and enhance the quality of life and the environment for ourselves and future generations;" and the long-range regional blueprint for compact and efficient growth adopted by the Metro Council in 1995 and six desired regional outcomes adopted by the council in 2010 further position housing choice in vibrant communities as central to creating a livable region for all; and

WHEREAS, Chapter II Section 4 of the Metro Charter, entitled "Jurisdiction of Metro," provides that, "Metro has jurisdiction over matters of metropolitan concern. Matters of metropolitan concern include the powers granted to and duties imposed on Metro by current and future state law and those matters the Council by ordinance determines to be of metropolitan concern. The Council shall specify by ordinance the extent to which Metro exercises jurisdiction over matters of metropolitan concern"; and

WHEREAS, Chapter II Section 7 (1) of the Metro Charter, entitled "Assumption Ordinance," provides that "The Council shall approve by ordinance the undertaking by Metro of any function not authorized by Sections 5 and 6 of this charter. The ordinance shall contain a finding that the function is of metropolitan concern and the reasons it is appropriate for Metro to undertake it;" Section 7(2)(a) of the Metro Charter provides that an ordinance authorizing provision or regulation by Metro of a local government service function must be approved by the voters of Metro or a majority of the members of the Metropolitan Policy Advisory Committee ("MPAC"), and voter approval occurs by "approval of a referred measure (1) authorizing the function or (2) relating to finances and authorizing financing or identifying funds to be used for exercise of the function"; and

WHEREAS, in February of 2010 the Metro Council passed Ordinance No. 10-1231B ("For the Purpose of Determining That Providing Financial Resources to Increase the Supply of Affordable Housing is a Matter of Metropolitan Concern") ("2010 Affordable Housing Ordinance"), which including the finding that "providing Metro funding for increasing the Metro region's supply of affordable housing is a function of metropolitan concern" and "undert[aking] jurisdiction over increasing the Metro Area's supply of affordable housing, by utilizing Metro funds to provide short-term loans to assist in the development of additional affordable housing in the Metro Area," and identified \$850,000 in limited duration funds to "aid in the construction of ownership or rental housing for persons and families of below average incomes in the centers, corridors and station areas designated for growth in Metro's 2040 Regional Framework Plan, with such available for uses such as pre-development work, land acquisition and construction"; and

WHEREAS, the need for affordable housing has dramatically increased in the Metro region in the years following the 2010 Affordable Housing Ordinance, and despite the efforts of Metro and local governments and others to increase affordable housing, the demand for affordable housing is outpacing

the funding and supply, and the need goes well beyond the funding levels undertaken in the 2010 Affordable Housing Ordinance; and

WHEREAS, the Oregon legislature has placed on the November 2018 ballot a constitutional amendment that would facilitate financing of affordable housing with general obligation bonds by allowing general obligation bond funds to be used together with funds from non-governmental entities;

WHEREAS, on June 7, 2018 Metro referred to the voters a measure that would authorize financing for affordable housing in the Metro region by the proposed issuance of \$652.8 million in general obligation bonds to provide affordable housing for low-income families, seniors, veterans and people with disabilities in the Metro region; and Metro will work with local government partners and other stakeholders that currently provide affordable housing development, funding and services in the region; and the bond proceeds will allow Metro and its local government partners to increase the regional supply of affordable housing with a much greater impact; Now Therefore:

#### THE METRO COUNCIL ORDAINS AS FOLLOWS:

- 1. In accordance with Metro Charter Chapter II, Sections 4, 7(1) and 7(2)(a), the Metro Council finds that affordable housing is a matter of metropolitan concern; and Metro assumes and undertakes jurisdiction over affordable housing, including but not limited to granting bond funds to local governments and/or local housing authorities, and for Metro and local governments and/or local housing authorities to finance, acquire, develop, redevelop, preserve, own, operate and/or manage affordable housing and land for affordable housing in the Metro region; such assumption and undertaking shall be effective upon voter approval of a referred affordable housing measure authorizing financing or identifying funds to be used for exercising the foregoing affordable housing activities.
- 2. In accordance with Metro Charter Chapter II, Section 7(1), Metro's undertaking and assumption of the function referenced above is supported and justified by the recitals set forth herein and by the Metro Council's findings contained in the 2015 Equitable Housing Initiative, the 2006 Regional Housing Choices Implementation Strategy report, which recommended that Metro should direct effort towards development of new resources for affordable housing and advocate for increased funding at the Federal, State, and regional levels; by the findings set forth in the 2010 Affordable Housing Ordinance; and by the evidence indicating that a coordinated regional approach, in addition to the existing local efforts, is needed to address the region's affordable housing crisis.

ADOPTED by the Metro Council this \_\_\_\_\_ day of \_\_\_\_\_ 2018.

Tom Hughes, Council President

Approved as to Form:

Attest:

Miranda Mishan, Recording Secretary

Alison R. Kean, Metro Attorney

#### STAFF REPORT

# IN CONSIDERATION OF ORDINANCE NO. 18-1423, FOR THE PURPOSE OF DETERMINING THAT AFFORDABLE HOUSING IS A MATTER OF METROPOLITAN CONCERN AND UNDERTAKING AN AFFORDABLE HOUSING FUNCTION

Date: June 21, 2018

Prepared by: Office of Metro Attorney

#### BACKGROUND

This ordinance declares affordable housing a matter of metropolitan concern, and assumes and undertakes Metro jurisdiction over affordable housing, including but not limited to granting bond funds to local governments and/or local housing authorities, and for Metro and local governments and/or local housing authorities to finance, acquire, develop, re-develop, preserve, own, operate and/or manage affordable housing and land for affordable housing in the Metro region. In accordance with the Metro Charter, such assumption and undertaking shall be effective upon voter approval of a referred affordable housing measure authorizing financing or identifying funds to be used for exercising these affordable housing activities.

Metro's undertaking and assumption of the affordable housing function is supported and justified by Metro's partnership with Oregon Opportunity Network, wherein Metro researched strategies from around the country, engaging experts and stakeholders to identify the most pressing barriers to making housing affordable and uncover promising solutions, with guidance from a technical work group with diverse expertise on housing issues; and Metro's Equitable Housing Initiative which coordinated efforts already underway and sought shared understanding of needs, opportunities and best practices, supporting local jurisdictions, housing developers and advocates to put build their capacity to conduct research and develop policies and resources; and Metro's in 2016 convening of its regional partners in a regional housing summit. Metro's undertaking and assumption of an affordable housing function is also supported by the work of two advisory committees of experts and stakeholders convened by Metro in 2018, totaling more than 50 members, which funded community partner engagement with diverse residents throughout the region, and gathered input from leaders of communities large and small

The affordable housing function also builds on Metro's past determination that providing financial resources to increase the supply of affordable housing is a matter of metropolitan concern (Ordinance 10-1231B, "For the Purpose of Determining That Providing Financial Resources To Increase The Supply Of Affordable Housing Is A Matter Of Metropolitan Concern"). In that 2010 Ordinance, the Metro Council authorized the utilization of Metro funds to provide short-term loans to assist in the development of additional affordable housing in the Metro Area, and identified \$850,000 in limited duration funds to "aid in the construction of ownership or rental housing for persons and families of below average incomes in the centers, corridors and station areas designated for growth in Metro's 2040 Regional Framework Plan, with such available for uses such as pre-development work, land acquisition and construction." The Metro Council's decision to allocate those funds was rooted in a series of actions that recognized affordable housing supply as an important issue in the region, including:

- Fundamental 7 of the Metro Council's Regional Framework Plan which charges Metro to "enable communities to provide diverse housing options for all residents by providing a mix of housing types as well as affordable housing."
- Chapter 1.3.1 of the Regional Framework Plan which states that it is the policy of the Metro Council to encourage affordable housing opportunities by addressing current and Staff Report to Ordinance No. 18-XXX Page 1 of 2

future supply of affordable housing production goals.

- Resolution No. 08-3940, adopted by the Metro Council in June 2008, which established six defining measures of a successful region, one of which seeks to minimize geographic concentrations of poverty by providing affordable housing choices in centers and corridors in order to equitably distribute the benefits and burdens of growth and change.
- Title 7 of the Urban Growth Management Functional Plan, codified to be part of the Metro code in 2007, entitled Housing Choice which establishes voluntary affordable housing production goals to be adopted by local governments, and encourages cities and counties to take advantage of Metro programs to help "achieve the goal of increased production and preservation of housing choices and affordable housing."
- Metro's Transit-Oriented Development Program, adopted by the Metro Council on January 15, 2009 via Ordinance No. 08-1204A ("For the Purpose of Determining that Implementing Transit-Oriented Development is a Matter of Metropolitan Concern"), which provides strategic investment to help more people live, work and shop in neighborhoods served by transit, and which has been also used as a tool to provide funding for affordable housing in neighborhoods served by transit.

#### ANALYSIS/INFORMATION

- 1. **Known Opposition:** None known, although there is some known opposition to the referred affordable housing bond measure.
- 2. Legal Antecedents: Sections 4 and 7 of the Metro Charter provide that Metro has jurisdiction over "matters of metropolitan concern," including those matters the Council determines to be of metropolitan concern by ordinance. Such an ordinance shall contain a finding that a function is of metropolitan concern and the reasons for which it is appropriate to be undertaken by Metro. As outlined above, the Metro Council has approved legislation supporting affordable housing in accepting the Regional Housing Choices Implementation Strategy report in March 2006, including Fundamental 7 and chapter 1.3 in the Metro Council's Regional Framework Plan, amending the Regional Framework Plan by adopting Title 7 on Housing Choice by ordinance in 2007, by adopting six defining measures of a successful region in 2008 and including a measure that focuses on affordable housing, and by approving the Regional Housing Choice Revolving Fund in the FY 2008-09 budget, by the 2010 Affordable Housing ordinance, and by the June 7<sup>th</sup>, 2018 referral to the voters of a measure that would authorize financing for affordable housing in the Metro region by the proposed issuance of \$652.8 million in general obligation bonds to provide affordable housing for low-income families, seniors, veterans and people with disabilities in the Metro region.
- 3. Anticipated Effects: Upon passage of the referred affordable housing bond measure, Metro will undertake jurisdiction and assume a function over affordable housing, by which Metro and local governments and/or local housing authorities will finance, acquire, develop, re-develop, preserve, own, operate and/or manage affordable housing and land for affordable housing in the Metro region.
- 4. **Budget Impacts:** Existing affordable housing activities shall continue to be funded as they are currently provided for in the Metro budget; new activities associated with the referred affordable housing bond measure shall be paid for with proceeds of the bond measure if it is passed by the voters, with an administrative cap of 5%, and any excess administrative expenditures shall be paid by the general fund or other identified funds.

#### **RECOMMENDED ACTION**

The Office of the Metro Attorney and staff recommend the adoption of Ordinance No. 18-XXXX.

Agenda Item No. 6.1

Ordinance No. 18-1422, For the Purpose of Annexing to the Metro District Boundary Approximately 45.68 Acres Located Along SW Brookman Road in Sherwood

Second Read Ordinance

Metro Council Meeting Thursday, June 21, 2018 Metro Regional Center, Council Chamber

#### BEFORE THE METRO COUNCIL

)

)

)

)

FOR THE PURPOSE OF ANNEXING TO THE METRO DISTRICT BOUNDARY APPROXIMATELY 45.68 ACRES LOCATED ALONG SW BROOKMAN ROAD IN SHERWOOD

ORDINANCE NO. 18-1422

Introduced by Chief Operating Officer Martha J. Bennett with the Concurrence of ) Council President Tom Hughes

WHEREAS, Brookman Development LLC has submitted a complete application for annexation of 45.68 acres located along SW Brookman Road in Sherwood ("the territory") to the Metro District; and

WHEREAS, the Metro Council added the Brookman Road area to the UGB, including the territory, by Ordinance No. 02-969B on December 5, 2002; and

WHEREAS, Title 11 (Planning for New Urban Areas) of the Urban Growth Management Functional Plan requires annexation to the district prior to application of land use regulations intended to allow urbanization of the territory; and

WHEREAS. Metro has received consent to the annexation from the owners of the land in the territory; and

WHEREAS, the proposed annexation complies with Metro Code 3.09.070; and

WHEREAS, the Council held a public hearing on the proposed amendment on June 14, 2018; now, therefore,

THE METRO COUNCIL ORDAINS AS FOLLOWS:

- 1. The Metro District Boundary Map is hereby amended, as indicated in Exhibit A, attached and incorporated into this ordinance.
- 2. The proposed annexation meets the criteria in section 3.09.070 of the Metro Code, as demonstrated in the Staff Report dated May 23, 2018, attached and incorporated into this ordinance.

ADOPTED by the Metro Council this \_\_\_\_\_ day of June 2018.

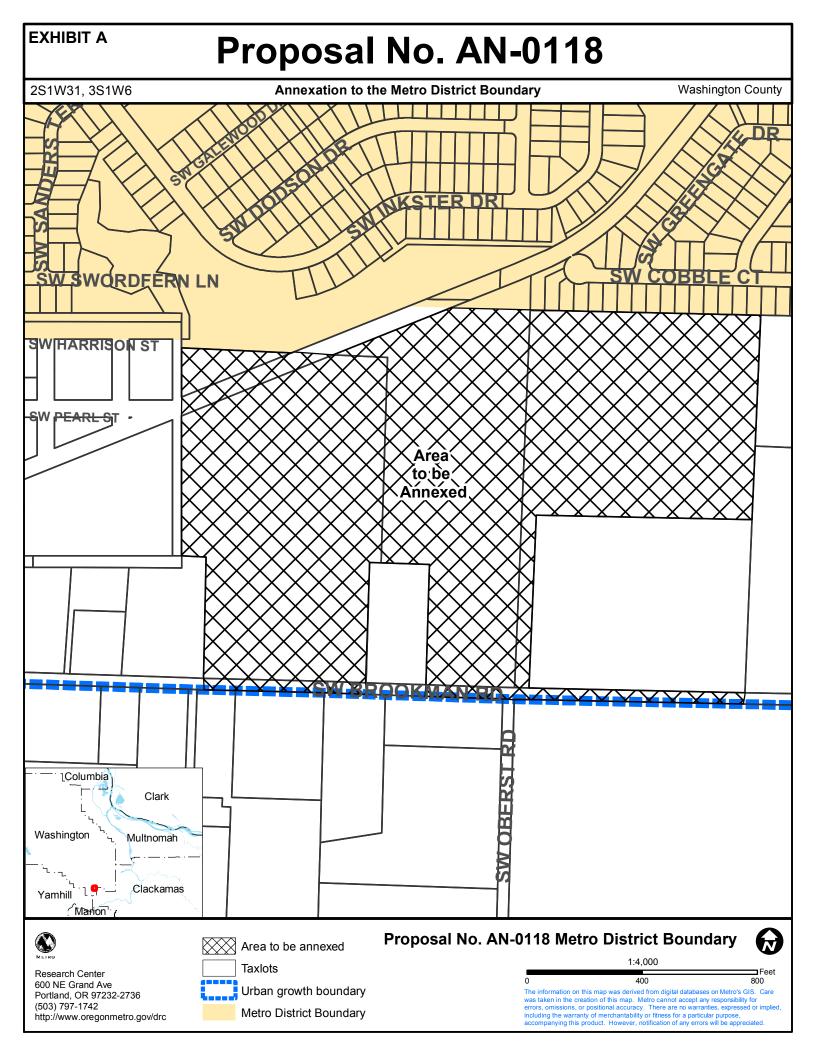
Tom Hughes, Council President

Attest:

Approved as to form:

Miranda Mishan, Recording Secretary

Alison R. Kean, Metro Attorney



#### **STAFF REPORT**

# IN CONSIDERATION OF ORDINANCE NO. 18-1422, FOR THE PURPOSE OF ANNEXING TO THE METRO DISTRICT BOUNDARY APPROXIMATELY 45.68 ACRES LOCATED ALONG SW BROOKMAN ROAD IN SHERWOOD

Date: May 23, 2018

Prepared by: Tim O'Brien Principal Regional Planner

#### BACKGROUND

CASE: AN-0118, Annexation to Metro District Boundary

PETITIONER: Brookman Development, LLC PO Box 61426 Vancouver, WA 98666

PROPOSAL: The petitioner requests annexation of land in Sherwood to the Metro District Boundary.

- LOCATION: The land in Sherwood is approximately 45.68 acres in size, is located along SW Brookman Road and can be seen in Attachment 1.
- ZONING: The land in Sherwood is zoned for residential use (MDRL & MDRH)

The land was added to the UGB in 2002 and is part of the Brookman Addition Plan Area that was adopted by Sherwood. The land must be annexed into the Metro District for urbanization to occur.

#### **APPLICABLE REVIEW CRITERIA**

The criteria for an expedited annexation to the Metro District Boundary are contained in Metro Code Section 3.09.070.

#### 3.09.070 Changes to Metro's Boundary

(E) The following criteria shall apply in lieu of the criteria set forth in subsection (d) of section 3.09.050. The Metro Council's final decision on a boundary change shall include findings and conclusions to demonstrate that:

1. The affected territory lies within the UGB;

Staff Response:

The land in Sherwood was brought into the UGB in 2002 through the Metro Council's adoption of Ordinance No. 02-969B.

2. The territory is subject to measures that prevent urbanization until the territory is annexed to a city or to service districts that will provide necessary urban services; and

#### Staff Response:

The conditions of approval for Ordinance No. 02-969B include a requirement that Washington County apply interim protection measures for areas added to the UGB as outlined in Urban Growth Management Functional Plan Title 11: Planning for New Urban Areas. Title 11 requires that new urban areas be annexed into the Metro District Boundary prior to urbanization of the area. Washington County applied

the Future Development 20 (FD-20) zone to the expansion area. The City of Sherwood adopted the Brookman Addition Concept Plan Area in 2009. The subject property was annexed to the City of Sherwood in April 2017. These measures ensured that urbanization would occur only after annexation to the necessary service districts is completed.

3. The proposed change is consistent with any applicable cooperative or urban service agreements adopted pursuant to ORS Chapter 195 and any concept plan.

Staff Response:

The subject property is part of the Brookman Addition Concept Plan Area adopted by the City of Sherwood in 2009. The proposed annexation is required by Sherwood as part of a land use application. The annexation is consistent with the Sherwood's Urban Planning Area Agreement with Washington County specifying Sherwood as the urban service provider. The inclusion of the property within the Metro District is consistent with all applicable plans.

#### ANALYSIS/INFORMATION

Known Opposition: There is no known opposition to this application.

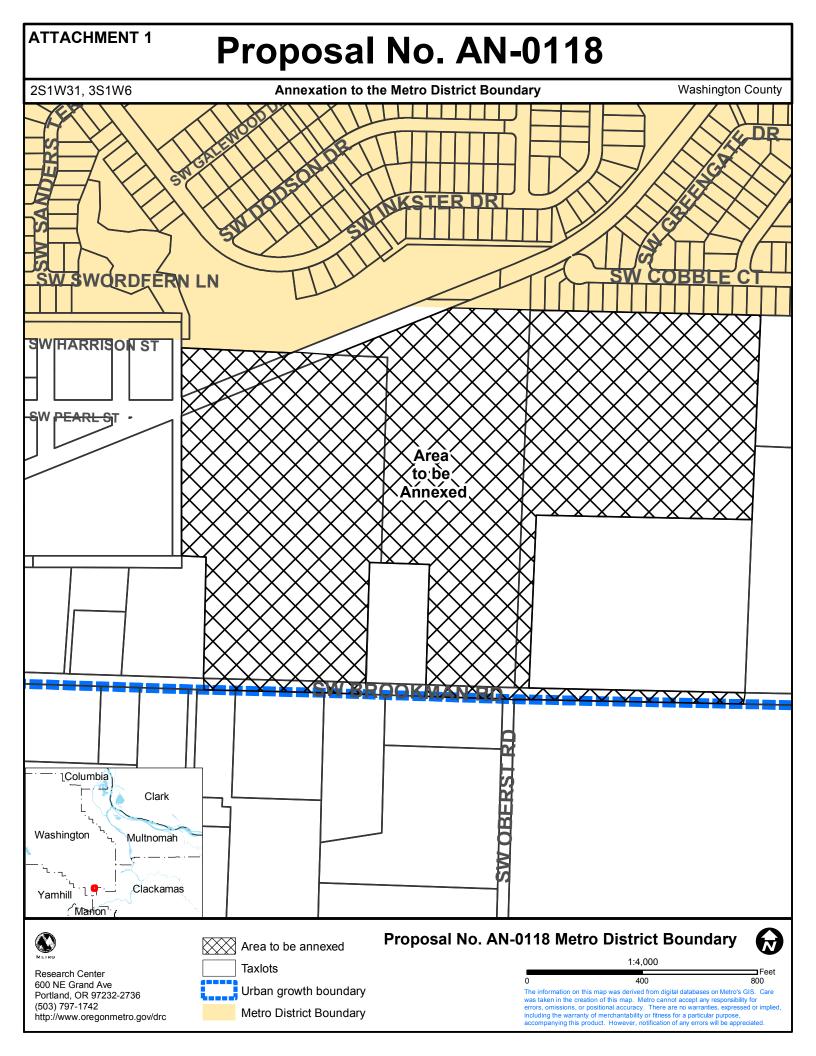
Legal Antecedents: Metro Code 3.09.070 allows for annexation to the Metro District boundary.

**Anticipated Effects:** This amendment will add approximately 45.68 acres in Sherwood to the Metro District. The land is currently within the UGB and approval of this request will allow for the urbanization of the land to occur consistent with the Brookman Addition Concept Plan Area.

**Budget Impacts:** The applicant was required to file an application fee to cover all costs of processing this annexation request, thus there is no budget impact.

#### **RECOMMENDED ACTION**

Staff recommends adoption of Ordinance No. 18-1422.



Materials following this page were distributed at the meeting.

## **Economic Transportation Alliance**

#### **Back of The Envelope Cost**

#### Port to Port Bridge Locations

1. Columbia City OR and Caples Rd. Woodland WA

5. Camas Washougal WA and Troutdale OR

Environmental Impact Statement 

Engineering 

Bridge Construction 

Approach Ramps

A. Mid - level barge channel with bascule style bridge Or

B. High – span bridge with marine clearance

High capacity, at least 3-lanes in each direction, pedestrian capacity

Projects 1 -5	OR	WA	Federal 75%	Totals
Columbia City OR and Caples Rd. Woodland WA	\$50-Million	\$50-Million	\$300-Million	\$400-Million
Camas Washougal WA and Troutdale OR	\$50-Million	\$50-Million	\$300-Million	\$400-Million
Subtotals	\$100-Million	\$100-Million	\$600-Million	\$800-Million

#### I-305 Freeway By-Pass

Environmental Impact Statement 
 Engineering 
 Construction 
 Approach Ramps

Connecting to I-5 freeway in the northern Vancouver, southern Portland, and western HWY-30 Linnton

Connecting ports and industrial areas on one continuous corridor with connections to the I-5 freeway.

Two high-span bridges (Columbia and Willamette Rivers) \* Viaduct \* Tunnel \* Freeway\* Vehicle and Pedestrian friendly

Project 2	OR	WA	Federal 75%	Totals ·
1-305 Third Bridge freeway By-pass	\$725-Million		\$1,875-Billion	\$2.5 Billion
I-305 Third Bridge freeway By-pass		\$375-Million	\$1,125-Billion	\$1.5 Billion
Subtotal	\$725 Million	\$375-Million	\$3-Billion	\$4 -Billion

#### Upgrades to I-5 Freeway Inside Right Of Way

3. Realign I-84 and I-5 entrance and interchange and realign Morrison Bridge exit inside Right Of Way

4. Upgrades to I-5 freeway northern end: Ramps refinements, full interchange Lombard, pedestrian upgrades to historic Columbia River Crossing Bridges inside Right Of Way

Projects 3-4	OR	WA	Federal 75%	Totals
3. Realignments	\$37-Milion		\$113-Million	\$150-Million
4. Upgrades and additions inside ROW	\$50-Million	\$12.5-Million	\$187.5-Million	\$250-Million
Subtotals *	\$87-Million	\$12.5-Million	\$300.5-Million	\$400-Million

#### **Funding Amount Divisions**

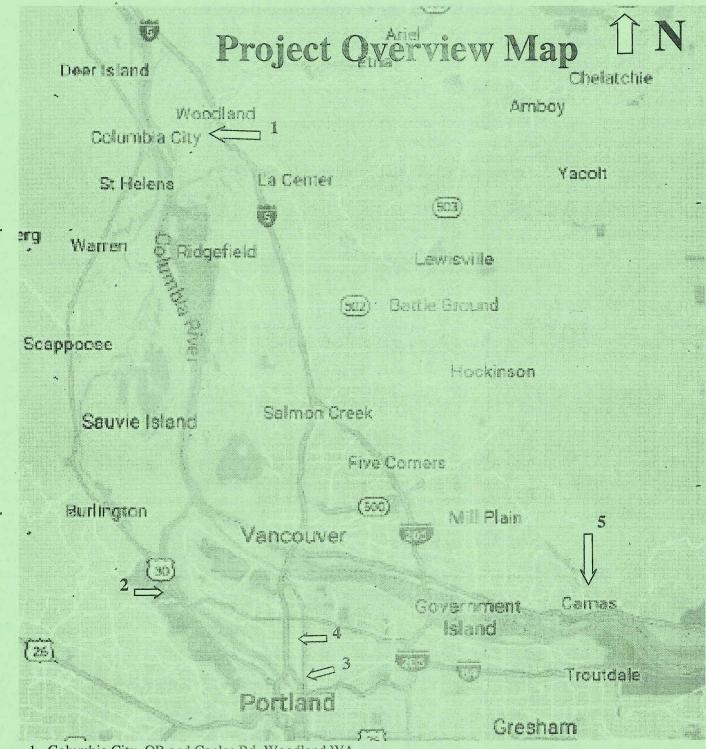
Three bridges across Columbia River, one over Willamette River, I-305 By-pass, Viaduct, Tunnel, Freeway, Vehicles and Pedestrian friendly, connecting our ports and industrial areas to major transportation infrastructure. While removing Hazards Material Truck Routes and overflow traffic from several neighborhood streets in Oregon and Washington

Projects	OR	WA	Federal	Totals -
1. and 5.	\$100-Million	\$100 – Million	\$ 600 – Million	\$ .800-Million
2.	\$725-Million	\$375 – Million	\$3 - Billion	\$4.1 -Billion
3. and 4.	\$ 87-Million	\$ 12.5-Million	\$ 158.5 Million	\$ .250-Million
Total	\$912- Million	\$687.5-Million	\$3,758.5 Billion	\$5,050- Billion

#### Local Funding Bonds, Lottery, And A Limited Time Gas Tax.

Project specific grants and land value can be used as local matching funds. In Oregon 1 cent on a gallon of fuel is 36-million annually. A fuel tax of 10 cents a gallon for 10 years pay for the above infrastructure without tolls. Bonds starting as low as \$5 to invite community support. Project specific lottery and scratch-off tickets so citizens can choose what they would like to support when playing a game.

Congestion Relief + Jobs ~ Jobs ~ Jobs + Added Safety + More Time + Donate today: <u>Go fund Me I-5 Congestion Relief Portland/Vancouver</u>



- 1. Columbia City OR and Caples Rd. Woodland WA
- 2. I-305 By-pass freeway connects to I-5 freeway in Washington and Oregon
- 3. Realigns I-84 and I-5 interchanges and adds additional access inside Right Of Way
- 4. Upgrades to I-5 freeway inside Right Of Way
- 5. Camas Washougal WA and Troutdale OR

# Third Bridge Now

30

Columbio Blod

Viaduct Bridge Level Road Tunnel Interchange

30



101101

N Columbia Elvá

i IIIII

5

5

## "The Walking Communities of 2040" (revised)

The original essay with this title was penned in 1997 to grace the back cover of a transit proposal submitted to Portland City Council where it received a formal review and awarded merit. Twenty years later with significant progress achieved in light rail nationally, mass transit still fails to address ever growing traffic woes nor soothe environmental nightmares predicted with global warming. As today's divestment in fossil fuel movement builds momentum, I remain certain that mass transit must receive redirected investment dollars just as I am certain that self-driving car technology is a fraud, a ruse meant to distract public attention from actual solutions that include truly modern mass transit as a fundamental travel mode with the most potential to direct development beyond car dependency.

The transit proposal is based on a design concept I dubbed LOTi (Loop Oriented Transit Intermodal) and sometimes refer to it as sort of missing link. Its closest model is Denver's 16<sup>th</sup> Street Shuttle. The design application writ broadly is meant to reduce the cost and impact of light rail and transit centers; streamline both light rail and peripheral bus lines by avoiding circuitous routing; provide convenient transfers rail to bus and between bus lines with the least number of any suitable transit vehicle; and to offer much more potential for transit-oriented infill mixed-use development. Should we demand GM & Ford produce a new model 20 & 30-passenger low-floor, low-emission paratransit van, BEV & PHEV, FWD to replace huge fleets of 4mpg diesel-spewing roaring 40' standard bus, reduce emissions about 90%, seniors and disabled riding more comfortably and all transit patrons benefit.

The basic flaws of self-driving cars are simple enough: The technological hurdles are plainly insurmountable, therefore they will never be completely safe. They won't decrease traffic congestion, fuel/energy consumption nor emissions sufficient to prevent worst harm from climate change. They are most unlikely to reduce travel-related cost of living. They won't take full advantage of the benefits EVs offer and the technology is supported for all the wrong reasons; to bust transit operator and teamster unions; to give freeway planners an excuse to predict worsening traffic can be managed with reckless tailgating; to maintain most profitable but least resilient regional utility grids which separate EV household systems are proven very complementary. The most telling aspect of self-driving car folly is eliminating ownership whereupon all cars are kept in central garage locations and dispatched on demand. Never mind that in a grid failure, every household with an EV in the garage gains a backup power supply. Never mind any emergency where a car is needed immediately, not one that may arrive too late. Self-driving car tech completely denies those safety features and pretend "mass tailgating" won't produce horrific multi-car pileups. Self-driving tech in many ways puts safety dead last.

A household EV offers the means to more closely monitor and reduce energy consumption overall, both for driving and household use. Rooftop PV solar arrays are thee perfect match to EV battery packs. Perhaps most important, a household EV is an incentive to drive less, whereby more trips become possible without having to drive, whereby local economies grow and alternate modes of travel - mass transit, walking and bicycling - all more energy efficient than EVs alone - may serve more travel needs in this vision of walking communities in 2040. It's last line, "Look, there's a gas station. You don't see too many them no more."

Art Lewellan Forgive this essay submission. Should GM & Ford be dragged to court to produce the best paratransit van? Don't seniors and disabled deserve low-emission low-floor entrance ramps and more comfortably stable ride as do all transit patrons?

