Council retreat agenda



Tuesday, November 14, 20172:0		2:00 PM	VIP Suite B, Oregon Convention Center
2:00	Introduction, Background, and Go Presenter(s): Martha Ben		
2:10	Review Major Budget Decisions fo a. Revenue and Expenditu Presenter(s): Tim Co	ire Trends FY18-19	
	b. Revenue Issues in Gene Presenter(s): Marth		
2:40	Major Operational Issues for Upc a. Solid Waste Presenter(s): Paul Sl		
	b. Oregon Zoo Presenter(s): Don M	loore, Oregon Zoo	
3:10	Update and Confirm Council Initia	atives and Timeline	
3:30	Break		
3:45	Council Discussion		
4:20	Next Steps and Debrief		
4:30	Adjourn		

Metro respects civil rights

Metro fully complies with Title VI of the Civil Rights Act of 1964 and related statutes that ban discrimination. If any person believes they have been discriminated against regarding the receipt of benefits or services because of race, color, national origin, sex, age or disability, they have the right to file a complaint with Metro. For information on Metro's civil rights program, or to obtain a discrimination complaint form, visit <u>www.oregonmetro.gov/civilrights</u> or call 503-797-1536.Metro provides services or accommodations upon request to persons with disabilities and people who need an interpreter at public meetings. If you need a sign language interpreter, communication aid or language assistance, call 503-797-1700 or TDD/TTY 503-797-1804 (8 a.m. to 5 p.m. weekdays) 5 business days before the meeting. All Metro meetings are wheelchair accessible. For up-to-date public transportation information, visit TriMet's website at <u>www.trimet.org</u>.

Thông báo về sự Metro không kỳ thị của

Metro tôn trọng dân quyền. Muốn biết thêm thông tin về chương trình dân quyền của Metro, hoặc muốn lấy đơn khiếu nại về sự kỳ thị, xin xem trong www.oregonmetro.gov/civilrights. Nếu quý vị cần thông dịch viên ra dấu bằng tay, trợ giúp về tiếp xúc hay ngôn ngữ, xin gọi số 503-797-1700 (từ 8 giờ sáng đến 5 giờ chiều vào những ngày thường) trước buổi họp 5 ngày làm việc.

Повідомлення Metro про заборону дискримінації

Metro з повагою ставиться до громадянських прав. Для отримання інформації про програму Metro із захисту громадянських прав або форми скарги про дискримінацію відвідайте сайт www.oregonmetro.gov/civilrights. або Якщо вам потрібен перекладач на зборах, для задоволення вашого запиту зателефонуйте за номером 503-797-1700 з 8.00 до 17.00 у робочі дні за п'ять робочих днів до зборів.

Metro 的不歧視公告

尊重民權。欲瞭解Metro民權計畫的詳情,或獲取歧視投訴表,請瀏覽網站 www.oregonmetro.gov/civilrights。如果您需要□譯方可參加公共會議,請在會 議召開前5個營業日撥打503-797-

1700(工作日上午8點至下午5點),以便我們滿足您的要求。

Ogeysiiska takooris la'aanta ee Metro

Metro waxay ixtiraamtaa xuquuqda madaniga. Si aad u heshid macluumaad ku saabsan barnaamijka xuquuqda madaniga ee Metro, ama aad u heshid warqadda ka cabashada takoorista, booqo www.oregonmetro.gov/civilrights. Haddii aad u baahan tahay turjubaan si aad uga qaybqaadatid kullan dadweyne, wac 503-797-1700 (8 gallinka hore illaa 5 gallinka dambe maalmaha shaqada) shan maalmo shaqo ka hor kullanka si loo tixgaliyo codsashadaada.

Metro의 차별 금지 관련 통지서

Metro의 시민권 프로그램에 대한 정보 또는 차별 항의서 양식을 얻으려면, 또는 차별에 대한 불만을 신고 할 수www.oregonmetro.gov/civilrights. 당신의 언어 지원이 필요한 경우, 회의에 앞서 5 영업일 (오후 5시 주중에 오전 8시) 503-797-1700를 호출합니다.

Metroの差別禁止通知

Metroでは公民権を尊重しています。Metroの公民権プログラムに関する情報 について、または差別苦情フォームを入手するには、www.oregonmetro.gov/ civilrights。までお電話ください公開会議で言語通訳を必要とされる方は、 Metroがご要請に対応できるよう、公開会議の5営業日前までに503-797-1700(平日午前8時~午後5時)までお電話ください。

សេចក្តីជូនដំណឹងអំពីការមិនរើសអើងរបស់ Metro

ការកោរពសិទ្ធិពលរដ្ឋរបស់។ សំរាប់ព័ក៌មានអំពីកម្មវិធីសិទ្ធិពលរដ្ឋរបស់ Metro ឬដើម្បីទទួលពាក្យបណ្តឹងរើសអើងសូមចូលទស្សនាគេហទំព័រ www.oregonmetro.gov/civilrights។ បើលោកអ្នកគ្រូវការអ្នកបកប្រែកាសនៅពេលអង្គ ប្រជុំសាធារណៈ សូមទូរស័ព្ទមកលេខ 503-797-1700 (ម៉ោង 8 ព្រឹកដល់ម៉ោង 5 លួច ថ្ងៃធ្វើការ) ប្រពំពីរថ្ងៃ ថ្ងៃធ្វើការ) ប្រពំពីរថ្ងៃ

إشعار بعدم التمييز من Metro

تحترم Metro الحقوق المدنية. للمزيد من المعلومات حول برنامج Metro للحقوق المدنية أو لإيداع شكرى ضد التمييز، يُرجى زيارة الموقع الإلكتروني <u>www.oregonmetro.gov/civilrights.</u> إن كنت بحاجة إلى مساعدة في اللغة، يجب عليك الاتصال مقدماً برقم الهاتف 700-797-503 (من الساعة 8 صباحاً حتى الساعة 5 مساءاً، أيام الاثنين إلى الجمعة) قبل خمسة (5) أيام عمل من موعد الاجتماع.

Paunawa ng Metro sa kawalan ng diskriminasyon

Iginagalang ng Metro ang mga karapatang sibil. Para sa impormasyon tungkol sa programa ng Metro sa mga karapatang sibil, o upang makakuha ng porma ng reklamo sa diskriminasyon, bisitahin ang www.oregonmetro.gov/civilrights. Kung kailangan ninyo ng interpreter ng wika sa isang pampublikong pulong, tumawag sa 503-797-1700 (8 a.m. hanggang 5 p.m. Lunes hanggang Biyernes) lima araw ng trabaho bago ang pulong upang mapagbigyan ang inyong kahilingan.

Notificación de no discriminación de Metro

Metro respeta los derechos civiles. Para obtener información sobre el programa de derechos civiles de Metro o para obtener un formulario de reclamo por discriminación, ingrese a <u>www.oregonmetro.gov/civilrights</u>. Si necesita asistencia con el idioma, llame al 503-797-1700 (de 8:00 a. m. a 5:00 p. m. los días de semana) 5 días laborales antes de la asamblea.

Уведомление о недопущении дискриминации от Metro

Metro уважает гражданские права. Узнать о программе Metro по соблюдению гражданских прав и получить форму жалобы о дискриминации можно на вебсайте www.oregonmetro.gov/civilrights. Если вам нужен переводчик на общественном собрании, оставьте свой запрос, позвонив по номеру 503-797-1700 в рабочие дни с 8:00 до 17:00 и за пять рабочих дней до даты собрания.

Avizul Metro privind nediscriminarea

Metro respectă drepturile civile. Pentru informații cu privire la programul Metro pentru drepturi civile sau pentru a obține un formular de reclamație împotriva discriminării, vizitați www.oregonmetro.gov/civilrights. Dacă aveți nevoie de un interpret de limbă la o ședință publică, sunați la 503-797-1700 (între orele 8 și 5, în timpul zilelor lucrătoare) cu cinci zile lucrătoare înainte de ședință, pentru a putea să vă răspunde în mod favorabil la cerere.

Metro txoj kev ntxub ntxaug daim ntawv ceeb toom

Metro tributes cai. Rau cov lus qhia txog Metro txoj cai kev pab, los yog kom sau ib daim ntawv tsis txaus siab, mus saib <u>www.oregonmetro.gov/civilrights</u>. Yog hais tias koj xav tau lus kev pab, hu rau 503-797-1700 (8 teev sawv ntxov txog 5 teev tsaus ntuj weekdays) 5 hnub ua hauj lwm ua ntej ntawm lub rooj sib tham.

February 2017

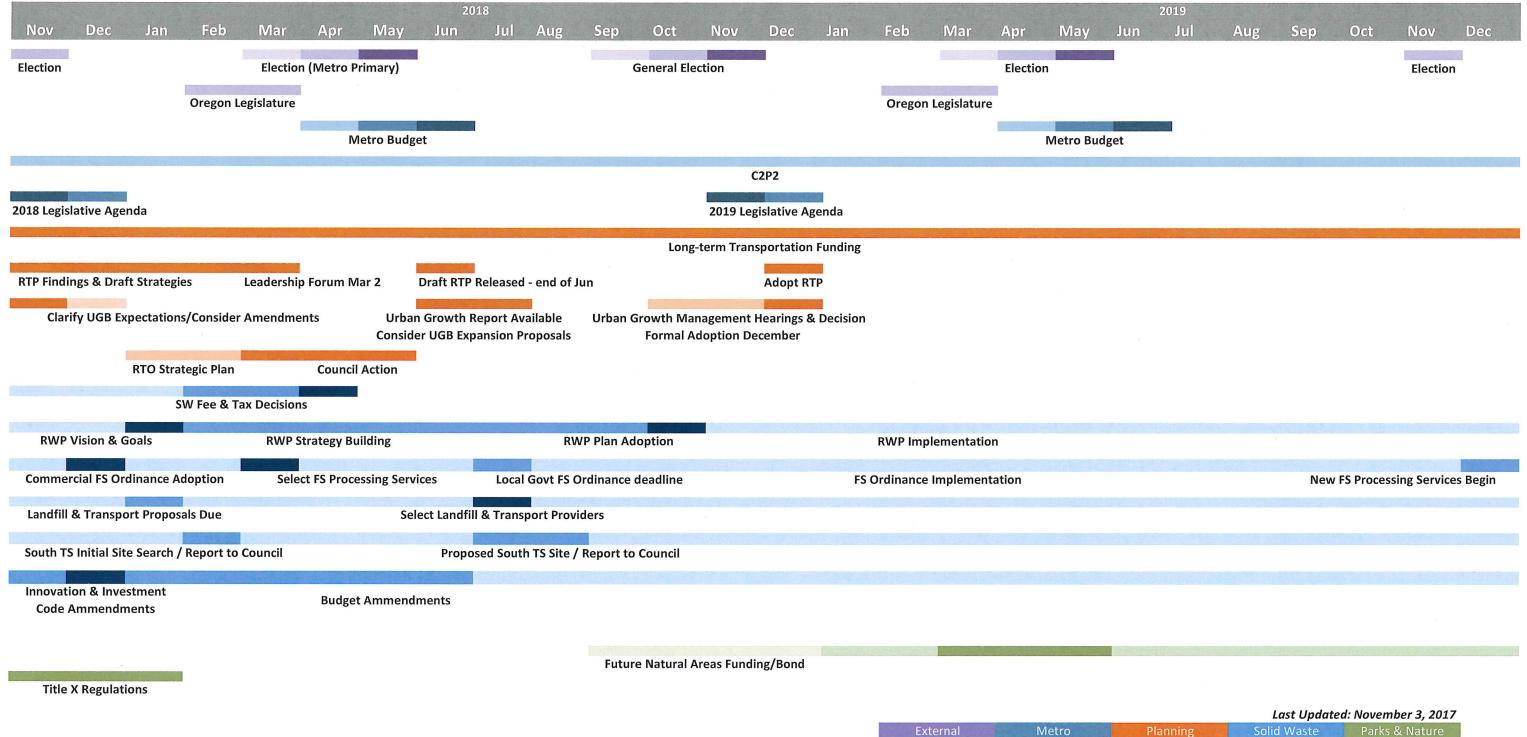
Materials following this page were distributed at the meeting.

DRAFT COUNCIL INITIATIVES

For Council discussion at the Metro Council November 2017 retreats.

	0-18 Months January 2018	18+ Months July 2019
Council Ownership	 <u>Transportation</u> 2018 Regional Transportation Plan Long-Term Funding Coalition <u>Land Use</u> Equitable Housing Strategy & Coalition 2018 Urban Growth Management Decision <u>Parks and Nature</u> Next Generation Natural Areas Bond Long-term funding discussion <u>Solid Waste</u> Roadmap decisions supporting the post- 2019 operating environment 	 <u>Transportation</u> Long-Term Funding Coalition <u>Land Use</u> Equitable Housing Strategy & Coalition <u>Parks and Nature</u> Next Generation Natural Areas Bond Long-term funding discussion <u>Solid Waste</u> Post-2019 operating environment Regional Solid Waste Plan
Council Attention	 Construction Career Pathways Project Diversity Equity and Inclusion 2018 Legislative agenda Willamette Falls Riverwalk & Legacy Project Oregon Zoo Business Plan VDF IGA Regional disaster preparedness 	 Construction Career Pathways Project Diversity, Equity, and Inclusion Willamette Falls Riverwalk & Legacy Project Oregon Zoo Business Plan 2019 Legislative Agenda Regional disaster preparedness Prep for 2021 mid-cycle urban growth management decision
Council Awareness	 Financial 'headwinds' Expo Center business plan Least Cost Planning tool for 2021 Economic Value Atlas Columbia River Levee System Title X Parks & Nature Regulations Parks and Nature discussions with City of Portland P'5 Contract discussions & negotiations with City of Portland Zoo Bond Project completion & Master Plan update Congestion Pricing Performance Measurement Metro Regional Center Capital Maintenance Hyatt Hotel Construction & OCC Remodel 	 Financial 'headwinds' Expo Center business plan Least Cost Planning tool for 2021 Economic Value Atlas Columbia River Levee System Zoo Master Plan update Transportation Technology Strategy Performance Management

DRAFT ESTIMATED TIMELINE OF COUNCIL INITIATIVES: For Council discussion at the Metro Council November 2017 retreats.



Fairbank, Maslin, Maullin, Metz & Associates FM3

Public Opinion Research & Strategy

TO:	Becca Uherbelau and Craig Beebe Metro
FROM:	Dave Metz and Miranda Everitt Fairbank, Maslin, Maullin, Metz & Associates
RE:	Key Findings from a Survey of Metro Voters
DATE:	November 7, 2017

Fairbank, Maslin, Maullin, Metz & Associates (FM3) recently completed 800 live telephone interviews with Metro voters to assess their views on the future of the region,¹ with a focus on housing, transportation and natural areas.

The survey found that Metro voters are increasingly concerned about the impacts of growth and development in the region, with a majority now characterizing the pace of growth as "too fast." Their top concerns center around impacts on housing, homelessness, traffic, and transportation, and they are now more likely to say that the impacts of growth have been negative than positive for their community. In addition, there is a clear desire for local government to tackle these issues – especially housing cost and availability. While natural areas and parks are important to voters, they are not urgent concerns at this time.

Key findings include:

• Metro voters are increasingly concerned with the rate of growth in the region. Fully half (51%) of Metro voters now say that the pace of growth is "too fast" – up 21 points since the question was asked in 2015. At the same time, the share who believe growth is "much too fast" has more than doubled, from 13 percent in 2015 to 31 percent now. Just six percent say that growth is "too slow" (Figure 1 on the next page). This finding is in line with many other West Coast cities.

 12100 Wilshire Blvd
 Suite 350

 Los Angeles, CA
 90025

 Phone:
 (310)
 828-1183

 Fax:
 (310)
 453-6562

 1999 Harrison Street
 Suite 2020

 Oakland, CA
 94612

 Phone:
 (510) 451-9521

 Fax:
 (510) 451-0384

¹ Methodology: From Oct. 24-30, 2017, FM3 completed 800 live telephone interviews (on both landlines and cell phones) with Metro voters likely to participate in the November 2018 election. The margin of sampling error for the full sample is +/-3.5% at the 95% confidence level; margins of error for population subgroups within the sample will be higher. Due to rounding, not all totals will sum to 100%.

Metro Survey Findings - November 2017 - Page 2

Too

Slow

6%

3%

3%

3%

2015 2017 Too Much too fast Too 13% 31% Fast Fast Somewhat too fast 21% 17% 30% 51% About right 60% 40%

Too

Slow

8%

6%

Somewhat too slow

Much too slow 2%

DK/NA 2%

Figure 1: Pace of Growth and Development

Do you think the rate of growth and development in your community is too fast, about right, or too slow?

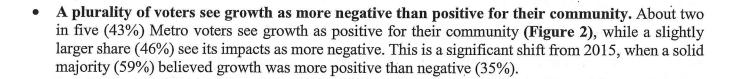
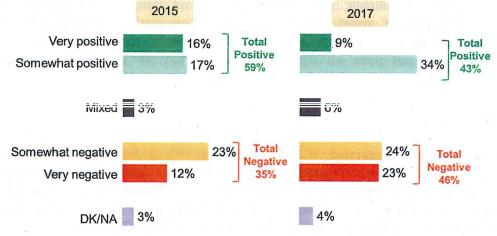
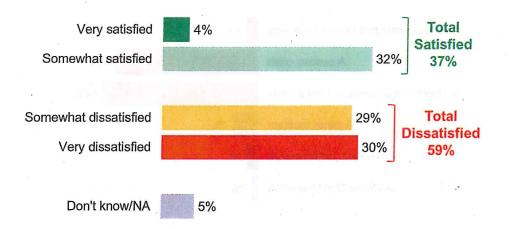


Figure 2: Impact of Growth and Development The Portland area is growing steadily and will likely keep growing. Do you think this has been more positive or more negative for your community?



• Voters clearly see local government as having a leading role in addressing the challenges of growth. Nearly sixty percent (59%) say they are dissatisfied with how local governments in the region are managing the impacts of growth, while just over one-third (37%) are satisfied (Figure 3). Notably, seven times as many Metro voters are "very dissatisfied" as are "very satisfied."

Figure 3: Satisfaction with Local Government Response to Growth *Overall, would you say that you are satisfied or dissatisfied with how local governments in the region are managing the impacts of growth?*



• Housing cost and availability is the dominant concern facing the Metro region. Given a short, three-item list of some major Metro responsibilities impacted by growth, more than two in five (43%) said *ensuring enough housing that is affordable for all residents of the region* was their top priority (Figure 4). This was followed closely by reducing traffic congestion (37%), with protecting natural areas ranking third (16%).

Figure 4: Top Priority for Metro

I am going to boil some of these issues down to three different potential priorities for the Portland region to address. Please tell me which one you think should be the <u>highest</u> priority.

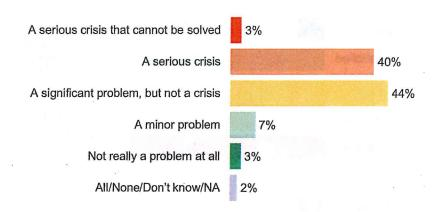
Priority	% Top Priority
Ensuring enough housing that is affordable for all residents of the region	43%
Reducing traffic congestion, fixing roads, and improving public transportation	37%
Protecting natural areas, water quality and wildlife habitat, and improving our neighborhood parks	16%

Asked to characterize the issue of cost and availability of housing in the region, 87 percent of Metro voters called it at least *a significant problem* – and 44 percent called it *a serious crisis* (Figure 5 on the next page).

Metro Survey Findings - November 2017 - Page 4

Figure 5: Characterizing Metro Housing Costs and Availability

Which of the following would you say best describes the cost and availability of housing in the Portland region?



• Metro voters want local government to address housing issues. As shown in Figure 6 below, fully 90 percent of voters believe their local government has at least "some responsibility" for addressing the cost and availability of housing in the region. Two-thirds (67%) call it a "major responsibility" – much higher than any other actor, including landlords. Nearly as many (88%) say elected officials bear at least "some responsibility" for response, with a majority (55%) calling for a "major" role.

Figure 6: Responsibility for Addressing Housing Cost and Availability

A number of different people and organizations may have some part to play in addressing the cost and availability of housing in the region. Please tell me whether you believe each of the following should have a major responsibility for addressing these issues, some responsibility, a little responsibility, or no responsibility.

					,	Major/
	Major Resp.	Some Resp.	A Little Resp.	No Resp.	BK/NA	Some
Local government		67%		23%	6%	90%
Elected officials		55%		33%	<mark>6%</mark> 5%	88%
Real estate developers		54%		33%	7%5%	87%
State government		47%	31	8%	9% 6%	85%
Landlords	31%		50%		10% 7%	81%
Members of the public	26%		51%	1	5% 7%	76%
Banks and financial institutions	29%		45%	159	6 9%	74%
Large businesses	27%		43%	17%	12%	70%
Federal government	26%	3	6%	20%	17%	62%
Large corporations	19%	42%	6	15%	22%	61%
You personally	15%	47%		18%	18%	61%
Non-profit organizations	10%	46%		25%	18%	55%

Metro Survey Findings - November 2017 - Page 5

• While parks are a lower priority than traffic and housing, voters clearly value natural areas. As shown in Figure 7 below, the increase in intensity of concern about housing issues has not eroded support for green spaces. Metro voters have consistently put a high value on their parks, trails and natural areas, with steady shares of more than three-quarters (76%) saying *protecting natural areas and wildlife habitats* and nearly seven in ten (69%) saying *improving air and water quality* are "extremely" or "very important" goals for the Metro region.

Figure 7: Goals for the Portland Metro Area

I'm going to read you a list of goals that some people might have for the Portland metropolitan area. Please tell me how important that goal is to you personally as you think about the future of the region: is it extremely important, very important, somewhat important, or not important?

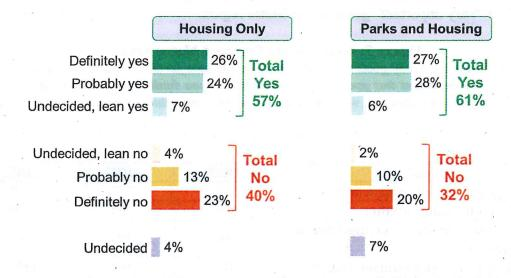
Goal	2015	2017	Diff.
Having high-quality, affordable housing	67%	77%	+10%
Improving public transportation	48%	55%	+7%
Improving roads, bridges, and highways to ease congestion	73%	79%	+6%
Doing our part to reduce climate change	60% .	66%	+6%
Supporting quality public schools	81%	83%	+2%
Improving air and water quality	68%	69%	+1%
Protecting natural areas and wildlife habitats	76%	76%	tarie 9 Acosty 14
Conserving nearby farm and forest lands	72%	72%	380 Just, 4-1 (3) (mp4)
Caring for and restoring our rivers	78%	76%	-2%
Improving bike lanes	28%	26%	-2%
Having more and better parks, and places to enjoy the outdoors	49%	45%	-4%
Creating more good jobs	84%	79%	-5%

(% Extremely/Very Important)

• Metro voters support a potential ballot measure funding housing – and slightly larger shares back a measure pairing housing and parks. As demonstrated in Figure 8 on the next page, clear majorities of Metro voters support a potential measure that would increase taxes to fund housing improvements and/or natural areas. Though the intensity of support is similar for both, with about one-quarter saying they would "definitely" vote yes on each version of the measure, the share of "yes" voters is slightly higher (61%) for the version of the measure which includes funding for natural areas, water quality and neighborhood parks than for the one which would fund housing alone (57%).

Figure 8: Potential Support for a Housing/Parks Measure

Suppose there were a measure on the ballot that would increase taxes to help ensure enough housing that is affordable for all residents of the region (Half Sample: and protecting natural areas, water quality and wildlife habitat, and improving our neighborhood parks). If there were an election today, do you think you would vote "yes" in favor of this measure or "no" to oppose it?

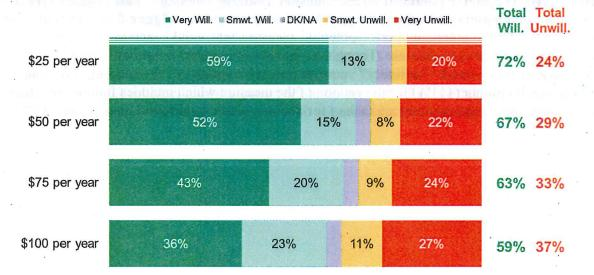


ċ

• Strong majorities are willing to pay up \$100 per year to make these investments. As shown in Figure 9, nearly three in five Metro voters say they are willing to pay \$100 per year for this type of measure, with more than one-third (36%) saying they are "very willing" to make an investment of that size. Nearly three-quarters (72%) are willing to pay \$25 per year for housing/parks improvements, with 59 percent "very willing." There was no difference in willingness to pay between those considering a housing-only measure and one that would fund both housing and natural areas.

Figure 9: Willingness to Pay for Parks/Housing, Annually by Household

And regardless of how the money were raised, would your household be willing to pay ______ in additional taxes to fund (HALF SAMPLE: affordable housing) (HALF SAMPLE: affordable housing and parks improvements)?

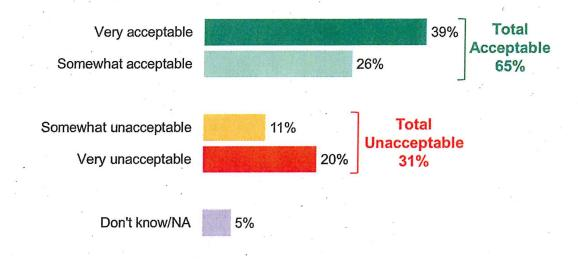


Metro Survey Findings – November 2017 – Page 7

• **Two-thirds say a tax on new development is an acceptable way to raise funds.** Voters were also asked about a potential tax on new development to fund affordable housing in the region, and 65 percent found it "acceptable." Nearly two in five (39 percent) said it would be "very acceptable" – greater than the share who at all found it "unacceptable" (31 percent).

Figure 10: Real Estate Development Tax

Some people have proposed to instead fund affordable housing for the Portland region with a tax on new residential, commercial, and industrial development. Would that way of raising funds sound acceptable or unacceptable?



In sum, Portland Metro voters are clearly feeling the impacts of growth and development in the region on their daily lives, particularly in the areas of transportation and housing costs and availability. They have a clear desire to see local government address these issues, and are willing to pay a substantial amount in additional taxes if it will help local government craft effective solutions.